A TREATISE OF ELECTRO-CHEMISTRY. EDITED by BERTRAM BLOUNT, F.I.C., ETC.

OZONE

A TREATISE OF ELECTRO-CHEMISTRY. Edited by Bertram Blount, F.I.C.

THE MANUFACTURE OF CHEMICALS BY ELECTROLYSIS. By ARTHUR, J. HALE, B.Sc., F.I.C.

OZONE. By E. K. RIDEAL, M.B.E., M.A., Ph.D.

Other volumes in preparation.

A TREATISE OF ELECTRO-CHEMISTRY.

EDITED by BERTRAM BLOUNT, F.I.C., ETC.

OZONE

BY

E. K. RIDEAL, M.B.E., M.A. (CANTAB.), Ph.D. PROFESSOR OF PHYSICAL CHEMISTRY, UNIVERSITY OF ILLINOIS

LONDON

CONSTABLE & COMPANY LTD.

ORANGE STREET, W.C.

1920

EDITOR'S PREFACE.

THE idea of a series of books on Electro-Chemistry emanated not from me, but from Messrs. Constable. Some years back I wrote for them a book called "Practical Electro-Chemistry," intended to cover a great part of the ground of knowledge then extant. Fortunately, knowledge has a habit of growing and of propagating its kind, and my book, in consequence of this, became a "back number".

The subject of Electro-Chemistry is so ramified and specialised that it was impossible for one man to make a survey of the whole field. This fact is the genesis of the present series in which those who have accurate and intimate knowledge of the various branches of electro-chemistry have undertaken the work for which they are particularly qualified. It will be readily understood that, as the series of books was started at an early period of the war, many contributors were engaged in work of national and primary importance, and were unable, however willing, to apply themselves at the moment to exacting literary work. But this difficulty was gradually overcome, as some prospect of a period to the struggle came within view, with the result which the reader will judge with consideration for the onerous conditions under which my contributors have wrought.

The monographs resulting from their labours speak for themselves, and if the educational advantages which I have obtained from reading them during their passage through the press is shared by the public, I believe that the thorough and modern work of my friends and collaborators will be appreciated, and such faults as there be will be attributed to the person ultimately responsible—the Editor.

AUTHOR'S PREFACE.

EVER since the time of its discovery Ozone has attracted the attention of chemists, physicists, and industrialists alike. To the former it presented the first example of a gaseous allotrope of an element, differing from oxygen in many remarkable ways. The physicist frequently came in contact with the substance in his investigations on the conduction of electricity through air, whilst the industrialist was not slow to avail himself of an oxidising agent, unsurpassed in strength, leaving no objectionable material in its wake, and at the same time easy, if indeed somewhat expensive, to manufacture.

The angle from which Ozone and its modes of preparation was regarded by these three different sets of investigators naturally varied, and an endeavour has been made in the following pages to summarise and correlate the many different references which are to be found scattered over a wide field of literature. The merest survey, however, was sufficient to indicate that our knowledge of Ozone, its properties and modes of formation, is exceedingly scanty. The industrialist is ever at hand with extravagant claims as to the utility of "electrified oxygen"; the evidence as to the chemical behaviour and properties of ozone is somewhat meagre and frequently conflicting, for example, the existence of the ozonates and of oxozone still awaits confirmation; whilst the hypotheses advanced to explain the mechanism of its formation, either chemical, thermal, electrolytic, or photo-chemical, are purely speculative. Ozone is generally produced by means of the silent electric discharge, the

Aladdin's lamp of synthetic chemistry, for while the factory "modus operandi" has been suggested to the appearing to result from a combination of the state of action and electron emission.

A study of the ultra-violet spectrum of converse of all allotropes gives us an insight into the verse of the actions involved, and quantitative relation hap to a finite tained by an application of the quantum the result of the time the study of the disintegration or yields of the molecules by electron emission is as yet in the reference.

The work of Sir J. J. Thomson at the Carrollo Laboratory on the subject of thermome, has per the property of that the elements, including axyron, can exact the form of allotropes, but also as allotropic massive possessing electrical charges. It remains for the father the reveal the influence of these charges on charges in the same of the second charges.

Thanks are due to those who have been into 1 or a 1 to place material dealing with the applications of the standard disposal, and if the following pages can as set in the standard research both scientific and technical in this case of the inext interesting branches of electro-chemistry, the closet of the writer will be fully attained.

EBIC K RIDLAL

University of Illinois, Illinois, U.S.A., 14th November, 1919.

CONTENTS.

	CH	APT	ER	I.						PAGE
EARLY HISTORY OF OZON	IE AI	ND :	(TS	GENI	ERA	L PR	OPE	RTIE		1
	СНА	PTI	ER I	Œ.						
THE NATURAL OCCURRE	NCE	OF	ozo	NE				•		16
	CHA	PTE	RI	II.						
CHEMICAL PRODUCTION	•	•						•	•	28
	CHA	PTE	RI	v.						
THERMAL PRODUCTION		•						•		44
	CHA	PT:	ER	v.						
THE ELECTROLYTIC PRE	PAR.	ATIC) N	F OZ	ZON:	E	•	•		57
	CHA	PTE	er v	7Ι.						
PRODUCTION BY ULTRA-	VIOL	ET	RAI	IATI	ON.	AND	ву	ION	O	
COLLISION	•	•	٠	•	•	•	•	•	•	70
•	CHA	PTE	R V	II.						
PRODUCTION BY MEANS								-	-	
CHARGE	•	٠	•	•	•	•	٠	•	٠	91
((AHC	PTE	r v	III.						
THE CATALYTIC DECOMP	POSIT	ION	OF	ozo	NE				•	189
	СНА	PTH	er i	X.						
INDUSTRIAL APPLICATIO										142
	CHA	PT	ER	X.						
METHODS OF DETECTION	MA N	D A	NAI	ysis		•			•	179
NAME INDEX		•						•		191
SUBJECT INDEX										195

CHAPTER I.

OZONE.

EARLY HISTORY.

In 1783 Van Marum, a Dutch philosopher, noticed that the air in the neighbourhood of his electrostatic machine (now in the museum at Haarlem, Holland) acquired a marked and characteristic odour when subjected to the passage of a series of electric sparks. Cruickshank in 1801 likewise drew attention to the fact that the oxygen gas produced by the electrolytic decomposition of dilute acids under certain conditions was possessed of a similar odour.

These two investigators merely chronicled the results of their experiments, and did not pursue their inquiries to elucidate the origin of the odoriferous substance. Schönbein, in a memoir presented to the Academy at Munich in 1840, recognised that the smell noted in air subjected to the spark discharge, and in the oxygen generated by electrolysis, was due to the presence of a new gas, to which he gave the name "ozone" (850—to smell), he also showed that ozone was formed in certain processes of autoxidation, notably by the action of air on phosphorus, but failed to establish the exact nature or composition of this new substance.

We shall have cause to observe, when discussing the processes of autoxidation, the development of Schönbein's hypothesis in that ozone or active oxygen is produced with its

•

2 ozone

electrical isomer "antozone" by the disruption of the neutral oxygen molecule—

$$O_2 \rightarrow O'$$
 ozone + O' antozone.

This hypothesis naturally led to the division of peroxides into two groups, the ozonides and the antozonides, and to an extended search for the two active electrically charged forms of the oxygen atoms.

Various other speculative hypotheses were made as to the composition of ozone, all unsupported by experimental evidence, thus, Williamson suggested that it might be gaseous hydrogen peroxide, and Baumert considered ozone to be an oxidised form of hydrogen peroxide, i.e. H_2O_3 .

Becquerel and Freny first showed that oxygen could be completely transformed into ozone, thus proving that ozone was an allotropic modification of this element.

These experimenters effected the conversion of oxygen into ozone by the passage of a stream of electric sparks through the gas, the ozone formed being continuously removed by means of a solution of potassium iodide. In this way all the oxygen originally in the tube ultimately disappeared.

Andrews, Tait and Soret ("C.R.," 1876) took up the investigation at this stage, and by the following experiments proved that the allotrope was actually a condensed form of oxygen:—

A tube of volume V connected to a sulphuric acid manometer and containing oxygen gas was submitted to the action of the spark discharge when a contraction in volume v was recorded on the manometer. On heating up the tube to

270° C. the ozone was destroyed and the gaseous mixture then occupied its original volume V.

Soret showed that no change in the volume of the ozonised oxygen (V-v) took place when the gas was exposed to potassium iodide or metallic silver, nevertheless the ozone was destroyed.

When, however, the gas mixture was exposed to turpentine a further contraction in volume was observed, the final

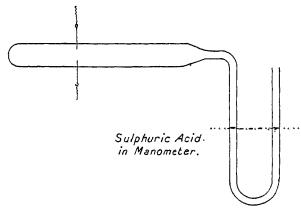


Fig. 1.

volume being V - 3v where v was the volume contraction on ozonisation.

As a result of the experiments Soret came to the conclusion that the molecule of ozone consisted of three atoms of oxygen, three volumes combining to give two volumes of ozone—

$$3O_2 = 2O_3$$
,

since the volume contraction v on ozonisation is clearly equal to one-third of the oxygen converted into ozone (or one-half of the resulting ozone), which is subsequently absorbed by the turpentine. Further, that when ozone reacted with

4 ozone

potassium iodide or metallic silver it liberated an equal volume of oxygen:—

$$O_3 + 2Ag = Ag_2O + O_2.$$

Soret ascribed the structural formula O—O to the tri-

atomic allotrope of oxygen, and confirmed the existence of ozone by a determination of its density. The theoretical density of ozone at N.T.P. should be equal to one and a half times that of oxygen, and this value was obtained by Soret and Otto by several different methods, which may be briefly described:—

A glass globe of about one litre was filled with pure dry oxygen at a determined temperature and pressure; and subsequently weighed; the oxygen was then displaced by ozonised oxygen reweighed, and the weight of ozone in the flask determined by titration with iodine and sodium thiosulphate.

If V be the volume of the globe, containing w grams of oxygen of density Δ , and w + w' be the weight of the ozonised oxygen in the globe, where δ is the density of ozone, and v and w'' the actual volume and weight of ozone in the globe, then

(i)
$$w + w' = \delta v + (\nabla - v)\Delta$$
,
(ii) $w'' = v\delta$,
(iii) $w = \Delta V$.
From (i) $v(\delta - \Delta) = w + w' - \Delta V = w'$,
hence:— $\delta \frac{w'}{\delta - \Delta} = w''$
or $\delta = \Delta \left(\frac{w'}{w'' - w'}\right)$.

GZONE 5

From two determinations (itto obtained the value of a the ratio $\frac{\delta}{\lambda}$

or the density of ozone was practically one and a leak time that of oxygen.

DESSELV BY DRIVE SIGN.

Soret showed that the rate of transquistion through a small aperture of the purest ozone which he could obtain was intermediate between the values obtained for obtains and carbon dioxide. By applying Graham's law to the house obtained for the time of transquistion of ozone and variou dioxide, taking t as the time of transpiration for a volume of carbon dioxide of density Δ_t and t for an equal volume of oxone of density δ_t

then
$$\frac{t^2}{t^2} = \frac{\Delta}{b}$$

the value 1:554 was obtained, taking exygen as unity. Ladenburg ("Ber.," 1901) at a later date obtained the value 1:3608 for an ozonised exygen containing 86 per cent. exone.

We have already referred to Soret's early experiments on the comparison of the volumes occupied by equal weights of oxygen and ozone, in which the ozone formed from a known quantity of oxygen was removed by absorption in thirpsinting. From the results of seven experiments Soret obtained a mean value differing by only 2.7 per cent, from the theoretical

Physical Properties of Ozone

Ozone possesses a strong penetrating and characteristic odour which can be detected in concentrations of our part in

a million of air. We may note that there is no unanimity in describing this odour, since it has been likened to sulphur, chlorine and phosphorus (presumably undergoing oxidation when ozone itself would actually be present); other observers have compared it to dilute oxides of nitrogen, whilst De la Coux likens it to lobster.

Dilute ozone is practically colourless, but when viewed through a tube five or six feet long it is found to give a sky blue tint to the column of air.

Hauteseuille and Chappuis ("C.R.," 94, 1249, 1882) obtained liquid ozone by compressing ozonised oxygen to 125 atmospheres at a temperature of - 103° C. Liquid ozone is soluble in liquid oxygen, and Ladenburg ("Ber.," 31, 2508, 1898) obtained a mixture of liquid ozone and oxygen, containing 84.4 per cent. ozone by passing a current of ozonised oxygen through a tube cooled in liquid oxygen, whilst R. Goldstein ("Zeit. Elektrochem.," 50, 972, 1903) obtained pure liquid ozone by immersion of a double walled quartz mercury vapour lamp in liquid oxygen. When a small quantity of oxygen was admitted into the vacuous space it was rapidly ozonised by the ultra-violet light emitted by the mercury vapour and condensed in the form of small drops. the pressure rapidly fell and fresh oxygen could then be admitted. Dewar likewise obtained practically pure liquid ozone by the careful fractionation of liquefied ozonised oxygen. Liquid ozone, which is very liable to explode if accidentally brought into contact with a trace of organic matter or if the temperature be allowed to rise, is a dark blue liquid, opaque in thickness exceeding 2 mm. Olszewski ("Monatsh.," 8, 109. 1887; "Ann. der Physik," 3, 31, 1887) gave the boiling-point

at - 106° C. to - 109° C., whilst Troost ("C.R.," 126, 1751, 1898) determined it at - 119° C.

The formation of ozone from oxygen is accompanied by the absorption of heat and the instability of liquid ozone and the gas at ordinary temperatures is doubtless occasioned by its strongly endothermic nature.

$$2O_3 = 3O_2 + 2Q$$
.

The lowest value of Q, the heat of decomposition per gram. mol. of ozone, is recorded by Hollman in 1868 as 17,064 calories, later determinations by Berthelot (1876) gave 29,600, Van de Meulen obtained values between 32,600 and 36,000, whilst Remsen gives the highest value of 36,600. The most recent observations of Jahn ("Zeit. Anorg. Chem.," 60, 357, 1908, and 68, 250, 1910) give 34,000 (see p. 45).

Ozone is soluble in water, but wide discrepancies are found in the published figures, doubtless occasioned by partial decomposition during solution.

Schöne ("Ber.," 6, 1224, 1873) obtained the value for the solubility coefficient at 18° C. of 0.366, McLeod at 14° C. 0.2795, Carius ("Ann.," 174, 30, 1874) at 1° C. 0.834, Ladenburg ("Ber.," 31, 2510, 1898) gave the solubility at 12° C. as 0.01 per cent. by volume, whilst Mailfert ("C.R.," 119, 951, 1894) gives the following values for the coefficient:—

[er	nperatui	re.				Co S	effic ie nt olubility	of
	0° C.						0.64	
	11·8°						0.5	
	15°.						0.456	
	19°.						0.381	
	27°.						0.27	
	40°.						0.112	
	55°.						0.031	
	60°.						0	

about fifteen times the values obtained for oxygen. Moufgang ("Woch Brauerei," 28, 434, 1911) determined the following values: 10 mgm. per litre at 2° C. and 1.5 mgm. at 28° C.

In dilute solutions of sulphuric acid (0.03 - 0.09 per cent.) the coefficient of solubility is somewhat higher, as is indicated by the following figures:—

Temperatu	vre.				C	oefficient of Solubility.	•
30° C						0.240	
33°						0.224	
49°						0.156	
57°						0.096	

Rothmund ("Nernst Festschrift," 391, 1912) has indicated that the above figures are in all probability too low owing to the decomposition of ozone occurring during the estimation of the solubility. He found that this decomposition was remarkably small in 0.1 N. sulphuric acid at 0° C. and obtained a value 0.487 for the absorption coefficient at this temperature; when corrected for the salting out action of the sulphuric acid the coefficient in water would be equal to 0.494.

Ozone is soluble in acetic acid, acetic anhydride, ethyl acetate, chloroform, and carbon tetrachloride (Fischer and Tropsch, "Ber.," 50, 765, 1917), forming blue solutions which are fairly stable. Solutions of ozone in carbon tetrachloride, in which the solubility is seven times that in water, do not undergo decomposition for twenty-four hours.

The decomposition of ozone (see p. 133) is frequently accompanied by a phosphorescence noted by Dewar when passing ozonised air through a capillary opening, and by Otto in the action of ozone on water containing traces of organic matter.

A vivid phosphorescence is likewise obtained when a hot glass rod is brought near the surface of liquid oxygen containing ozone ("Beger. Zeit. Elektrochem.," 16, 76, 1910).

R. S. Strutt ("Proc. Roy. Soc.," 85, 10, 1911) has examined a number of cases of phosphorescent combustions, especially marked in vacuum tubes containing ozonised air under low pressures. Phosphorescence was noticed during the oxidation of a number of substances by ozone, amongst the more important being nitric oxide, sulphur, hydrogen sulphide, ethylene, and iodine. The spectroscopic examination revealed a banded spectrum in the majority of cases, but occasionally continuous spectra were obtained.

The spectrum of ozone is exceedingly complex and has been the subject of numerous investigations.

Chappuis ("C.R.," 94, 858, 1882) found eleven lines lying in the region $\lambda = 628.5~\mu\mu$ and $\lambda = 444~\mu\mu$ in the visible spectrum, those lying on either side of the sodium lines being particularly distinct and characteristic, $\lambda = 609.5~-595.5~\mu\mu$ and $\lambda = 577$ to $560~\mu\mu$. Schöne ("Zeit. Anorg. Chem.," 6, 333, 1894) added two to the above number, whilst Ladenburg and Lehmann ("Ber.," 4, 125, 1906) noticed a line in the red portion of the spectrum.

J. Stark ("Ann. der Physik," 43, 2, 319, 1914) has shown that the ozone molecule gives rise to many bands lying between the visible green and the ultra-violet, $\lambda = 210 \ \mu\mu$. The bands of long wave lengths were found to be resolvable into line series.

Certain lines attributed to the ozone molecule are frequently caused by other allotropes of the element, either of elementary oxygen in the monatomic or diatomic form, O or 10 ozone

 O_{2} , or of those substances when charged. Thus Stark ("Phys. Zeit.," 14, 720, 1913) has shown the existence of two distinct arc spectra of oxygen attributable to the substances O_{2} and \dot{O}_{2} .

The line in the visible red of the spectrum noticed by Ladenburg and Lehmann (loc. cit.) is possibly not due to ozone but to another allotrope of oxygen, viz. oxozone, O_4 ; whilst the existence of a band in the infra red or thermal region at $\lambda = 1040 \ \mu\mu$ has been claimed for ozone but has not received confirmation.

The lines of the oxygen spectrum at the negative electrode of a discharge tube were examined by Schüster, Steubing and F. Croze ("C.R.," 153, 680, 1916) who gives the following: $\lambda = 685.3 \ \mu\mu$, 662.5, 603.2, 564.6, 529.6 and 498. Schüster's two negative bands $\lambda = 570 - 584 \ \mu\mu$ and $\lambda = 601 - 596 \ \mu\mu$ could not be resolved.

The lines of atomic oxygen O are found in the examination of water vapour as well as in oxygen submitted to intense electrical discharges. Fowler and Brooksbank ("1key. Astron. Soc.," 77, 511, 1917) have likewise shown the presence of lines of this series, the third line spectrum of oxygen $\lambda = 559.2 \ \mu\mu$, and 396.18 in stars of the β type as well as in Wolf Rayet stars.

The ultra-violet spectra of oxygen and its allotropes are of special significance in the consideration of their photochemical interconversion (see p. 70).

That of ozone has been examined by Lenard ("Ann. der Physik," 1, 480, 1900), Goldstein ("Ber.," 36, 304, 1903), and more especially Regener ("Ann. der Physik," 20, 1033, 1906).

ozone 11

The O_2 molecule gives short wave length bands resolvable into lines between the region λ 200 and λ 188 $\mu\mu$ corresponding to the ultra-violet fluorescence of oxygen. Steubing noticed five bands between $\lambda=183\cdot1$, and 191·1 $\mu\mu$, whilst L and E. Bloch ("C.R.," 158, 1161, 1914) isolated two new ones conforming to the Delandres formula at $\lambda=192\cdot3$ to 193·6, and 194·6 to 195·7 $\mu\mu$. The ultra-violet oxygen atom O band in the region $\lambda=230~\mu\mu$ and $\lambda=340~\mu\mu$ is observed in the positive column in pure rarified oxygen, and in the decomposition of dissociation of many oxygen-containing compounds. The strongest band (see Meyerheim, Grebe, Holtz and Fowler, "Proc. Roy. Soc.," 94, 472, 1918) is found at $\lambda=306\cdot4~\mu\mu$, and is usually attributed to water vapour.

Investigations on the carriers of positive electricity by Sir J. J. Thomson and his co-workers ("The Carriers of Positive Electricity") have revealed the presence of a great number of allotropes of oxygen which give rise to their respective band spectra. F. Horton ("Phil. Mag.," 22, 24, 1911) has shown the existence of carriers of positive electricity in oxygen of electric atomic weights, 8, 16, 32, 48 and 96.

Becquerel has shown that the magnetic susceptibility of ozone exceeds that of oxygen, and that the ratio of the specific magnetic susceptibilities exceeds that of the ratio of their densities.

CHEMICAL PROPERTIES.

Chemically, ozone is a strong oxidising agent, capable of effecting the oxidation of all the elements with the exception of gold and some of the metals of the platinum group.

It liberates iodine from potassium iodide and brings about

the oxidation of numerous substances such as lead sulphide, manganous salts and ferrocyanides, reactions which form the basis of its qualitative and quantitative detection and estimation.

The general reaction may be expressed by the equation:—

$$M + O_3 = MO + O_2.$$

In some cases, however, oxygen is not liberated, but the whole of the ozone reacts and no free oxygen is evolved. Thus sulphur dioxide is oxidised to sulphuric anhydride by ozone according to the reaction:—

$$3SO_2 + O_3 = 3SO_3$$

(see Brodie, "Phil. Mag.," 1894, and Riesenfeld, "Zeit. Elektrochem.," 17, 634, 1911). In the combustion of the organic matter in water during the process of sterilisation by ozonised air this reactivity of the ozone molecule as a whole is likewise noted.

Riesenfeld ("Zeit. Anorg. Chem.," 85, 217, 1914) observed a similar series of reactions in the action of ozone on sulphur compounds. Three atoms of oxygen in the ozone molecule react with sodium hydrogen sulphite, whilst with neutral sulphites and alkaline thiosulphates only two atoms react, the third being liberated as oxygen gas.

With certain peroxides, such as hydrogen peroxide, it undergoes decomposition as follows:—

$$O_3 + H_2O_2 = H_2O + 2O_2$$

Rothmund ("Monatsh.," 38, 295, 1917) showed that the reaction was unimolecular in excess of hydrogen peroxide, but in dilute solutions the ozone underwent catalytic decomposition.

It has found many uses industrially as an oxidising agent, which will be detailed in a subsequent section of this volume. Reference, however, may be made to the deodorising of air, the conversion of manganates into permanganates, of chlorates into perchlorates, and the "drying" of oils in the preparation of linoleum and varnishes.

At suitable temperatures selective oxidation of undesirable substances which give an objectionable colour or odour to many fats and waxes may be obtained, and such processes of bleaching are receiving extended application. Attempts have also been made to accelerate the ageing of spirits and wine by fractional oxidation with ozone.

Ozone is a powerful germicide, as was first indicated by Fröhlich. Its high germicidal activity is doubtless due to its oxidising power, and as a dual agent of this character it has been fairly extensively employed for the sterilisation of public water supplies, for the treatment of wounds in hospitals, and for various purposes of sterilisation and preservation in industries, such as hide preservation, cold meat storage and the like. Although ozone in high concentrations will effect the sterilisation of air, yet such concentrations as are necessary (ca. 05 per cent.) are not capable of respiration without damage to the tissues, consequently its chief function is as a deodoriser and "freshener" for air in confined and crowded spaces.

In the realm of organic chemistry ozone has received application in two directions, firstly as an oxidising agent of great strength which introduces no foreign matter, and secondly as a reagent for the ethylene linkage -C = C - ...

As an oxidising agent it is employed for the preparation

of vanillin on an extremely large scale. The production of other substances, such as heliotropine, piperonal, and anisaldo-hyde, can also be accomplished with its aid (see chap-ix.). Apart from its powerful oxidising properties, ozone will react with certain substances in two definite and characteristic ways to form ozonates and ozonides.

THE OZONATES.

Baeyer and Villiger ("Ber.," 35, 3038, 1908) state that strong ozonised air fumes in moist air colours blue littinus red, and causes an increase in the conductivity of distilled water when passed through it. They therefore regarded ozone as the anhydride of an unstable ozonic acid, $\mathbf{H}_2\mathbf{O}_1$. According to these authors, if due precautions are taken, highly coloured ozonates may be prepared by the interaction of ozone and moist solid alkali hydroxides or concentrated solutions of the same at low temperatures.

The ozonates are usually orange or brown. If ozona be passed into a cold ammonia solution, it acquires a dark red colour attributed by these investigators to the formation of ammonium ozonate, NH₄HO₄. Lithium ozonate was found to be least, and that salt of caesium most stable.

A white granular precipitate of calcium peroxide is formed on the passage of ozonised air into cold lime water.

According to W. Manchot ("Ber.," 41, 47, 1908), Bacycr and Villiger's results are to be attributed to the presence of small quantities of oxides of nitrogen in their ozonised air, since he found that ozone possessed no acidic quali-

THE OZONIDES.

The ozonides are formed by the interaction of ozone with organic compounds containing unsaturated ethylene linkages according to the general equation:—

Discovered by Harries ("Ann.," 343, 311, 1905; "Ber.," 38, 1195, 1905), this reaction was successfully employed by him to elucidate the composition of rubber (see p. 170), and has of recent years been frequently utilised to identify the presence of ethylene linkages.

Where compounds containing ethylene linkages are treated with strongly ozonised oxygen (ca. 40 per cent. O₃) the ozonides thus formed on analysis yield more oxygen than is to be expected by the assumption of simple saturation of the ethylene linkage according to the equation:—

$$\begin{array}{cccc}
-C & \rightarrow & -C - O \\
-C & -C - O \\
\end{array}$$

According to Harries, oxozonides are formed by interaction of the organic compound with oxozone present in the gas:—

More recent experiments, however (see p. 184), have failed to establish the existence of oxozone in ozonised air or oxygen and consequently some other explanation for the formation of oxozonides must be advanced.

CHAPTER II.

THE NATURAL OCCURRENCE OF OZONE.

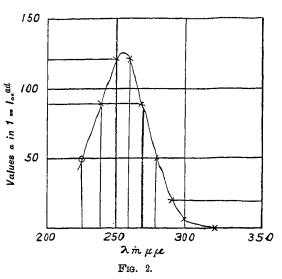
The occurrence of ozone in ordinary atmospheric air line long been a matter of dispute. C. Schönbein ("J. f. Prakt. Chemie," 73, 99, 1858), as early as 1858, showed that starch iodide paper, when exposed to the air, slowly turned blue, thus demonstrating the existence of some oxidising agency. He noted that the rate of liberation of iodine varied from day to day and attributed this to an alteration in the oxone content of the air. Clöex and Bineau pointed out that the liberation of iodine from starch iodide could likewise be caused by the presence of oxides of nitrogen naturally present in atmospheric air.

Houzeau ("Ann. Chem. Phys." IV, 27. 5, 1872, and "C.R.," 74, 712, 1872), as a result of over 4000 determinations with neutral litmus starch iodide paper, came to the conclusion that ozone was present in atmospheric air in addition to the frequent occurrence of oxides of nitrogen. As a maximum ozone content Houzeau recorded 2.8 mgm. per cubic metre. Houzeau's views were supported by Hartley ("Trans. Chem. Soc.," 39. 10, 111, 1881, and "Nature," 30. 474, 1889), who noted that many of the dark lines of the scalar spectrum were coincident with those that would have been produced on the assumption that atmospheric ozone absorbed light of these particular wave lengths emitted from the sun.

thus exhibiting the Frauenhofer lines; which conclusions were confirmed by Meyer ("Ann. der Physik," IV, 12, 849, 1903).

The vivid blue colour of ozone was asserted by Hartley to give the characteristic coloration to the summer sky, an alternative theory to the one first propounded by Lord Rayleigh in 1871 (Hon. S. W. Strutt, "Phil. Mag.," 11, 107, 1871) and extended by Schüster ("Theory of Optics," p. 325) and King ("Trans. Phil. Roy. Soc.," A, 212, 375, 1913).

Rayleigh showed that the intensity of the light scattered by small particles of dust in the atmosphere would vary inversely as the fourth power of the wave length, i.e. the light in the ultra-violet and blue end of the spectrum being of the shortest wave length would be most intensely scattered and ;hus made visible. It may be noted that in Lord Rayleigh's experiments the sky light appeared somewhat bluer than enticipated by this theory, and thus indicated that absorption by ozone may be a contributary cause to the colour of the ky. C. Fabry and H. Buisson ("C.R.," 156, 782, 1913), as result of a series of experiments on the absorption coefficient zone for light of the wave lengths $\lambda = 255 \mu\mu$ to 330 $\mu\mu$, howed that a thickness of only 25 μ of ozone reduces the ncident light intensity by over 50 per cent. For a wave ength of $\lambda = 300 \,\mu\mu$ the proportion of transmitted light for thickness of 5 mm. of ozone was only 1 per cent., approxinating to the conditions of the terrestrial atmosphere exposed o solar radiation. If uniformly distributed this would equal ·6 c.c. or 1·4 mgm. per cubic metre; this concentration is omewhat high for air at low altitudes, hence it may be :gued that with increasing altitudes the ozone content rises. E. Kron ("Ann. der Physik," 45, 377, 1914) records $\lambda = 325~\mu\mu$ as the limit of the effective solar spectrum at sea-level on the clearest days. Fabry and Buisson's results between the wave length $\lambda = 200$ and $\lambda = 350~\mu\mu$ are shown in the following graphical form:—



More recently Fowler and Strutt ("Proc. Roy. Soc.," 93, 577, 1917) showed that the Frauenhofer lines between the wave lengths $\lambda = 319.9~\mu\mu$ and $\lambda = 333.8~\mu\mu$, the ultra-violet lines shown by Ladenburg and Lehmann to be present in the ozone absorption spectrum, were present in the greatest intensity in the solar spectrum at low altitudes, or when the terrestrial air stratum through which the light had to pass was greatest, thus again supporting Hartley's contention that the atmospheric ozone was an effective agent in fixing the extension of the solar spectrum in the ultra-violet.

Strutt ("Proc. Roy. Soc.," 114, 260, 1918) likewise showed that the limitation of the solar spectrum to the lower wave

length of $\lambda=294.8~\mu\mu$ was due to the absorption by atmospheric ozone. By long distance experiments on absorption of the light from a cadmium spark and mercury vapour lamp, the lower air, mass for mass, was found more transparent than the upper air, and that if the absorption was not due to dust, the ozone content would not exceed 0.27 mm. at normal pressure, in four miles of air.

Engler and Wild ("Ber.," 29, 1940, 1896) likewise confirmed the presence of atmospheric ozone by the action of air on manganous chloride paper, whilst Schöne in 1897 ("Brochure," Moscow, 1897) obtained as maxima and minima the following values:—

Maximum, 100 mg. per cubic metre.

Minimum, 10 ,, ,, ,,

In the same year, Thierry ("C.R.," 124, 460, 1897) made the important observation from experiments conducted on Mont Blanc, that the ozone content of the atmosphere rose with increasing altitude, thus, at 1000 metres height he obtained 0.039 mg., and at 3000 metres, 0.094 mg. of ozone per cubic metre of air. Similar figures were observed by H. de Varigny (Smithsonian College, "Proc.," 39, 27), viz. a maximum and minimum of 0.03 and 0.01 mg. per cubic metre.

These observations were continued by Hatcher and Arny ("J. Amer. Pharm.," 72, 9, 1900), who determined the amount of ozone in the air by two different methods, viz. the iodide and arsenitic titration processes, as maxima and minima, they observed the following values:—

Method of Estimation.	Minimum.	Maximum.						
Iodide	158	316 mg. per cubic metre.						
Arsenite	34	80 ,, ,, ,, ,,						

Henriet and Bonyssy ("C.R.," 146, 977, 1908) showed that the ozone content of the air at ground level varied approximately inversely with the carbon dioxide concentration.

Hayhurst and Pring ("J.C.S.," LXII, 868, 1910) draw attention to the wide variation of the results obtained by numerous investigators, and conducted a series of observations on Glossop Moor in Derbyshire. They showed, utilising Houzeau's original method of estimating both iodine and alkali liberated from potassium iodide solutions, a procedure which was found to give extremely accurate results, both for ozone and mixtures of ozone and nitrogen dioxide, that in this neighbourhood at least, oxides of nitrogen were always present in the air up to an altitude of 8000 ft., and that the quantity of ozone present, if any, was too small to be detected. With an increase in the altitude small quantities of ozone were obtained up to a height of 10 miles. Concentrations of the order of 0.12 to 0.4 mg. per cubic metre of ozone, and smaller quantities of oxides of nitrogen were obtained.

H. N. Holmes ("J. Amer. Chem. Soc.," 47, 497, 1909) has shown that the maximum amount of ozone is formed in moving areas of air under a high barometric pressure when the conditions are favourable for bringing air of high altitudes close to the earth's surface.

It may be concluded that ozone is a normal constituent of pure air, and that the quantity of ozone in the air increases with the altitude. Seasonal variations in the ozone content have likewise been obtained. Thus, Houzeau, as a result of eight years observation with neutral and alkaline iodide testpapers (loc. cit.), noted that the ozone content of the atmos-

phere rose in spring and summer, but sank to very small proportions in automic and winter. Bérigny observed a maximum in the month of May, and a minimum in November, and gives the following order for decreasing ozone content. May, March, April, June, Augu t, July, September, January, October, February, November.

Pring C Proc. Roy. Soc.," 96, 204, 1914) extended his investigations to the air in the high Alps: at 2100 metres, he obtained the value 47 mg, per cubic metre, and at 3580 metres 88 mg, per cubic metre. No considerable increase in the exone content was observed at altitudes up to 20 km. Oxide, of mirrogen and hydrogen peroxide were absent in the air at the higher altitudes.

Usher and Rio (° J C S., ° 111, 779, 1917) conducted a series of estimations in India on the exone (by manganese discide), hydrocen perexide (by chronic acid), and exides of nitrogen content of the atmosphere. They could not detect the presence of exone although exides of introgen in concentrations of from I to 5 parts per million were frequently obtained.

The ozone concentration in the lower air strata likewise increases during periods of storm or after heavy rain storms, and the south and south west winds are said to be richer in ozone than the northern ones.

13. Nasmi ("Atti. d. R. Accad. Lincer," 21, 740, 1912) records interesting cases of naturally occurring ozonised water; he states that the soid waters of Bagnone, Monte Annata are highly ionised, and contain 1/25 of oxygen, and 0/135 c.c. of ozone per litre.

22 ozone

Sources of Natural Ozone.

Various alternative hypotheses have been advanced to explain the mode of formation of this small ozone concentration in atmospheric air. It is at once evident that even this minute quantity exceeds the normal thermal equilibrium amount, and consequently there must be a continuous source of ozone. We may classify the various hypotheses as to this source under three groups:—

(a) chemical; (b) photo-chemical; (c) electrical.

NATURAL CHEMICAL PROCESSES.

The earlier investigators such as Schönbein, Houzeau, Bérigny, Peyrou, and Marié Davy, were of the opinion that the green vegetation of plant life was responsible for the production of ozone, thus accounting for the observed maximum and minimum ozone content in the months of May and November respectively. It was shown, however, that coloured plants yielded no volatile oxidising substances whatever, and more recent experiments have shown that the oxidising agent, which can always be detected in green plant growth, is hydrogen peroxide. According to Priestly and Usher ("Proc. Phys. Soc.," 78, 3, 38, 1906), the plant chlorophyll serves merely as a light sensitiser to bring about the reaction—

 $3\rm{H}_2\rm{O}$ + \rm{CO}_2 + light energy = \rm{HCHO} + $2\rm{H}_2$ \rm{O}_2 , the formaldehyde thus formed is subsequently polymerised to formose (d.l. glucose) by the protoplasm of the cell chloroplast.

The hydrogen peroxide is usually destroyed by one of the numerous enzymes, termed oxidases, present liberating molecular oxygen—

$$2H_2O_2 \rightarrow 2H_2O + O_2$$

(see Bach and Choat, "Arch. d. Sci. Phys. et Nat. Geneva," 17. 4771, 1909), but many investigators suspect that during the decomposition of the hydrogen peroxide small quantities of ozone may be produced.

The production of ozone by the atmospheric oxidation of various gums and essential oils exuded by trees and plants, such as turpentine, sandal-wood oil, or oil of lavender, has long been suspected, and undoubtedly the rapidity with which starch iodide slips are turned blue in a pine forest is, in some measure, due to the ozone present in the surrounding air, although the formation of hydrogen peroxide under these conditions is without doubt the more important natural process contributing to the freshness of the air.

PHOTO-CHEMICAL PROCESSES.

We shall have occasion to refer to the interesting fact that oxygen is ozonised by exposure to ultra-violet irradiation of wave length $\lambda = 120 - 180 \ \mu\mu$ whilst ozonised oxygen is resolved into its original form by light of somewhat longer wave length, viz. $\lambda = 330 \ \mu\mu$.

Hartley ("Trans. Chem. Soc.," 39, 10, 111, 1881) noted the presence of Frauenhofer lines in the visible solar spectrum corresponding to those which would be absorbed by ozone. These conclusions in the visible part of the spectrum were confirmed by Meyer ("Ann. der Physik," IV, 12, 849, 1903) and extended by C. Fabry and H. Buisson ("C.R.," 156, 782, 1913) and Fowler and Strutt ("Proc. Roy. Soc.," 93, 77, 1917) to the ultra-violet portion of the spectrum. Furthermore, all experimental evidence indicates that the

ozone concentration is greatest in the upper portion of the atmosphere, where the intensity of the ultra-violet radiation would naturally be greatest (see also K. Birkeland "Cairo Soc., '8, 287, 1916). It would appear that the presence of ozone in atmospheric oxygen is largely due to the synthetic operation of solar radiant energy of short wave length $(\lambda = 120 - 180 \mu\mu)$, whilst the limitations in the amount in the upper parts of the atmosphere is caused by the destructive action of light of longer wave length ($\lambda = 300 \mu\mu$), a dynamic equilibrium being finally established between the rate of formation and the rate of decay. Near the earth's surface, as we have seen, smaller ozone concentrations are obtained, partly owing to the fact that the light of longer wave length penetrates somewhat further into a dusty atmosphere than that of short wave length, but more especially to the reducing action of easily oxidisable substances both on the earth's surface, and carried to low altitudes by the wind. Country air, according to Houzeau, contains more ozone than that around villages, whilst its presence can rarely be detected in This observer, in fact, records the disappearance of ozone in the air after the passage of a crowd on a public fête day, and its gradual reappearance when the normal conditions had been re-established.

ELECTRICAL PROCESSES.

The increasing attention which during the last few years has been paid to a study of atmospheric ionisation and electrification has not only clearly demonstrated that the potential difference between different parts of the atmosphere and between earth or water and the air may reach extremely high

values during periods of atmospheric disturbances such as electrical storms, but even during periods of fair weather, local potential differences of high magnitude may result.

Evidence for the ozonisation of oxygen during periods of intense electrical discharge, either silent as in the aurora, natural corona, and the remarkable Andes glow occasionally observed in S. America (see "Knoche Meteor. Zeit.," 29, 329, 1912), or violent as in lightning and the so-called thunderbolt or globular discharge, is somewhat conflicting. Undoubtedly oxides of nitrogen are present, since these can always be detected during periods of heavy discharge, and in many cases it appears probable that ozone is formed either without or more probably in conjunction with the oxides of nitrogen.

Thornton ("Phil. Mag.," 21, 630, 1911) has advanced the view that the globular discharges themselves are purely gaseous bodies and consist of ozone in active combination.

In a subsequent chapter we shall observe that the conditions for the possible ozonisation of oxygen by means of ionisation are established when a discharged electron or a gas ion strikes an oxygen molecule with sufficient violence so as to permit the temporary distortion of, or the actual removal of one of the valency electrons circulating round the oxygen molecule from its orbit, and a rough computation of the voltage of discharge which is necessary to give the emitted electron this requisite energy is but nine volts, a relatively low figure.

The potential difference between strata of air during periods of fine weather is frequently extremely great and quite sufficient to produce atmospheric ionisation, with the consequent possible production of ozone, thus P. Mercanton ("Terrest. Magn.," 22, 35, 1917) of tained a PD of 1,40 velt, per metre on the top of a tower at 1.11 magnet contained above sea-level.

C. Chree ("Phil. Trans." 215, 1.3, 1915), volume 1 volts per metre as the average potential gradient in the atmosphere at Kew for the last fifteen years.

Mohennan ("Nature," 92, 421, 1913) old anold the fill w ing values for the number of posion fermed per a selection cubic centimetre of air, nine ion in the automosthe and and four over sea water. He availed rom at the to the miffur ence of the ultra-violet light it . If a view superiod by the experiments of G. Suppour C Monthly Westler Levis, 44, 115, 1910), who found that at a larger of coor page. over thirty times us many ions were formed you could not sea-level. W. Swann to Terre t. Majon, 21, 1 1916. likewise showed that the upper arrange as a real of the cheering d conductivity, the somes being the altra vicket 1, 14 of single tude $\lambda < 135 \mu\mu_0$ a fraction only 161 \rightarrow 10 - of the total radiant energy derived from the sun. I'r duction of exone by natural ionisation is thus chiefly a accordant office of ultraviolet irradiation, which, as we have already noted, a consent the chief ozomsing ageners in the atm of here. After dranisation and consequent acomestion is, heavy representatively derived from ultra-violet radiation, once tenseation and email quantities of both oxone and hydrogen peroxide are formed by the evaporation of water in air, especially in the neighbour. hood of fountains and waterfalls, where conditions of apray formation obtain.

A. Bosson ("CR.," 183, 877, 1911) noted that the maximum concentrations of ozone and hydrogen peroxide were

formed in air during the fall of heavy drops of rain from a previously clear sky in hot summer weather.

C. Oddo ("Gaz. Soc. Chim. Ital.," 45, 395, 1915) ascribes the formation of gas ions under these conditions to the spontaneous ionisation of water vapour when rarified. One kilogram of moist air (773.4 litres when dry at N.T.P.) contains 89 × 10⁻²⁰ hydrogen and hydroxyl ions at 15° C. and 760 mm. pressure; he shows that a fall in temperature naturally diminishes the content of water vapour in the air but also increases the degree of ionisation below 32° C., where it is practically zero. The optimum temperature range for maximum ionisation was found to be 5° to 20° C., which, it may be noted, is the optimum for animal and vegetable life in the temperate zones.

Lenard, in a series of researches on the Electricity of Waterfalls ("Ann. der Physik," 45, 7, 100, 1914), showed that ionisation was effected not only by the impact of suspended drops upon obstacles such as rocks or stones, but by impact of drops against each other resulting in the production of secondary drops.

CHAPTER III.

CHEMICAL PRODUCTION.

An indication of the production of ozone can be observed in a great variety of chemical reactions such as the decomposition of certain peroxides, in processes of autoxidation, and many cases of combustion of gaseous fuels. In the latter case the ozone is doubtless of a purely thermal origin and a consideration of the mechanism of production by this means will be deferred to a subsequent section.

Ozone can nearly always be detected in oxygen resulting from chemical decomposition. The temporary existence of atomic oxygen liberated according to the equation:

$$M''O_2 + H_2SO_4 \Rightarrow MSO_4 + H_2O + O$$

has not yet been definitely proved, although the evidence for the formation of atomic hydrogen by similar processes as new extremely strong. In any case during the decomposition of the peroxides, the atomic oxygen polymerises with great rapidity to the molecular form:—

$$O + O \Rightarrow O_2$$
.

C. Brodie ("Phil. Trans.," 141, 759, 1850) first advanced the view that ordinary oxygen during processes of chemical action was split up into two parts termed ozone and autozone.

$$O_2 \rightarrow O'$$
 (ozone) + O' (antozone).

As we shall have occasion to note in discussing procuses of (28)

autoxidation, Brodie's hypothesis was strongly supported by the experimental work of Schönbein.

R. Clausius ("Zeit. Phys. Chem.," 103, 644, 1858) suggested that Brodie's so called "ozone" and "antozone" were identical with atomic oxygen, possessing opposite electric charges

$$O_2 \rightarrow \mathring{O} + O'$$
.

This view was further enlarged upon by van't Hoff ("Zeit. Phys. Chem.," 16, 411, 1895), who, as a result of his studies on the autoxidation of phosphorus, came to the conclusion that there exists a definite equilibrium in normal gaseous oxygen between the molecular and atomic form, the atomic being charged:—

$$O_2 \rightleftharpoons \mathring{O} + O'.$$

Nernst ("Zeit. f. Elektrochem.," 9, 891, 1903) showed, from a series of observations on the electromotive force of ozone-oxygen cells, that if the three allotropes of oxygen were assumed to exit in equilibrium with each other under normal conditions, according to the reversible equations:—

$$O_3 \gtrsim O_2 + O$$

 $O_3 \gtrsim O + O$

none of the allotropes possessing an electrical charge, then the equilibrium concentration of the atomic oxygen would be only $1/10^{23}$ of the normal ozone concentration, which we shall see is of the order 10^{-5} per cent. The normal concentration of atomic oxygen is, therefore, so small as to render its existence as a chemical substance, to which the ordinary methods of statistical calculation of its concentration and properties in bulk can be applied, extremely doubtful.

30 ozone

Nevertheless, the formation of ozone in small quantities may be expected to occur in the decomposition of the peroxides, since, on the above assumption, the following sequence of chemical reactions may be assumed to occur:—

(i)
$$BaO_2 \rightarrow BaO + O$$
.

(ii)
$$O + O \rightarrow O_2$$
.

(iii)
$$O_2 + O \rightarrow O_3$$
.

We have already noted that reaction (ii) proceeds with great rapidity, and that reaction (iii) is merely a side reaction, which will only proceed during the evolution of oxygen. Any ozone formed may, of course, be subsequently decomposed by catalysis at the surface of the decomposed peroxide, or by the somewhat elevated temperature necessary to cause decomposition of the peroxide.

Houzeau, in fact, was able to obtain concentrations as high as 28 gms. of ozone per cubic metre of oxygen evolved, by gently heating small quantities of powdered barium peroxide in eight times its volume of concentrated sulphuric acid. Hydrogen peroxide is likewise formed in small quantities under these conditions:—

$$\begin{split} 4 \text{H}_2 \text{SO}_4 + 4 \text{BaO}_2 &\rightarrow \text{ (i) } 4 \text{BaSO}_4 + 4 \text{H}_2 \text{O} + 2 \text{O}_2 \\ \text{(ii) } 4 \text{BaSO}_4 + 4 \text{H}_2 \text{O} + \text{O}_3 + \text{O} \\ \text{(iii) } 4 \text{BaSO}_4 + 4 \text{H}_2 \text{O}_2. \end{split}$$

The same investigator showed that similar results were obtained with other peroxides, notably those of magnesium, zinc, sodium, and potassium.

Even better results can be obtained by the decomposition and gentle dehydration of permanganic acid or potassium dichromate.

$$Mn_3O_7 \rightarrow 2MnO_9 + O_3$$

As dehydrating agent, sulphuric acid is most conveniently employed in the proportions of one of potassium permanganate to two of sulphuric acid. De la Coux ("L'Ozone," p. 67) states that oxalic acid can be likewise employed in the proportion of 10 gms. of permanganate to 15 gms. of oxalic acid, and that 90 c.c. of oxygen containing 3 mgm. of ozone can be obtained from this mixture.

Satisfactory yields of ozone may also be obtained by the cautious addition of barium peroxide to a solution of potassium permanganate in sulphuric acid, of density 1.85.

By the thermal decomposition of the persulphates, small quantities of ozone are likewise disengaged, Malaquin ("J. Pharm. Chem.," VII, 3, 329, 1911) gives the following details for the preparation of ozonised oxygen by this means. Twenty gms. of dry and freshly prepared ammonium persulphate are mixed with 15 gms. of nitric acid in a small flask; the air is subsequently displaced by carbon dioxide, and the mixture cautiously raised to 65° to 70° C. The reaction, which is strongly exothermic, proceeds somewhat vigorously when once started, and the resulting oxygen, after removal of the carbon dioxide, contains 3 to 5 per cent. of ozone and small quantities of nitrogen.

Moissan, in his researches on the properties of fluorine, which he isolated by the electrolysis of fused potassium hydrogen fluoride, noted that appreciable quantities of ozone were produced when a few drops of water were introduced into an atmosphere of fluorine.

The formation of ozone proceeding according to the equation:—

$$3F_{2} + 3H_{2}O = 6HF + O_{3}$$

32 ozone

is especially marked at low temperatures, when the rate of thermal decomposition of any ozone formed is considerably reduced.

An ozone content of upwards of 14 per cent. in the oxygen disengaged by means of this reaction may be obtained, if the temperature be maintained at 0° C. De la Coux ("L'Ozone," p. 70) suggests that the preparation of strongly ozonised oxygen, by this method, offers some hope of technical application.

Small quantities of ozone may likewise be obtained by the thermal decomposition of other oxygen containing salts, but the quantity of ozone in the liberated oxygen is far smaller than in the cases alluded to above. Thus Rammelsberg noted that ozone may be detected in the oxygen evolved, on heating crystallised periodic acid up to 135° C.

Periodic acid is formed by the action of iodine on an aqueous solution of perchloric acid, and can be obtained as crystals containing two molecules of water. When heated carefully, periodic anhydride is formed.

$$2(\text{HIO}_4 \cdot 2\text{H}_2\text{O}) \rightarrow \text{I}_2\text{O}_7 + 5\text{H}_2\text{O}$$

which on continued heating, loses oxygen to form iodic anhydride:—

$$I_2O_7 \rightarrow I_2O_5 + O_2$$
.

The iodic anhydride itself suffers decomposition into its elements at 300° C., consequently the liberation of ozonised oxygen by decomposition of the crystallised periodic acid only takes place within a somewhat narrow temperature range. Aqueous solutions of the acid and its sodium salt likewise gradually acquire the smell of ozone.

(). Brunck has shown that commercial samples of potassium chlorate liberate ozonised oxygen during thermal decomposition, although purified samples fail to yield any ozone. The yield of ozone is sensibly increased by the addition of manganese dioxide, thus equal weights of manganese dioxide and potassium chlorate liberate 0.3 per cent. of the weight of chlorate employed in the form of ozone. With twentyfive times as much manganese dioxide, over 1.5 per cent. of the weight of chlorate can be recovered in this form. Other oxides, such as those of copper, iron and zinc do not exhibit this behaviour, which appears to be characteristic of mancanese dioxide, although slight activity is noted in the cases of the oxides of nickel and cobalt. This is doubtless associated with the property of forming unstable peroxides, which undergo secondary decomposition, liberating atomic oxygen, which can secondarily react with the molecular form to produce ozone.

In the thermal decomposition of many metallic peroxides the presence of ozone may be detected in the oxygen evolved, the yield of ozone being naturally greater in the case of those peroxides which undergo thermal decomposition at relatively low temperatures, such as silver oxide, yielding oxygen containing 4 to 5 per cent. of ozone. Lead peroxide and mercuric oxide are likewise capable of yielding small quantities of ozone.

If the peroxide of manganese, or cobalt, or nickelic oxide be subjected to thermal decomposition in a current of oxygen, appreciable quantities of ozone are stated to be formed.

All these oxide decompositions, resulting in the formation of small quantities of ozone, may be referred to chemical 34 OZONE

processes of activating atmospheric oxygen, whilst in the case of the decomposition of chlorates and iodic anhydride these salts may be regarded as convenient sources of oxygen.

In the case of the elements of the first group of the periodic table, namely, copper, silver and gold, the sub and normal oxides of copper, Cu₄O, Cu₂O, and CuO, are somewhat too stable, cupric oxide possessing only a small dissociation pressure at very high temperatures. The oxides of both silver and gold, on the other hand, dissociate much more readily, silver oxide possessing a dissociation pressure equal to that of atmospheric oxygen at 250° C. Silver peroxide, Ag₂O₂, readily liberates hydrogen peroxide and oxygen containing ozone when dissolved in acids. Mercuric oxide closely resembles silver oxide in its chemical properties.

The general reactions involved may be expressed by the following sequence of reactions:—

(i)
$$2M + O_2 = 2MO$$
;

(ii)
$$2MO = 2M + 2O$$
;

(iii)
$$20 \geq 0$$
,

(iv)
$$O + O_2 \rightarrow O_3$$
;

in which by the operation of the first two reactions the oxygen molecule is temporarily split up into its atoms, the necessary energy to perform this operation being supplied by heating or cooling the metal to form or decompose the oxide. The atomic oxygen so formed may then instantaneously recombine to form molecular oxygen or combine with molecular oxygen to form ozone.

OZONE PRODUCTION BY AUTOXIDATION.

It had long been known that many substances when exposed to the air undergo a process of slow oxidation.

Exemplifications are found amongst the most diverse types of substances such as the corrosion or rusting of metals, e.g. zinc, lead and iron, of certain non-metallic elements such as sulphur and more especially phosphorus, and in many organic substances, such as benzaldehyde, turpentine, linseed oil and various essential oils, such as oil of cinnamon, lavender or citronella.

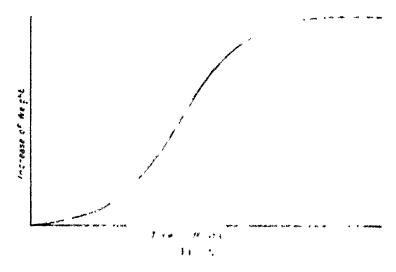
It was formerly thought that these reactions were comparable to the ordinary processes of oxidation or combustion except in so far as the reaction velocity was exceedingly low. In 1858, however, C. F. Schönbein ("J. f. Prakt. Chemie," 73, 99, 1858, et seq., to 1868) opened a new and interesting chapter in the theory of oxidation by showing that in these cases of slow oxidation, for every molecule of oxygen consumed by the substance undergoing oxidation a molecule of oxygen was simultaneously transformed to a more active state. This activated oxygen would then secondarily react to form a fresh series of new substances.

Thus in the presence of oxygen, ozone could be produced; in the presence of water as in the wet oxidation of the metals, an amount of hydrogen peroxide was produced equivalent to the quantity of metal oxidised. In the presence of other oxidisable substances the active oxygen can oxidise them, frequently bringing about oxidations which cannot be accomplished by ordinary atmospheric oxygen; thus indigo is converted into isatin during the autoxidation of palladium hydride or benzaldehyde.

The quantitative relationship between the production of active oxygen and the quantity of substance undergoing the process of slow oxidation was shown by Schönbein to hold in 36 (5765)

the case of the wet exidation of the moral level at turnation of the quantity of hydrogen percends ancal social produced

An interesting confirmation of Schulicia, views was afforded by A. Genthe's nive tight by both his dram of lines of oils ("Zeit, Angew Chem." 19, 2011, 1966. It had been previously shown by Import C. Zeit, Angew Chem." 11, 412, 1898) and Wester ("Chem. Rev. f. fett in Harz." 4, 345, 1899) that the drame of lines double as virtually



a process of atmospheric exidation. Centle examined the reaction velocity of the process of exidation and found that the time-mercase of weight curves for the drying of a thin film of linsord oil exhibited the emoins character of an autocatalytic reaction.

It will be observed that the initial rate of dryings increases somewhat slowly with the time, as, however, the quantity of autocatalyst increases simultaneously the reaction proceeds at an ever-increasing velocity and only begins to sink when

the quantity of oil remaining to be exidised diminishes in amount.

It had therefore to be assumed that in the process of drying, a catalyst was simultaneously formed, thus if a and b be the initial concentrations of the linseed oil and catalyst, then the rate of oxidation of the oil after a time t will be given by the equation: -

$$\frac{dx}{dt} = K(a - x)(b + x).$$

Genthe, in fact, showed by his experiments on reaction velocity that there was a quantitative relationship between the quantity of linseed oil exidised and the quantity of autocatalyst simultaneously produced.

Honzeau (1860), Genthe (loc. cit.), Hazara ("Zeit. Angew. Chem., 1, 312, 1888), Kissling ("Zeit Angew. Chem.," 4, 395, 1891) and Friend ("Proc. Paint and Varnish Soc.," 1914) all showed that the autocatalyst was an unstable peroxide, since it liberated iodine from potassium iodide and showed the other reactions of a peroxide and a similar catalytic acceleration could be produced by the addition of ozone, benzoyl peroxide, oxidised turpentine or ether, to the linseed It is still a matter of uncertainty as to the nature of oil. this catalytic peroxide. Houseau was of the opinion that it was dissolved ozone, whilst other investigators support the theory of an unstable peroxide of linoleic acid, similar in character to benzoyl peroxide. It appears probable that small quantities of ozone can be isolated from turpentine, oil of cinnamon and other essential oils, undergoing atmospheric oxidation, but that most of the activated oxygen is absorbed or combines with part of the substance to form a peroxide.

38 ozoni.

Jorrison and Reicher ("Ber.," 30, 1451, 1897; "Zeit. Angew. Chem.," 22, 6829, and "Chem. Zeit.," 26, 99, 1902) showed that oxone could be formed during the reduction of certain oxidising acids, such as chromic acid, attributed to the intermediary formation of an unstable peroxide with its subsequent decomposition:

$$\operatorname{CrO}_{k} + (\operatorname{COOH})_{k} = \operatorname{H}_{k}O + \frac{O}{O} = \operatorname{Cr} = \frac{O}{O} = O = C$$

Relatively large quantities of ozone, however, are produced in the autoxidation of phosphorus, and in view of the conveniences of this method of preparation the following details may be given: A rapid current of air is passed through a bottle containing sticks of yellow phosphorus, moistened with a dilute sulphuric acid acidified solution of potassium permanganate or bichromate. The reaction proceeds but slowly at 6" C., whilst the optimum temperature is stated to be 24" C. Under reduced pressure the reaction still proceeds at 0°C. As is well known, pure oxygen reacts but slowly with phosphorus except under reduced pressure. A 20 is recent mixture of oxygen in hydrogen is particularly efficacious for the production of ozone, but the phosphorus is liable to become extremely hot, with the attendant risk of explosion. quantities of hydrogen peroxide are simultaneously produced. From time to time the stale phosphorus should be re-fused in order to remove the superficial layer of phosphoric acid which causes a diminution in its activity.

We have already noted that the theory of Brodio, developed by Clausius and van't Hoff, postulating the existence of two forms of oxygen:—

1

was supported by Schönbein as a result of these researches. According to this hypothesis all processes of autoxidation are dual in character, since two substances must simultaneously undergo oxidation. Engler ("Kritische Stüdien über die Autoxydationsvorgänge, Braunschweig," 1903) has attempted to distinguish between these by terming the substance undergoing oxidation the autoxidiser, and the substance simultaneously oxidised the acceptor. Clearly, either the ozonic or antozonic form of active oxygen may react with the autoxidiscr or the acceptor to produce "ozonides" or "antozonides"; thus ozone is an "ozonide," and phosphoric acid the "antozonide" produced in the autoxidation of phosphorus. Van't Hoff (loc. cit.) noted that the presence of excess of "ozonide" prevented the formation of the antozonide, and thus it necessarily followed that the primary reaction, O, \$\preceq \times + \times \text{was reversible in character.} \text{ Since the antozonide, viz. phosphoric acid, is not volatile the escaping ozonic form of active oxygen or ozone should be electrically charged. A search for this electrically charged form of oxygen in air which has been passed over phosphorus has yielded conflicting results. Elster and Geitel ("Phys. Zeit.," 16, 321, 1890; "Wied. Ann.," 39, 457, 1903) noted that air thus treated was electrically conducting (see also Matteuci, "Enc. Brit." VIII, 622, 1855; Naccari, "Atti. della Scienze de Torino," XXV, p. 252; J. Joubert, "Thèse sur la Phosphorescence du Phosphore," 1874; T. Evan, "Phil. Mag.," 5, 38, 512, 1897; J. Chappuis, "Bull. Soc. Chem.," 2, 35, 419, 1881). 40 07081

However, Goekel (* Phys. Zent ," IV, 1903) showed that this conductivity was not due to the presence of ozone which could be absorbed without destroying the conductivity.

Barus ("Washington," 1901). Harms C' Phys. Zent.," IV, 111, 1902), and Bloch C'Ann de Cheme et de Phys." 11, 25, 1905) likewise showed that the conductivity was not due to the presence of ozonic oxygen or charged ionic oxygen, but to oxides of phosphorus collected round char, of maclei, forming aggregates of fairly large dimensions (r = 10.6 cm.), while the actual number of charged gas ions observed fell far short of the stoichiometric ratio, oxygen absorbed—oxygen activated: 1:1, as postulated by the hypothesis. A. Blanc ("C.R.," 95, 2, 1170, 1911) showed the existence of both positive and negative ions, the production of which was accompanied by the formation of white fumes. The production of these gas ions was accelerated by allowing the process of oxidation to take place in an electric field.

K. Przibram ("Akad. Wies. Wien., Ber.," 120, 247, 1912) showed that the charge on each gas ion was approximately 6 × 10 ¹⁰ E.S. units, and that 1 43 × 10 * gins of phosphorus in the form of phosphoric acid was associated with each E.S. unit, and 1/3 × 10 ¹⁵ gins of phosphorus in each particle. A. Blanc ("C.R.," 128, 1492, 1911) claims to have discovered the existence of a radiation emitted during the autoxidation of phosphorus like γ rays, extremely soft and not corpuscular in character. They are easily absorbed by air. E. Hoppe Segler ("Zeit. Physiol. Chem.," 2, 23, 1878), and Baumann, adopted the same hypothesis as Schonbein, but substituted the somewhat less confusing term of "nascent" exygen for Schönbein's "ozone" and "autozone". It is, however,

evident that the case for the existence of charged ions of atomic oxygen of opposite electric sign is not strongly supported by the investigators cited above, although, as we have observed, the existence of uncharged atomic oxygen is a plausible hypothesis.

M. Traube ("Ber.," 15, 663, 1882, and 1471, 1843; "Gesammelte Abhandhingen," Berlin, 1899), A. Bach ("C.R.," 126, 2957, 1897), and C. Engler and V. Wild ("Ber.," 30, 1667, 1897), and others, on the other hand, developed the theory of an intermediate compound.

Thus, according to Traube, the presence of water is necessary for all these processes of slow combustion, a point of view strongly supported by the researches of Mrs. Fulhame ("An Essay on Combustion," London, 1794), B. Baker, H. B. Dixon ("Phil. Trans.," 175, 630, 315, 4795, 1896), and H. E. Armstrong (B.A. Reports, "Proc. Roy. Soc.," 40, 287, 1886); the primary reaction taking place is the formation of an oxide and hydrogen peroxide according to the equation:—

$$M + O_2 + H_2O = MO + H_2O_2$$
.

The formation of Schönbein's ozonides must thus be considered as due to secondary reactions between the hydrogen peroxide and the acceptor, in some cases exceedingly improbable reactions. Thus, it is difficult to imagine the formation of ozone by the action of oxygen in a dilute solution of hydrogen peroxide according to the following equations:—

$$P_2 + O_3 + H_2O = P_3O + H_3O_3$$

 $H_3O_3 + O_3 = H_3O + O_3$

although it is stated that by the distillation of strong solutions of hydrogen peroxide in vacuo ozone can be obtained.

42 OZONE

Bach's modification of the hypothesis embodied the conception of the formation of an unstable intermediary peroxide prior to decomposition into an oxide with simultaneous exidation of the acceptor thus:--

$$M + O_z \sim M - \frac{O}{O}$$

$$M = \frac{O}{O} + A \sim MO + AO$$

Engler and Wild ("Ber." 30, 1669, 1897), and Ostwald ("Zeit. Phys. Chem." 30, 250, 1900) applied Bach's conception of the mechanism of processes of autoxidation to the case under consideration, i.e. the formation of ozone by the autoxidation of phosphorus.

Engler and Wild suggested the following sequence of reactions:

$$2P + O_{x} = P_{x} \left| \frac{O}{O} \right|$$

$$P_{x} \left| \frac{O}{O} + O_{y} = P_{i}O + O_{y},$$

whilst Ostwald suggested that a still higher exidation form of phosphorus was produced as an unstable intermediate product: --

$$2P + 2O_s = \begin{cases} P & O \\ O \\ P & O \end{cases} + P_sO + O_{so}$$

thus giving the stoichiometric ratio, $P:O_a::2:1$ which was actually obtained by van't Hoff.

The fundamental difficulty inherent in the peroxide theory was raised many years ago in a remarkable essay by G. Live. ing ("Chemical Equilibrium, the Result of the Dissipation of Energy," Cambridge, 1885). It is evident that the peroxide formed must be endowed with available energy greater than that possessed by atmospheric oxygen, and it is thus difficult to explain its formation as the result of an exothermic reaction from phosphorus and air. It is usually assumed that the chemical energy of one system is not available for another totally different system, i.e. that the energy liberated during the oxidation of phosphorus is dissipated through the system in the form of heat. Liveing introduced the interesting hypothesis, that in certain cases, the liberated energy was not dissipated in this form, but stored up in one, or at least a very few, neighbouring molecules, which would thus be endowed with a great deal of energy. Thus we can imagine a simple transfer of energy from one set of reacting molecules to another set, molecule to molecule, and thus explain the simultaneous equivalent formation of an endothermic compound, during a strongly exothermic reaction.

CHAPTER IV.

THERMAL PROPERTION

Since the formation of ozoto is a strongly endothermic reaction, we would expect, as pointed out by Nernat C Zeit, Elektrochem.," 9, 891, 1903), that the equilibrium

would shift over from left to right with elevation of the temporature. An approximate idea of the exone concentration in equilibrium, with exygen at various temperatures, can be obtained by two independent methods, from a calculation of the value of K_t the equilibrium constant by means of the Nernst heat theorem, as well as from the observed measurements of the electromotive force of the exone oxygen cell

According to the Nernst heat theorem ("Applications of Thermodynamics to Chemistry," Sillman Lectures, 1906), Grüneisen ("Ann. Phys.," 26, 401, 1912), Pollitzer ("Berichnung Chemischer Affinitäten nach dem Nernstehen Warmetheorem. Ahrens Sammlung Encke," 1912), a simple expression for the equilibrium constant K, in homogeneous gas, reactions can be obtained in terms of known quantities, provided two basic assumptions are made, firstly, that the entropy of a condensed chemically homogeneous system vanishes at the absolute zero, and secondly, that the specific molecular heat of a gas can be approximately evaluated from a simple expression

$$C_p = 35 + 2\beta T_0$$

where C_p is the molecular specific heat and β a constant. Making these two assumptions (and much experimental evidence has been adduced to prove the validity of the Nernst heat theorem), it is easily shown (loc. cit.) that the equilibrium constant can be obtained from the following equation:—

$$\log_{10} K = \frac{Q}{4.571T} + 1.75 \Sigma \nu \log T - \Sigma \nu \frac{\beta T}{4.571} + \Sigma \nu C,$$

where Q is the heat of reaction,

and

$$v_a a + v_b b = v_c c + v_d d$$

$$v = v_{bc} + v_b - v_c - v_{dc}$$

 v_a , v_b , v_c , v_d being the number of molecules of such species, a, b, c, d, reacting, C_a , C_b , C_c , C_d being the so-called chemical constants of each element or compound reacting,

and $\beta = \frac{\sum_{\nu} C_{\nu} - 3.5\nu}{200},$

applying this equation to the case under consideration, viz.:-

$$2O_3 = 3O_2 + 68,000$$
 calories.
 $\Sigma \nu = [2] - [3] = -1.$
 $\Sigma \nu c = (2 \times 3) - (3 \times 2.8) = -2.4.$

Information as to the specific heat of ozone is at present not available, but with Pollitzer, we may assume that its value is not very different from that of the other triatomic gases, such as sulphur dioxide, which has a molecular specific heat of 10.5, then

$$\Sigma \nu \beta = \frac{-(3 \times 7.2) + (2 \times 10.5) + 3.5}{2 \times 300} = 0.005.$$

Hence

$$\log K_{s} = -\frac{68,000}{4.571T} - 1.75 \log T + \frac{0.005T}{4.571} - 2.4.$$

46 ozone

If x be the fraction of oxygen converted into ozone at equilibrium, then since:—

$$K_p = \frac{p^2 O_3}{p^3 O_2} = \frac{x^2}{p}$$

when x is small, and p is the total gas pressure,

$$\log x = -\frac{32,000}{4.571\text{T}} - 0.875 \log \text{T} + 0.0005\text{T} - 1.2 + \frac{1}{2} \log p,$$

from this equation the values of x, and thus the percentage of ozone present in oxygen at equilibrium at various temperatures, can be calculated thus:—

T° centigrade.	P = 1 $100x$	P = 10,000 atmospheres.
1000°	10-8	10-5
2000°	10-5	10-3
3000°	10-3	10 -1

It will be noted that increase of pressure greatly favours high equilibrium amounts of ozone.

Somewhat higher values for the equilibrium amounts at various temperatures are arrived at by means of evaluating the magnitude of the potential difference between the ozone and oxygen electrode (see p. 63).

The potential difference between two platinum electrodes immersed in the same electrolyte, one saturated with oxygen under a pressure π , and the other with ozone at the same temperature and pressure π_1 , is given by the equation:—

$$V = V_{\circ} - \frac{RT}{2F} \log \frac{\pi}{\pi_{1}},$$

where V_o represents the value observed of the potential difference O_2/O_3 , at one atmosphere, under conditions of reversibility.

There exists considerable uncertainty as to the values of V, thus Inther and Inglis ("Zeit. Phys. Chem.," 43, 203, 1903) obtained the value $V_o = -0.736$ volts; Nernst ("Zeit. Elektrochem.," 9, 891, 1903), $V_o = -0.57$; Fischer and Brauner ("Ber.," 39, 3631, 1906) -0.64, and -0.46 volts.

Calculation from the value of K obtained by the Nernst heat theorem as follows, yields the value - 0.83 volts:—

$$\log K_p = -\frac{68,000}{4.571 T} - 1.75 \log T + \frac{0.005 T}{4.571} - 2.4.$$

$$\therefore F_{c.1} = \frac{273 \times 4.571}{4 \times 23,046} 2 \left[\left(+\frac{34,000}{4.571 T} + 0.875 \log T - 0.0005 T + 1.2 \right) \right] = -0.83 \text{ volts.}$$

It is evident that if the pressures of oxygen and ozone are so adjusted that the cell shall have zero E.M.F., this will represent the equilibrium conditions between oxygen and ozone.

or
$$V_{\circ} = \frac{RT}{2F} \log \frac{\pi}{\pi_{1}},$$
 or
$$\log \frac{\pi}{\pi_{1}} = \frac{A}{T},$$
 where A is a constant
$$= \frac{2FV_{\circ}}{R}.$$

The values of the percentage of ozone in equilibrium with exygen under one atmosphere pressure at various temperatures, as calculated from the above equation for the two extreme values of V_{\bullet} , i.e. $V_{\bullet} = -0.83$ volts and $V_{\bullet} = -0.46$ volts, are given in the following columns:—

48 OZONE

Percentagr Ozow,	Equilibrium Temperatuw, V, 083 odt								Equilibrain Temperature. V. 046 roll.			
10					7900			,	٠.	1100		
1					391563					e rai		
0:1					%(30 °					1100		
0.01					1970*					110%r		
0.001					1550"					4		

It will be noted that in this calculation the change in specific heats of the gases with alteration in the temperature have been neglected, consequently the values are probably somewhat too high, and in view of the wide discrepancies between the two values an experimental redetermination of the oxygen ozone electromotive force would be very desirable.

From the foregoing considerations we must conclude that the quantity of ozone in equilibrium with atmospheric oxygen at normal temperature and pressures is scarcely detectable, and that if present in measurable concentrations under these conditions true equilibrium does not obtain. Further appreciable quantities of ozone may be formed at high temperatures and should be capable of detection and estimation.

The estimation of ozone in gases which have been heated up to a high temperature, is somewhat difficult owing to the fact that ozone rapidly undergoes decomposition to its equilibrium concentration during the cooling of the gas mixture. Dewar ("Year Book R.L.," 559, 1887) inferred that ozone had two centres of stability, one above the melting-point of platinum and the other at ordinary temperatures, whilst between these temperatures ozone is decomposed. Chapman and Jones ("Trans. Chem. Soc.," 97, 2463, 1913, and 99, 1811, 1911) showed that at 100 C. nearly 75 per cent. of

the ozone in excess of the almost undetectable equilibrium amount is destroyed in half an hour, whilst at 300°C, it is practically in santaneous.

The explanation of these observations of Dewar is that the velocity of decomposition of ozone from high temperatures down to 100 C, is extremely rapid, whilst below 100° C, the velocity of decomposition becomes markedly slower and the ozone appears to be stable on account of the extremely low velocity of decomposition, the equilibrium being "frozen".

The earlier experiments of Schönbein (Engler, "Hist. Kritic Studien über Ozon," Halle, 1879), Böttger ("Ann. der. Chem.," 125, 34, 1861), Pineus ("Pogg. Ann.," 144, 480, 1871), Strave ("Jahresber, f. Chem.," 199, 1870), and Traube ("Ber.," 18, 1894, 1885), all indicated that small quantities of ozone were formed during the combustion of hydrogen. Similar results were obtained by the combustion of coal gas, notably by Than ("Jour, f. Prakt. Chem.," 2, 1415, 1870), Loew ("Zeit, f. Chem.," 65, 1870), Hosvay ("Bull. Soc. Chem.," 3, 2, 360, 1881), whilst Zenghilis demonstrated the presence of ozone ("Zeit, Phys. Chem.," 46, 1903) in the oxygen which had been raised to a high temperature by the combustion of aluminium powder.

Contemporary with these investigations, others were carried out on the synthesis of ozone by merely heating air or oxygen by means of an independent source of heat, as the objection may be raised to the former experiments that the ozone may have been formed by chemical activity (see Ch. III).

As catalytic agent hot platinum or silver was generally employed, notably by V. der Willigen ("Pogg. Ann.," 98, 511, 1831), Meissner ("Neue Untersuchungen über Elekt.

50 GZONE

Sauerstoff," Gottingen, 1860), Leroux C.C.R.," 50, 691, 1860), Troost and Hautefenille ("C.R.," 84, 946, 1867), Helmhedtz ("Wied. Ann.," 32, 18, 1887), and Elster and Gritel C.W.ed. Ann.," 39, 912, 1890). Troost and Hautefenille her. ed.) detected the presence of ozone in oxygen which tool been heated up to only 1400 C. The oxygen was heated by passage through a porcelain tube maintained at 1400 C. In order to effect the rapid cooling of the gas a water cooled cityer tube passed along the axis of the porcelain tube. Sample red exygen were drawn from the annular space between the porcelain and the silver tubes by aspiration through a small side tube which passed into the silver tube itself.

J. Clements, at Nernst's instigation in 1904 ("Ann. Phys.," 14, 334, 1904), reviewed the whole subject and came to the conclusion that many of the previous observers had instaken oxides of nitrogen or hydrogen perovide for ozone. By the use of Arnold and Mentzel's tetramethyl base paper ("Ber.," 35, 1324, and 2902, 1902), which is dispute the for ozone, Clements showed that ozono could be detected in the hot gases from a Bunsen burner, but only in very small quantities. (Tetramethyl base paper is stated to be sensitive to 0.001 per cent. ozone.)

By the passage of ozonised air containing I per cent, of ozone over a glowing Nernst filament maintained at 1000 C, at various speeds up to 80 cms, per second, he showed that the rate of decomposition of ozone was extremely rapid, I per cent. O₂ sinking to 0001 per cent. in 0007 seconds.

In passing air over a Nernst glower even when heated up to 3000°C., only oxides of nitrogen were obtained, a result which was confirmed by Rossi C Gaz. Chim. Ital., "35, 1, 89,

1905). Clements, however, confirmed the formation of ozone by spark discharge, and Brode ("Zeit. f. Elektrochem.," 11, 754, 1905) observed the formation of ozone in the high voltage are at 4000 °C. Ozone formation in these latter cases may, however, be attributed to the action of ultraviolet light (see p. 79) or electrical ionisation, and not to the result of the establishment of a purely thermal equilibrium.

Fischer and his co-workers Branner ("Ber.," 39, 940, 1906), Marx ("Ber.," 39, 3631, 1906, 40, 443, 1907), and Wolf ("Ber.," 44, 2956, 1911) realised from Troost and Hautofeuille and Clements' experiments that rapid cooling was essential to preserve any ozone which might be formed, from secondary thermal decomposition, during the process of cooling to the point where the reaction of decomposition was negligibly small. They showed by a series of interesting researches that ozone could be formed by thermal methods provided that the right conditions were obtained.

It was shown that ozone could be produced by plunging a jet of burning hydrogen or acetylene into liquid air, the ozone formed by the local heating being thus preserved by rapid cooling.

When liquid oxygen was substituted for liquid air, large quantities of ozone were formed and the liquid rapidly became dark blue in colour, similar to ammoniacal solutions of copper salts. When an electrically heated platinised wire was immersed in liquid oxygen, practically no ozone was formed. This somewhat unexpected result was shown to be due to the fact that the platinum wire in the liquid oxygen underwent dispersion into colloidal particles which catalytically accelerated the decomposition of the ozone. A bright

52 OZONI

platinum wire, protected from dispersion by a coating of the oxides of zirconium and yttrium, gave a uniform yield of ozone. Using a glowing Nernet filament in liquid an and oxygen, ozone was produced and no exidence introgen. The yield of ozone rose steadily with increa ingremperature, the maximum equilibrium amount being 1.5 per cent by weight at an approximate temperature of 2200 °C, a figure which bears a strikingly close agreement to that obtained by calculation from the electrometric force of the exygen exone cell. Taking V. ~ · 0.46 volts, this corresponds to an equilibrium amount of 1.5 per cent, by weight at 2018 °C.

Utilising an are in liquid air a maxture of ozone and introgen peroxide was obtained which frequently exploded when attempts were made to separate the residual oxygen

The maximum yield of ozone obtained by means of a glowing Nernst filament in liquid oxygen was 40 mgms in twenty-five minutes with a current consumption of 0.25 amperes at 100 volts equal to a yield of 3.5 grams of ozone per kilowatt hour.

Fischer having thus demonstrated the thermal production of ozone with the aid of liquid air, proceeded to extend Clements' experiments on the production of ozone by passing air at a high flow rate over a glowing Nernst filament. We have already noted that Clements was not able to detect the thermal synthesis of ozone with air-flows of linear speeds, up to 80 cms. per second. Fischer and Marx, using much higher velocities, showed that ozone was formed under these conditions and obtained a series of interesting results by studying the conditions of oxidation.

When dry air is passed over a glowing Nernst filament two endothermic compounds may be formed, viz. nitric oxide and ozone. If moist air be employed the presence of hydrogen peroxide may likewise be demonstrated. The thermal equilibrium concentrations of nitric oxide, formed according to the reaction

$$N_2 + O_2 \gtrsim 2NO$$
,

have been obtained by Nernst ("Göttingen, Nachricht.," p. 261, 1904) and Jellinek and Finck ("Zeit. Anorg. Chem.," 49, 212, 224, 1906) and are given in the following table:—

emperaturi °C.	e.			Per Cent. Concentration of NO in Air.				
1811							0.35	
2033							0.67	
2580							2.02	
2675							2.35	
3200							5.0	

Jellinek (loc. cit.) likewise calculated the rate of decomposition of nitric oxide to its equilibrium value at various temperatures. Nitric oxide in this respect is markedly different from ozone since it is relatively much more stable at high temperatures; the times for the decomposition of half a given volume of NO to nitrogen and oxygen at atmospheric pressure are as follows:—

Temperatus C.	re.			Time in Minutes to Effect 50 Per Cent. Decomposition.				
900							7.35×10^3	
1100							5.80×10^{2}	
1900							4.43 × 10	

Similar calculations can be made for hydrogen peroxide. We should therefore expect that with relatively low velocities of

54 (6/65)

air-flow over the glowing filment, on'v exide of introgen should be obtained; with higher velocitic machine of ozone and nitric exide, and with very lash velocitic machine of ozone, since the rate of formation of introsec, because of a rate of decomposition is sensibly be then that of ozone. A will be observed from the following frame subtained by 1 cuber and Marx, this theoretical deduction is anaply contained by experiment:

Flow Rate Meters per			Tree to the tre fister.
½ ·용			. **
t. 2			** + + + + + + + + + + + + + + + + + +
teta			() j) to thing
ic,			13) a 104 3 \$61.

At flow rates exceeding 30 metric per second necessity of nitrogen could be detected in the air but one was always present. The yield of coone was influenced both by the temperature of the glowing filment as well as by the linear velocity of the gas flow, as bown in the appended tables:—

Temperature of Nernal Gelouer in "C.	Bengh! Let Can!	New of Fer tens them the gens	Let's 11 Melen Let at Jame 11 Let b. Ho
1172	fi file fil	001 st.	0.4
17/98	FIM KINSO	49 46 × 4	บ ๑๐
11417	£3 €43 3 to	\$6.44 Pag 3	4 ; 4()
1772	ically.	au, a	3 144
1822	KC 43 ' 1 fm	6000.	1 2 5
1140	0.023%	0.1014	11,
1950	(CO21)	0.126	1 50
		-	

•	4		·
Pelority of Air in Milve Per Sec.	Wright O	l'er Cent.	Gms. O _s For Kw. Hr.
	Aic.	Oxygen.	
			4
		800° C.	
30	0.011	0.019	0.23
11	0.010	0.082	0.85
\$17	0.021	0.001	1.15
63	0.019	0.080	1.28
75	0.012	0.052	1.07
		•	i i

In the presence of water vapour, the yields of ozone are considerably lower, and hydrogen peroxide is formed. The influence of the water vapour was likewise investigated by leischer with the following results:--

Water Vapano Pressure or nan. Hy.	Wt, Fer Cont. af O_{d^*}						Wt. Per Cent. H_2O_2 in 10 Litres.			
Ο,				0.0219						
0.00%				0.0176						
5.0 .				0.00205						
100 .				0.00136					0.011	
44.1 .				0.00105					0.081	
149-2 .				0.00076					0.074	

According to this investigator, the function of the water vapour when present in but small quantities is purely catalytic in depressing the yield of ozone by accelerating the normal decomposition according to the equation—

$$2O_s \rightarrow 3O_s$$
.

When present in large quantities a reversible equilibrium obtains as follows:—

$$O_3 + H_2O_3 \rightleftharpoons H_3O + O_3 + 2O.$$

Nernst (loc. cit.) has calculated that the ratio of the equili-

56 OZONE

brium concentrations of O_{μ} and O formed according to the reversible equations

$$O_3 \stackrel{\text{red}}{\sim} O_2 + O_r$$

 $O_2 \stackrel{\text{red}}{\sim} O + O_r$

is as 10²³ to 1 or atomic oxygen is present in almost vanishingly small concentrations; consequently, in the above reaction the yield of ozone and of hydrogen perexide is extremely small. Pischer was thus able to prepare ozone, intric exide, or hydrogen peroxide, all endothermic compounds, from air and water vapour at will by controlling the conditions to us to take advantage of the different rates of formation and decomposition of these substances at definite temperatures.

CHAPTER V.

THE ELECTROLYTIC PREPARATION OF OZONE.

As early as 1801 Cruickshank drew attention to the fact that electrolytic oxygen, generated by the electrolysis of dilute sulphuric acid at insoluble anodes, frequently contained ozone

Schönlein ("Ann. I'hys. Chem.," 50, 616, 1840) showed that the optimum yield of ozone was obtained when the sulphuric acid electrolyte contained 23.5 to 26.9 per cent. of sulphuric acid; solutions of phosphoric acid when submitted to electrolysis likewise yielded small quantities of ozone in the anodic oxygen.

De Marignae ("C.R.," 20, 808, 1845) appears to be the first to point out the necessity of using cool electrolytes for the production of ozone; similar observations were made by Williamson ("Mem. Chem. Soc.," 2, 395, 1845), H. Meidinger ("Ann.," 88, 57, 1853), and Baumert ("Phil. Mag.," 4, 6, 51, 1853).

The next advance to be recorded was the observation of H. Meidinger ("J.C.S.," 7. 151, 1854) that small anodes were essential for the economic production of ozone. With the aid of an electrode only 20 mm. long by 0.5 mm. wide, in a sulphuric acid electrolyte of density 1.9, he obtained 0.3 per cent. ozone in the anodic oxygen.

Soret ("Pogg. Ann.," 92, 504, 1854), showed that the (57)

58 020NI

quantity of ozone liberated in the oxygen was determined by various factors. As electrode material, length platinum, gold or platinum iridium were found most suitable, since other electrode materials, such as elect, black platinum, or oxide anodes, such as lead, iron or manganese, exert a very considerable activity in the catalytic deconquestion of any ozone which might be formed at the surface

The temperature of the sulpharic acide lectrolyte and also of the anode itself plays an important part in obtaining relatively large yields of ozone. Soret (low extroltained the following ozone concentrations when using constant currents and electrolyte composition:

Temperature,	to a the great tracking the free
21 C.	1 1
iv c	.7
6 1:. ,	4 (

De la Coux ("L'Ozone," p. 79) gives the following value, for the volume percentage of ozone liberated in the oxygen at different temperatures:

Electrolyte H₂SO₄: H₂O::1:5

Te	mjær	ature.		V lume lee to me
Room			*	1) 4
5" G C.				1
Ire and s	alı fr	लगताह म	2	

Andrews ("Phil. Trans," 1, 1850), utilising 20°81 per cent. sulphuric acid as electrolyte and a lameli of platinum wires as anode, kept cool during electrolysis by immersion of the cell in ice water, obtained 0.85 per cent ozone. Schöne ("Ber.," 6, 1274, 1873) claimed the production of 3°29 to

8.6 per cent. ozone, and Carius ("Ber.," 174, 1, 1874), 3.44 per cent. of ozone by similar means.

Berthelot in 1878 ("C.R.," 86, 74, 1878) observed the formation both of ozone and hydrogen peroxide in sulphuric and other electrolytes and that high anodic current densities were essential for the production of ozone. The conception of anodic current density as distinct from the utilisation of small anodes marked a fundamental advance in the electrolytic synthesis of ozone.

Persulphuric acid (H₂S₂O₈) is simultaneously produced when very concentrated electrolytes are employed.

The investigations of Berthelot were continued by Richarz ("Wiedemann Annalen.," 24, 183, 1885; 31, 912, 1887), who determined the yields of ozone, persulphuric acid and hydrogen peroxide respectively with various current densities and varying sulphuric acid concentrations at 0° C. It will be noted from the following tables that Richarz confirmed the previous observer's results as to the necessity of high anode current densities and relatively concentrated electrolytes:—

Calendated V of O ₂ Libe during a D		Yield of Oxygen in the Form of:								
Tama. Intres.		()zense Litres		l'ersulphuric Acid. Litres.						
2.1									0.03	
3.71				C-CANDIAN .	,				0.40	
7-47									2.32	
17-12				0.04					8.08	
80.0				0.11					16.25	
45.4				0.26					24.70	
65:7				0.61					89.00	
95-0				1.1					45.60	

G() OZONE

-	Per Cent. Sulphnise Acul.		Yuld of O one.		Yvid of Ler will have deci-	ł.	York of Hudra a no Perceivole.	
					In Terr	۰۰۰,	f Or . wn.	
	10:1 12:08 96:3 19:5 54:7 64:4 67:4 77:6 87:1	And the Control of th	Laties, 0:11 0:18 0:11 0:11 0:15 0:05 0:05 0:07	•	Left (5) (6) (7) (6) (7) (6) (7) (7) (7) (7) (7) (7) (7) (7) (7) (7	1	Later : 61	

McDead ("Trans. Chem See.," 44, 54, 1886) conducted a very thorough investigation into the electrolytic preparation of ozone, he showed the importance of the various factors, viz. acid density, temperature of the solution and current density to which attention had been drawn by previous investigators.

From the following figures the extraordinary good yields obtained by McLeod are evident:

Electrode Material	Ikmsity of Acid	Fer Cent. Or our by Volume,	Current Bened p. Ampos yer by Cm.		
	1		4	Ì	
6 plateingn wires ,	1 1100	1 s 580	"G 71.	1	
1 litte. bong by OOK n	101 1477	167	50 6	ì	
diameter	. 1 11.55	"t te	ž _i ts		
6 idatimina wires .	. (1:	14.7	740	1	
6 inm. long by 0 045 n domester	(0)	or	*£1		

The influence of the acid density on the production of available oxygen in the electrolyte in the form of persulphuric acid and hydrogen peroxide was likewise investigated, the optimum production occurring with an acid density of specific gravity 1.20 with a current density of 50 sinps. per

sq. cm., as is evident from the following figures taken from McLeod's data: —

Current Den dy Amps./Sq.Gm.			Acid Density.				Mals, actine O ₂ Fer 100 Mals, H ₃ evolved,			
54					1:0%			•		11.08.
53					1:10					20.80
54					1-15					25-8
£3					1.40					34
50					1.25					99-9

With the introduction of the ionic theory by Arrhenius and van't Hoff in 1887 a more systematic investigation of the anodic reactions taking place during the electrolysis of dilute sulphuric acid was commenced.

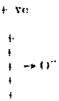
It was shown that if the potential difference between two platinum electrodes in dilute sulphuric acid be gradually raised and the current intensity be plotted against the applied electromotive force a series of breaks occurs, which breaks, on the ionic theory, correspond to different anodic ionic discharges, the discharge of hydrogen being the only cathodic reaction. Careful investigation has shown that the ionic discharges associated with each break in sulphuric acid and electrolyte are as follows:—

P. D.					Anodic Discharge.
1-08					$O'' \rightarrow O_2$
1.07		4			$20H^4 \rightarrow O_2 + H_2O$
1.95		•			$SO_4 " \Rightarrow H_2SO_4 + O_4$
2.50					$HSO_4' \rightarrow (HSO_4)_2$
2.88					$30^{\rm tr} \rightarrow 0_{\rm s}$

In 1889 Nernst, by the introduction of the conception of electrode solution pressure, pointed out the method of determining the influence of the anode potential on the discharge 62 GZGNE

of anions without having to take into account any cathodic reactions.

If a platinum electrode he saturated with oxygen under a definite pressure at a temperature of T, and immersed in a sulphuric acid electrolyte, normal in we peet to its hydrion concentration, electrical equilibrium will finally be arrived at between the oxygen molecules, atoms and tons in the electrode and electrolyte, the electrode becoming positively charged relatively to the solution by the discharge of negatively charged oxygen ions,



and a condition of equilibrium will obtain when the potential difference between solution and electrode becomes sufficiently great to prevent the discharge of any more negative ions.

If V be the electrode-electrolyte potential difference, μO_2 and $\mu O''$ the molecular chemical potentials of the oxygen gas in the electrode and of oxygen ions in the solution, then if we imagine the transfer of a quantity of electricity $\lambda \epsilon$ from electrode to solution, the electrical work will be equal to - V $\delta \epsilon$, the change in molecular chemical potential per molecular potential per molecular of this quantity of electricity is equal to

$$\frac{1/2\mu()^2+\mu()^{\alpha}}{2\epsilon}\delta\epsilon$$

where e is the charge associated with one gram ion of a monovalent element.

If the conditions of reversible equilibrium obtain, then

$$V\delta\epsilon = \frac{\mu O'' - 1/2\mu O_2}{2\epsilon} \delta\epsilon.$$

Now $\mu O_2 \to P(\phi O_2 + R \log \pi O_2)$ for a dilute solution, where ϕ is independent of the concentrations, it being merely a function of the temperature.

similarly
$$\mu()'' = \frac{\mathrm{T}(\phi()'' + \mathrm{R}\log (\mathbb{Q})')}{2\epsilon}.$$

$$\therefore V = \frac{\mathrm{T}\left\{\left(\phi, '' - 1/2\phi(\mathbb{Q}_2)\right\} + \mathrm{R}\log \frac{\mathbb{Q}_n''}{\sqrt{\pi}(\mathbb{Q}_2)}\right\}}{2\epsilon}$$

$$= V_n + \frac{\mathrm{RT}}{2\epsilon}\log \frac{\mathbb{Q}(0'')}{\sqrt{\pi}(\mathbb{Q}_n)}.$$

Further, since in aqueous solutions

$$\begin{split} & \mu \Omega'' + 2\mu \dot{\mathbf{H}} = \mu \mathbf{H}_2 \Omega, \\ \mathbf{V} & \mathbf{V}_a + \frac{\mathbf{RT}}{2\epsilon} \log \frac{1}{\mathbf{C}^2 \dot{\mathbf{H}} \sqrt{\pi(\mathbf{0}_2)^2}} \end{split}$$

which gives an expression for the variation of the oxygen electrode potential, with alteration in the hydrion concentration of the solution and the pressure of the oxygen gas.

The value of V_s is approximately - 1:35 volts, whence the value of the cathode potential for a hydrogen electrode in normal hydrion solution under a pressure of one atmosphere is + 1:08 - 1:35 = -0:27 volts.

If an oxygen electrode be set up against an ozone electrode, the difference in potential between the two electrodes can be calculated in a similar manner and found equal to:—

$$V_a' + \frac{RT}{2\epsilon} \log \frac{\pi O_2}{\pi O_2}$$

Luther and Inglis ("Zeit. f. Physik. Chem.," 43, 203, 1903) first attempted to obtain an approximate value for V. by

64 OZONE

measurement of the potential difference between an oxygen and an ozone charged platinum electrode immersed in dilute sulphurie or nitric acid. They obtained the value:—

$$\mathbf{V}_{\perp}^{+} \leftarrow 0.736$$
 volts.

We have noted that approximately the same value, viz. ... 0.83 volts, can be obtained by calculation from the Nernst heat theorem. Subsequent investigators have found considerably lower values: Nernst (° Zeit. Elektrochem., ° 9, 89, 1903) obtained the value V = 0.57, and Fischer and Branner (° Ber., ° 34, 3631, 1906) the values = 0.64 to = 0.46 volts. It would appear from the experiments of these latter observers on the thermal equilibrium, that the lower value, viz. = 0.50 volts is probably more correct. It is possible that the higher values obtained by the earlier experimenters were occasioned by the presence of exceens O_4 in the excess round the electrode, and a reinvestigation of this electrodic reaction is clearly eminently desirable.

From the above calculation it is evident that an extremely high anode potential is required to remove the formation of ozone, whilst, in order to ensure its stability when produced, both electrode and electrolyte must be kept cold. Fischer, Massenez, and Bendixsohn (* Zeit. Anorg. Chem., * 52, 202, 1907; 11, 229, 1907; 61, 13, 153, 1909), realising these important factors, improved upon McLeod's results by adopting the artifice of water-cooled electrodes, in addition to the supplementary cooling of the electrolyte.

In their earlier experiments, a small platinum tube 6 mm. long was scaled to two terminal glass tubes and served as anode; the tube itself was covered with glass with only a thin strip, 0.4 mm. wide, exposed to the electrolyte.

Cold water was circulated through this anode, and the electrolyte was kept cool by immersion in ice water.

Utilising an anodic current density of 58 amperes per sq. cm., and a sulphuric acid concentration of density 1.075 to 1.10, a yield of 17 per cent. ozone by weight (11.3 per cent. by volume) was obtained in the anodic oxygen.

A glass-covered, rhomboidal, platinum tube was then substituted for the cylindrical one, and one edge, 0.1 mm. in width, was exposed by grinding away the glass. The length of the tube was 11.5 mm., and it was maintained at - 14° C. by circulation of a solution of cold calcium chloride. A yield of 28 per cent. ozone by weight (19 per cent. by volume) was thus obtained. By embedding platinum foil in glass, and exposing one edge only, 0.01 mm. wide, to the electrolyte, slightly lower yields were obtained, viz. 23 per cent. of ozone by weight.

In confirmation of McLeod's results, the optimum concentration of sulphuric acid lay between = 1.075 and 1.10.

They noted that the quantity of ozone produced per kw. hr. rose steadily with continued use of the platinum, which became quite bright and burnished by the gas evolution in course of time.

A yield of 7.1 gms, per kw. hr. was obtained at a potential difference of 7.5 volts, and an anodic current density of 80 amperes per sq. cm. If we calculated the theoretical production of ozone per kw. hr. from its heat of formation, i.e. 34,000 calories, the yield of 7.1 gms. per kw. hr. indicates an

electrical efficiency of only $\frac{7.1}{1200} = 0.6$ per cent.

66 10081

F. Pischer assumed that the principled have of score occurs according to the equation

which ozone is partly decomposed by the establishes with a dithe anode surface

Other, but less efficacions method has been againsted from time to time for raising the anode discharge potential, and thus increasing the yield of econe. It now in and Gardner utilised a saturated solution of potas run permangulate in from 5 to 10 per cent of sulphure acid, and obtained relatively high concentrations of occur, chronic and can likewise be substituted for the permangularity.

St. Educe adopted the somewhat argument method of obtaining a high anode current density, by suploying moistened crystals of phosphoric acid, or caustic potash or soda, as the electrolytes

In this way, the electrolyte was given softies at conductivity for passage of the current, yet at the same time only point contact between the moistened crystals and the anode was ensured

Archibald and von Wartenberg ("Zeit Elektrochem," 17, 812, 1911) pointed out that the low yields of ozone accompanying the electrolytic decomposition of dilute sulphuric acid were probably occasioned by the high degree of anodic polarisation that was produced when operating at high current densities. In agreement with Fischer they considered that the primary formation of ozone takes place according to the equation—

$$30^{\circ} \rightarrow 0. + 60.$$

ut that the subsequent catalytic decomposition of ozone at be electrode surface

$$2O_3 \rightarrow 3O_2$$

ras not the most important factor. It was suggested that re ozone thus formed is further oxidised at the anode—

$$O_3 + O'' \rightarrow 2O_2 + 2\Theta$$
,

insequently, if the anodic polarisation could be diminished it hout alteration of the anodic current density, increased ields of ozone could be obtained, since the secondary oxidaon would be diminished.

A series of experiments were carried out in which an Iternating current was super-imposed on the direct current owing through the cell; this method of reducing the electrode polarisation having been utilised in the Wöhwill prosess for the electrolytic parting of gold and silver, and in the ectrolytic preparation of hydrogen peroxide. As electrodes, nort platinum wires or platinum capillaries cooled with a ter were utilised, as electrolyte sulphuric acid of varying ensity, whilst a direct and alternating current of variable eriodicity was applied simultaneously to the cell.

It was established that the optimum acid density varies ith the area of the electrode and not only with the current insity, more concentrated electrolytes being desirable for g electrodes as indicated by the following figures:—

Area of Electrode in Sq. Cm.	Optimum Acid Density.
0.041	1.34
0.838	1.478

ae yield of ozone was also affected by the periodicity of the

68 GZONI

alternating current, especially with current of low frequency; above 20 periods per second the effect was not a market.

Inract Current.		Alternating Current	Persods per Second	ise fort, ff	
	Angu	7CY.			
0:61	1	030	11	101	
0.61	1	0.50	17	4 30	
0.61		0-140	24	177	

It was noted that the applied potential difference nece sary for the passage of the current rose until the ratio

alternating current exceeded 3, and then rapidly sunk until

this ratio became equal to 6, which was found to be an optimum. The potential difference was found to suk with increasing current density.

Their optimum yield was obtained under the following conditions:--

Electrode area: -0333 sq cm periodicity 18 v per sec.

Temperature: 10° C

Acid density: 1:478

Inrect Alternating Current Amperes.	л О. И.С.	Ancele Gurrent Densety		For Cent, O, by V-lume Calculated on the Direct Current,	
0-25 1-50	ß	075	4	17	

The most important result from a technical point of view was the effect of the alternating current on the potential

difference necessary to effect the passage of this current; in the above case only 2.75 volts being necessary with an anode potential of 0.71 volt as opposed to 7.5 volts required by F. Fischer for direct current. We can calculate from the above data the production of ozone per kw. hr. as follows: 96,540 coulombs or 26.8 ampere hrs. liberate 1 gm. equivalent, or 11.2 litres of oxygen gas. Under the conditions of operation, however, the liberated gas contains 37 per cent. of ozone which would result from the condensation of 55.5 per cent. (37 per cent. + ½ 37 per cent.) of the oxygen, which weighs 4.40 gms. Hence 26.8 ampere hrs. liberated 4.40 gms. of ozone. The potential difference which has to be applied to the cell to effect this liberation is 2.75 volts, thus 4.4 gms. of ozone are produced by the expenditure of energy equal to 26.8×2.75 or 73.7 watt-hrs., representing an output of 59 gms. per kw. hr., or over eight times the yield. yield approximates to those obtained by the method of the silent discharge, and it would appear possible, if larger electrodes, and a cooled electrolyte were employed, to develop this method of producing ozonised oxygen both for strong and weak gas concentrations for the purposes of technical production.

CHAPTER VI.

PRODUCTION BY ULTRA-VIOLET RADIATION.

In 1900, Ph. Lenard ("Ann. der Physik," 1, 480, 1900), utilising a quartz mercury vapour lamp as a source of energy, showed that ultra-violet light of extremely short wave length was an effective agent for ozonising oxygen. Both Lenard and E. Goldstein ("Ber.," 36, 3042, 1913) showed that ultra-violet light in the Schumann portion of the spectrum within the spectral region $\lambda = 120 \mu\mu$ to $\lambda = 180 \mu\mu$ exerted the maximum activity in this respect; Goldstein (loc. cit.) actually obtaining pure liquid ozone by means of a quartz vacuum tube. Regener ("Ann. der Physik," 20, 1033, 1906), who reinvestigated the matter, noticed the interesting fact that although light of wave length $\lambda = 120 \mu\mu$ to $180 \mu\mu$ was a powerful ozonising agent, yet light still in the ultra-violet portion of the spectrum of wave length $\lambda 230 \mu\mu$ to $\lambda = 290 \mu\mu$ (especially $\lambda = 257 \mu\mu$) exerted an equally effective catalytic decomposing effect. Ozone is thus formed by light of short wave length and decomposed again by light of slightly longer wave length. According to E. Warburg the ozonisation effected by ultra violet light likewise increases steadily with the pressure of the gas ("Deut. Phys. Ges. Vehr., 17, 10. 184, 1915).

EFFECT OF RADIATION OF SHORT WAVE LENGTH.

Since marked concentrations of ozone result when oxygen is subjected to irradiation in light of this wave length, it necessarily follows that the energy necessary for the formation of ozone from oxygen is derived from the light, the process of ozone formation being a typical photo-chemical synthesis.

According to Planck's quantum theory ("Vorlesungen über die Warmestrahlung," M. Planck, Leipzig, 1906, pp. 100, et seq.), radiant energy is discrete, and can only be emitted by an oscillator or absorbed by a resonator in definite quanta. The magnitude of the quantum bears a definite relationship to the frequency, of the light $\epsilon = h\nu$, where ϵ is the magnitude of the quantum, ν the light frequency, and h Planck's constant equal to 6.85×10^{-27} erg seconds.

Quanta, or the units of energy, may be emitted or absorbed in single units or in even multiples of that unit at a time. Two hypotheses have been advanced to explain the directional motion of the quanta since it is evidently rectilinear in motion. A. Einstein ("Ann. der Physik," 17, 133, 1905) postulates an entity for the quantum in the form of a light cell which moves uniformly in the direction in which its centres of gravity is projected. Sir J. J. Thomson ("Proc. Phys. Soc.," 14, 540, 1908; "Phil. Mag.," 792, 1913) has advanced the ingenious hypothesis which assumes that the light travels in the wave form as postulated on the old hypothesis, but that these waves are confined to certain directions, being virtually

¹It is, of course, possible, and indeed more probable, to assume that radiant energy appears discrete because matter is discrete, and that the radiation itself is continuous.

kinks in Faraday tubes which project from the point source. A beam of light is thus compared to a bundle of a number of Faraday tubes, and light transmission is effected by transmission of pulses naturally of definite magnitudes, and therefore in quanta along these tubes.

The elements when raised to a high temperature emit light in the form of spectral series. In all elements two distinct types of light emission can usually be observed, namely, band spectra and line spectra. Various investigators, notably H. Delandres ("C.R.," 100, 1256, 1885, et seq.) have shown that the elementary band spectra can be divided into groups related by the expression $\nu = Bn^2 + \beta$, where β and B are constants, and n a series of integers, whilst in each group the frequency of the bands ν_0 are also related by the expression:—

$$\mathbf{v}_0 = \mathbf{A} (m + \mathbf{a})^2 + \mathbf{d},$$

where A, a, d are constants, and m a series of integers. Again, in the line spectra, J. J. Balmer ("Verh. d. Natur. ges. Basel," 2, 648, 750, 1885; "Wied. Ann.," 25, 40, 1885), C. Runge ("B.A. Reports," 576, 1888), F. Paschen ("Ann. der Physik," 27, 537, 1908, 35, 860, 1911), and J. R. Rydberg ("K. Svenska, Vet. Akad. Handl.," 23, 155, 1890) have. shown similar relationships.

From these and other considerations (see J. J. Thomson, "Proc. Roy. Soc.," 14, 540, 1908; "Phil. Mag.," 19, 331, 1910); J. Stark ("Prinzipien der Atomdynamik," Leipzig, 1911) we deduce that a chemical element is not composed of homogeneous atoms or molecules, but that each atom or molecule is composed of at least two parts, one which gives rise to a line spectrum, and the other to a band spectrum

when excited. The light thus emitted is periodic in character, being produced by some form of oscillation or oscillators, each periodic movement corresponding to one series of bands, or lines in the spectrum.

From other considerations, such as the electrical properties and radioactivity of certain elements, the composite nature of the atom receives confirmation.

Sir J. J. Thomson, who first suggested this actual structure for the atoms, although speculations on the electrical nature of matter had long been made for the purpose of calculation, assumed the existence of a relatively large positive nucleus with the negative electrons (or corpuscules) distributed in it. A small positive nucleus with the electrons rotating round it, in fact a small planetary system, is now a common hypothesis. It is at present uncertain whether the inverse square law or some higher power such as the inverse fifth power conditions the rotation of the electrons. Information is also lacking whether the electrons rotate in big or small circles, i.e. whether the plane of their rotation passes through the centre of gravity of the atom or not, and it is also a matter of speculation whether the electrons are point charges, or consist of rings such as are found in the satellites of Saturn.

It can easily be shown (see F. A. Lindemann, "Verh. d. Phys. Ges.," 13, 482, 1911) that the amplitude of the vibrating particle in the oscillator emitting light radiation is of the order 10^{-9} to 10^{-10} cms., or from 10 to 100 times smaller than the actual diameter of an atom; we are therefore forced to the conclusion that the oscillators, both for the band and line spectra emissions, are to be found in the atom itself. Much evidence has been adduced to show that the source of

infra-red radiation is the atom, of the visible light the charged atom, and of the ultra-violet light the electron, the band spectra owing their origin to the oscillations caused by the swing of a valency electron about the positive nucleus.

If we imagine a valency electron circulating in its orbit with a definite and constant momentum, a definite amount of energy E must be supplied to remove the electron from the system. If the electron be nearly but not quite removed from the sphere of action of the atom it will oscillate about its mean position of rotation and emit light. The energy of oscillation must, according to Planck's hypothesis be a multiple of quanta, or:—

 $nh\nu$ where n is a whole number, h Planck's constant, and ν the light frequency.

hence E must be $\geq nh\nu$ to cause deformation and light emission; the smallest value of n is unity, so to cause light emission by deformation of the orbit of a valency electron—

$$E = h\nu$$
,

or ν must be less than $\frac{E}{n}$. It necessarily follows that as E, the energy of deformation, is decreased, the wave length of the light will increase or be shifted towards the infrared portion of the spectrum. The band spectrum of an element thus, according to this view, optically expresses the configuration of the valency electrons in the molecular system.

The relationship between position of the band spectrum and complexity of the molecule in which the valency electron is oscillating, can be clearly shown in the case of oxygen.

Monatomic oxygen, viz. O, has a band spectrum in the region $\lambda = 245~\mu\mu$ to $\lambda = 333~\mu\mu$ (W. Steubing, "Ann. der

Physik," 33, 353, 1913). In diatomic or molecular oxygen, viz. O_2 , the band spectrum is shifted towards the ultra-violet, viz. $\lambda = 120~\mu\mu$ to $\lambda = 190~\mu\mu$, since the energy E, required to remove a valency electron from two positive nuclei, is much greater than is required to remove one of the two valency electrons from the single positive nucleus of the atomic oxygen. In ozone, on the other hand, not only is it evident from its endothermic character, but also from a visual representation of three positive nuclei coupled by valency electrons, that the energy required to remove a valency electron from the ozone molecule will be less than from the molecular form, i.e. the band spectrum will be between the two former. In fact, a strong absorption is noted at $\lambda = 258~\mu\mu$ (W. N. Hartley, "Chem. News," 42, 268, 1888).

The oscillator of the series spectrum, on the other hand (J. Stark, "Die Elektrizität in Gasen," Leipzig, p. 447, 1902), is to be found in the positive ion resulting from the complete removal of a valency electron from an atom or a molecule. The notable experiments of Sir J. J. Thomson ("Phil. Mag.," 13, 561, 1907, 21, 275, 1911, et seq.) on cathode ray analysis have indicated that such ions which have lost or gained a valency electron possesses actual entities, and can be distinguished one from another by their difference in electrical charge; thus in the case of oxygen there have been isolated the charged gas ions:—

as well as oxygen molecules of various charges.

F. Horton ("Phil. Mag.," 22, 214, 1914) has identified as carriers of positive electricity, giving positive band spectra in

oxygen, the following polymers of electric atomic weights 8, 16, 32, 48, 96.

N. Bohr ("Phil. Mag.," 26, 476, 1913) attributes to the oxygen atom a nucleus carrying eight unit position charges with eight electrons, of which only two appear removable by methods at present available.

The Mechanism of Ozone Formation.

We have already noted that the oxygen molecule when subjected to ultra-violet light radiation of the correct frequency for resonance may absorb quanta of energy. Similar conditions obtain for the iodine molecule in the infra-red spectral range and we may regard the primary cleavage to occur in a similar manner, viz.:—

$$I_2 \gtrsim I + I$$

 $O_2 \gtrsim O + O$.

Warburg ("Preuss. Akad. Wiss.," Berlin, 872, 1914) has adopted this hypothesis to explain the mechanism of ozone formation. He assumes that the atomic oxygen resulting from the cleavage of the molecule secondarily reacts either with atomic oxygen to reform molecular oxygen as indicated by the reversibility of the above equation, a point clearly emphasised by Nernst from thermal considerations (see p. 29), or it may react with molecular oxygen to form ozone—

$$O_2 + O = O_3.$$

Warburg's experiments, conducted under pressures of from 30 to 400 kgm. per sq. cm., yielded a photo-chemical efficiency of 55 per cent. at 120 kgm. cm² and 29 per cent. at 300 kgm. cm.², indicating the plausibility of the above hypothesis. Weigert ("Zeit. Wiss. Photochem.," 11, 381, 1912) obtained

a photo-chemical efficiency of 46.0 per cent. and a thermodynamic efficiency of 27.7 per cent.

The reaction is primarily a molecular one and the energy of formation of a gram. mol. of O_3 (34,000 cal.) should have its corresponding photo-chemical equivalent equal, as calculated by Warburg, to $Nh\nu$ where N is the number of molecules per gram. mol. From the relationship

$$Nh\nu = \frac{2.73}{\lambda \text{ in cm}}.$$

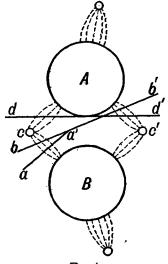
with a value of 34,000 calories for the heat of formation of ozone we obtain $\lambda = 800 \,\mu\mu$, as the critical ozonising wave length, or we must assume that one quantum of $\lambda = 200$ will form four ozone molecules.

Ozone formation may therefore occur without gas ionisation, a fact which was first demonstrated by Lenard and con-

firmed by Ludlam ("Phil Mag.," 23, 757, 1912).

We can easily deduce from our previous considerations on the mechanism of photo-chemical processes in the light of the quantum theory that ionisation of oxygen will be brought about by light of shorter wave length than that required to produce atomic oxygen and hence ozone.

If A, B, represent the two positive nuclei of oxygen atoms in a neutral molecule and c, c',



F1G. 4.

one valency electron of each atom which has come within the attraction (partially saturated) of the positive charge of the

neighbouring atom; the simplest line of cleavage is along α , a', resulting in the formation of an oxygen molecule with one bond as link 0—0, which can then react to form ozone—

$$30-0 \rightarrow 20_3$$
.

This requires the smallest amount of energy, and hence is effected by light of the longest wave length ($> \lambda = 200 \,\mu\mu$). The simplest cleavage into neutral atoms takes place along the line b, b', requiring more energy than is necessary to effect partial unsaturation, and hence shorter wave length light $\lambda = 200 \,\mu\mu$. Cleavage along the line d, d' necessitates the removal of one electron from an oxygen atom and consequent increase of energy or light of a still shorter wave length, ca. $\lambda = 180 \,\mu\mu$ The energy required to move a valency electron which is partially attached to two atoms on to one atom is of the order 1×10^{-12} ergs, to completely remove the electron requires a considerably greater expenditure of energy. A quantum of light energy in the visible or ultra-violet portion of the spectrum is of the order of >3 × 10⁻¹² ergs; thus with very short wave length light electron removal can easily be effected.

Under these conditions we obtain monatomic oxygen ions—

$$O_2 \rightleftharpoons \overset{+}{O} + \overline{O}.$$

Ozone formation may result from this ionisation according to the following reaction:—

$$2O_2 + \ddot{O} + \ddot{O} = 2O_3$$

Light of still shorter wave length will actually remove electrons from the monatomic oxygen ion (Ca. $\lambda = 130 \ \mu\mu$)

which electron may attach itself to the charged - ve residue

provided that it be projected from the original ion with sufficient kinetic energy—

$$\bar{0} + \odot \rightarrow \bar{0}$$

Or again, it may attach itself more easily than as above to a neutral molecule—

$$O_2 + \Theta \rightarrow \bar{O}_2$$

In this way we can imagine the formation of the various charged ions actually observed during irradiation of oxygen by ultra-violet light of short wave lengths within the range $\lambda = 130$ to $200 \ \mu\mu$.

Construction of Apparatus.

(a) Source of Ultra-violet Light.—We have already indicated that for the production of ozone a source of ultra-violet light rich in lines of the Schumann region (below $\lambda = 200$) and if possible free from light of longer wave length, especially in the region $\lambda = 230$ to 290 $\mu\mu$, which exerts a strong catalytic activity in deozonisation.

A glance at the curves representing the distribution of energy over the spectrum radiated from a black body at various temperatures will suffice to indicate that "black body" radiation is unsuitable as an efficient source of Schumann light. In agreement with the theoretical calculations of Wien and Planck the experimental observations of Lummer and Pringsheim ("Ver. d. Deut. Phys. Gesell.," 1, 23, 1899; 2, 163, 1900) have indicated that, with elevation of the temperature of the radiator, the maximum energy emission E_m shifts from the longer to the shorter wave length portion of the spectrum. Even, however, at sun temperature, ca. 5500° C., which temperature can only be approached with difficulty by the utilisation of carbon arcs under high gas

80 ozone

pressures, a black body radiator will have its E position at about $\lambda = 500 \ \mu\mu$, or in the green of the visible spectrum. The fraction of the total energy emitted which will lie in the Schumann region of the spectrum $\lambda 1$ to $200 \ \mu\mu$ will be remarkably small.

We must, therefore, reject black body radiators and fall back on methods of obtaining selective emission and as such light sources we may utilise the arc, spark, or vacuum tube illumination of various elements.

Arc and Spark Light Sources.

Most metals exhibit strong Schumann and ultra-violet light radiation when the arc or spark electric discharge is made to pass between metallic electrodes.

We may argue from the electronic structure of the atom that since the removal of a second electron from an atom which has already lost one, necessitates the supply of a still greater quantity of energy for its removal than the first, and as this energy is supplied in quanta, the value of $h\nu$ must rise with each subsequent removal. Atoms which can loose many electrons without loss of atomic identity will therefore radiate light corresponding to high values of $h\nu$, i.e. of extremely short wave length.

The elements which have been most widely used as sources of ultra violet light are those of aluminium, iron and especially mercury, which can loose as many as eight electrons.

The aluminium ultra-violet spectrum has been investigated, more particularly by Lenard ("Sitz. Heidelberg, Akad. Wiss. Abh.," 31, 1910) and Morris Airy ("Man. Lit. Phil. Soc.," XLIX, 1, 1905), and iron by Lyman ("Astrophys. Jour.," 38, 282, 1913).

Much work has been accomplished on the mercury arc, which is especially rich, both in green, violet, and ultra-violet radiation, most conspicuous where mercury vapour lamps are used as light sources.

The investigations of Tian ("C.R.," 155, 141, 1912) and Lyman ("Astrophys. Jour.," 38, 282, 1913) have shown that "the spectrum is dominated by the broad unsymmetrical line $\lambda = 184.96~\mu\mu$ ". The spark spectrum of mercury is rich in lines, whilst the arc spectrum contains only a few. Other lines in the same series predicted by Paschen have likewise been observed at $\lambda = 140.2~\mu\mu$ and $\lambda = 126.9~\mu\mu$. When viewed through a short column of air the line $\lambda = 184.96~\mu\mu$ is replaced by three groups of faint lines observed by Steubing ("Ann. der Physik," 33, 573, 1910). Ionisation of the mercury atom by collision commences at $\lambda = 253.6~\mu\mu$, equivalent to a fall of potential of the colliding electron of 4.8 volts—A. Lande ("Phys. Zeit.," 15, 793, 1914), J. Franck and G. Hertz ("Deut. Phys. Ges.," 16, 407, 1914).

Vacuum Tube Discharge.

Of the elements investigated by means of the vacuum tube discharge, the remarkable activity of mercury vapour in the emission of light of short wave length has already been discussed, two other substances also exhibit a marked selective emission in the ultra-violet region, namely hydrogen and carbon, the latter usually introduced into the vacuum tube in the form of one of its oxides, carbon monoxide or dioxide. Lyman ("The Spectroscopy of the Extreme Violet," Longmans, 1914) states that hydrogen surpasses all other gases in the wealth and strength of lines in the Schumann region. They extend at pressures of 1 to 5 mm. from

 $\lambda = 90 \ \mu\mu$ to $\lambda = 167.5 \ \mu\mu$, and this light forms one of the most important of all three distinct spectra which the element possesses. St. John ("Astrophys. Jour.," XXV, p. 45, 1907) found hydrogen to emit 250 times as much energy of short wave length as a mercury vapour lamp. There appears to be a distinct gap in light emission within the spectral region $\lambda = 167.5 \ \mu\mu$ to $\lambda = 243.3 \ \mu\mu$.

Delandres ("C.R.," 106, 842, 1888) noted a great number of bands in the ultra-violet spectrum with the rarified exides of carbon in the vacuum tube within the range $\lambda = 130 \ \mu\mu$ and $\lambda = 210 \ \mu\mu$.

When consideration is taken of the difficulties in the operation of an arc lamp with iron or aluminium electrodes, such as the automatic adjustment of the arc gap, the removal of the oxides produced during combustion, if the arc be open, or the volatilisation of the metals on to the walls, if the arc be of the enclosed type, as well as the great thermal effects produced by an arc lamp in continuous operation, which, as we have seen, militates against a high yield of ozone, it will be clear that the mercury vapour lamp operating at low voltages and relatively high internal mercury vapour pressures, or working at high voltages with only a few millimetres pressure of vapour, is the most suitable source of ultra-violet light which, up to the present time, has received systematic investigation.

The utilisation of hydrogen vacuum discharge tubes, however, may possibly receive more attention in the future. since discoloration of the tube walls, so frequently noticed in mercury lamps, would be greatly minimised (see also Lyman, "Astrophys. Jour.," 27, 87, 1908).

(b) Material for Lamp Construction..

The walls of the mercury vapour lamp must be transparent to radiation of this extremely short wave length, in order that ozonisation of the surrounding oxygen may be effected. Ordinary glasses are singularly opaque, thus borosilicate crown-glass, which is the most transparent of the ordinary glasses, passes only 8 per cent. of light of wave length $\lambda = 309 \, \mu\mu$ (Krüss, "Zeit. f. Instrumentkunde," 23, 197, 1903), and is opaque to light below $\lambda = 297 \mu\mu$. Schott of Jena's uviol glass was specially prepared by Zschimmer ("Zeit. f. Instrumentkunde," 23, 360, 1903) for ultra-violet transparency. With a thickness of 1 mm. fifty per cent. transmission of light at $\lambda = 280 \ \mu\mu$ is effected, whilst a uviol microscope cover-slip is still transparent to $\lambda = 248 \mu\mu$. Zschimmer further indicated ("Phys. Zeit.," 8, 611, 1907) that pure boric anhydride and silica are very transparent even below $\lambda = 200 \ \mu\mu$ (and even below $\lambda = 185 \ \mu\mu$), but that the addition of certain salts lessens their transparency. Boric anhydride is slightly inferior to silica, its lower limit of transparency, according to Lyman, being $\lambda = 170$ $\mu\mu$. Fritsch ("Phys. Zeit.," 8, 518, 1907) gives the following composition of a glass extremely transparent down to $\lambda = 185 \ \mu\mu : --$

M. Luckiesh ("J. Franklin Inst.," 186, 111, 1918) claims that a special cobalt-blue glass is more transparent than ordinary glass to ultra-violet. With the exception of Fritsch's borate glass, which does not appear to have received any technical application as yet, extremely pure fused silica is the most suitable material for lamp construction.

Hughes ("Photo Electricity," 1913, p. 137) has shown that fused quartz is still transparent down to $\lambda = 145^{\circ}()$ $\mu\mu$; a thickness of 0.3 mm. will transmit 24 per cent. of $\lambda = 184^{\circ}()$ $\mu\mu$, 36 per cent. of $\lambda = 197$ $\mu\mu$, and 40 per cent. of $\lambda = 200^{\circ}2$ $\mu\mu$.

Mention may be made of the naturally occurring substances, which are even more transparent to ultra-violet light than fused silica, viz. quartz, fluorite, and rock salt. Quartz in very thin laminæ is transparent down to $\lambda = 145$ $\mu\mu$, rock salt to $\lambda = 175$ $\mu\mu$, and fluorite to $\lambda = 123$ $\mu\mu$.

In the Quain apparatus, which is the only form of quartz mercury vapour lamp ozoniser in technical use, the lamp which is of the vacuum type and operated by a coil or magneto, at a terminal potential difference of circa 7000 volts. is inserted in a hollow aluminium tube through which the air or oxygen, undergoing ozonisation by irradiation from the lamp, is passed at a relatively low velocity. No literature has been published dealing with the problem of the influence of gas velocity on ozone concentration and ozone production per minute, but the following considerations will indicate that the optimum conditions will very likely be formed when only a thin film of air passes over the larre at high velocity. Dry and dust-free air is relatively transparent to light above $\lambda = 186 \mu\mu$, but nearly opaque to light below $\lambda = 178 \ \mu\mu$. Lyman ("Astrophys. Jour.," 27, 87, 1908) states that 1 mm. of air will cut off most of the light below $\lambda = 185 \,\mu\mu$, which, as we have seen, is the active light for the production of ozone. Kreusler ("Ann. der Physik," 6, 418. 1901) gives the following figures for the absorption produced by 20.45 cms. of oxygen:—

Light of Wave Length.	Per Cent. Absorption
186	32 ·5
193	6.2
200	negligible

whilst Schumann observed an air film only 4 mm. thick (equal to '8 mm. of oxygen approximately) was sufficient to render all lines below $\lambda = 178~\mu\mu$ extremely faint. With 0.5 mm. of air, light down to $\lambda = 168~\mu\mu$ would be transmitted, and below 0.05 mm. in air thickness, the spectrum stretched considerably below $\lambda = 160~\mu\mu$. It will thus be observed that the ozonising action of ultra-violet light, in so far as it is caused mainly by light of wave length smaller than $\lambda = 200~\mu\mu$ is confined to but a millimetre thickness or so of air.

Lamp Efficiency.

Figures are not available as to the optimum conditions for the production of ultra-violet light from mercury vapour lamps. As is to be expected the ultra-violet light fraction increases with increasing voltage (see A. Tian., "C.R.," 155, 141, 1912).

J. N. Pring ("Proc. Roy. Soc.," 96, 204, 1914) showed that no oxides of nitrogen or hydrogen peroxide were formed during operation and that the average ozone content of the air in the neighbourhood of the lamp was 0.01 per cent. at 760 mm. and 0.0014 per cent. at 30 mm. air pressure. W. Chlopin ("Zeit. Anorg. Chem.," 71, 2198, 1911), on the other hand, detected the presence of both hydrogen peroxide, ozone and nitrous anhydride by exposure for a few minutes of ordinary moist air to the rays of a Westinghouse quartz mercury vapour lamp.

The ultra-violet efficiency of the various types of mercury vapour lamps on the market was examined by C. Fabry and Buisson in 1911 ("C.R.," 153, 93, 1911), who obtained the following results:—

Lamp.				Percentage of Par plied, Itadialed i Lengths belov				
Westingl	ouse						6	
A.E.G.							4.7	
3 +		4					0.85	
Westingh	ouse (li)		•			0.13	

PRODUCTION BY IONIC COLLISION.

In the previous discussion we have noted that molecular cleavage of oxygen into neutral atoms with or without subsequent ionisation may be brought about by absorption of light energy, provided that this latter is of the correct frequency for absorption.

The production of ozone depends primarily on the simplest cleavage, viz:— $O_n \rightarrow O + O.$

with subsequent synthesis of ozone, whilst secondary ozone formation probably results from the combination of charged ions, e.g.:—

$$O_2 + \overset{1}{O} = O_3$$

(see W. W. Strong, "J. Amer. Chem. Soc.," 50, 101, 1913)

The cleavage and ionisation of the oxygen molecule may also be brought about by other means than by the absorption of light quanta, such as by direct impact by a particles or electrons.

Madame Curie noticed that radium salts were effective in ozonising oxygen ("C.R.," 183), a point at first disputed by

Ramsay and Soddy, but finally confirmed by Giesel and Nasini and Levi ("Atti. R. Accad. Lincei," 17, 46, 1908). S. C. Lind ("J. Amer. Chem. Soc.," 47, 397, 1912) and O. Schoner ("C.R.," 159, 423, 1914) showed that the a particles projected from radium azonised oxygen; Lind showed, inter alia, that the number of ozone molecules formed were equal to the number of ions made by the a particles—

$$O_2 \to O + O$$

 $2O_2 + 2O = 2O_3$.

In many of his experiments a slight deficiency in ozone formation was observed from that calculated, but under no circumstances was more ozone than the theoretical obtained. (See also W. Duane, "C.R.," 153, 336, 1911.) It may be noted in passing that similiar results were obtained for hydrogen by W. Duane and Wendt ("Phys. Rev.," 10, 110, 1917), the presence of H₃ being clearly demonstrated. F. Krüger ("Phys. Zeit.," 13, 1040, 1912) obtained ozone by the ionising action of Lenard rays obtained by the projection of cathode rays through an aluminium window and showed, as indicated in the following tables, that more ozone was formed per second than ions in oxygen, the number of molecules of ozone formed approximately more closely to the ionisation of nitrogen under similar conditions:—

No. Ions Prods $O_2 \times 10^{14}$.	iced per Sec. in $N_{\pi} imes 10^{16}$.	No. Mols. O ₃ Produced per Sec. × 10 ¹⁴ .
0.70	oo	7.0
0.56	1.2	1.1
0.41	1.4	1.4
0-21	. 0.2	0.83

In the case of radium, practically all the ozone produced is formed through the agency of the α particles, the β and γ

88 ozone

radiation producing but minor and secondary effects. The energy associated with each group of rays is clearly demonstrated from the following figures ("Phil. Mag.," 22, 567, 1907):—

Heating effect of 1 gm. radium + 110 gms. cal. per hr.

a rays
$$= 103\%$$

 $\beta = \frac{2}{3}$
 $\gamma = \frac{4}{3}$

With Röntgen or X-rays, on the other hand, ionisation is not so marked, since only about 1 atom in 1217 is ionised by the penetration of the rays into a substance.

For ionisation to be effected by collision, the molecule or atom must be struck by the a particle or electron with sufficient energy to discharge a valency from its normal orbit in the atomic sphere. It will thus leave the atom with a certain critical velocity which it would also acquire if it had been acted on by a definite potential difference. We may therefore equate the loss in kinetic energy sustained by the impinging a particle or electron as a result of collision with the molecule and the energy of discharge of the electron.

If m be the mass of the impinging electron, r_q its incident and v_1 final velocity, its loss in knetic energy will be: $1/2m(v_0^2-v_1^2)$ whilst the discharged electron of charge c will possess an energy Ve.

Hence
$$1/2m(r_0^2 - r_1^2) = Vr$$
.

A discharged electron or α particle will thus continue its passage through the gas, causing ionisation by collision on its way until its velocity sinks to the value r_a where

$$1/2mr_a^2 = Vr_a$$

the minimum velocity necessary to cause ionisation by collision. Below this velocity the electron will merely adhere to a neutral molecule to form a negatively charged ion, the a particle will loose its charge to a neutral molecule to form an atom of helium and a negatively charged gas ion, provided that they have not come in contact with the walls of the containing vessel before their journey is completed.

In the case of ionisation by electrons the value of

$$\frac{e}{m}$$
 = 1.77 × 107,
∴ V 2.82 × 10 ¹⁶ v^2
or $v \propto \sqrt{V}$.

In the following table are given the electron velocities in cms, per second and the potential difference in volts required to bring them to rest:—

v.
59×10^7
1.88 × 10*
0.595×10^{9}
1°88 × 10°
5°95 × 10°
18 8 × 10°
27×10^{9}

For the minimum velocity required for an electron to cause ionisation of an oxygen molecule by collision Franck and Hertz ("Verh. d. Deut. Phys. Ges.," XV, 34, 1913) found the value 150 × 10⁸ cms. per second corresponding to a fall of 90 volts.

This value is in extremely good agreement with that calculated from the critical wave length requisite for ionisation by absorption of ultra-violet light quanta. It is evident that

the requisite energy equal to Vc can be supplied by the kinetic energy lost by an impinging electron, i.e. $1/2mv^2$, or by the absorption of a light quantum hv thus—

$$Ve = 1/2m \cdot v^2 \cdot hv$$
.

Taking $\lambda + 135~\mu\mu$ we obtain the value 9:20 volts for the value of V determined in this manner. A value of 8:6 volts being obtained by Compton ("19rys. Rev.," 8, 412, 1916), by calculation of the work necessary to remove a valency electron from an atom possessing Bohr's hypothetical structure.

Quantitative agreement between the yield of ozone calculated and that actually obtained has, as has already been mentioned, been shown to hold for the case of ozonisation by a particle discharge by Lind. Cases of remisation and exenisation by electron emission have given more variable results. This is in part due to the great velocity and relatively small size of the electrons which can pass through a vessel containing gas and come to rest on the walls without having made a great number of collisions, thus the major part of its kinetic energy is still retained when it emerges from the gas and strikes the walls. Again, it appears that every collision which an electron makes with a molecule of oxygen, with sufficient energy to dissociate the molecule, is not always effective in doing so. According to P. Kirkby (" Proc. Roy. Soc.," 85, 151, 1911), only 50 per cent. of such collisions are effective. The yield of ozone by electron collision in oxygen, therefore, usually falls far short of the theoretical quantity.

CHAPTER VII.

PRODUCTION BY MEANS OF THE SILENT ELECTRIC DISCHARGE.

The formation of ozone by the action of the silent discharge on air 18 the only process of ozone production which has received considerable technical development and a great number of ozonisers of various types and designs have been incorporated in installations for the economic manufacture of ozone and ozonised air.

It may be stated at the outset that we do not possess sufficient information about the mechanism of the silent discharge to put forward a satisfactory explanation as to the modus operandi of a "Siemens tube," nor can it be said that the design and construction of ozonisers is on a scientific basis, since, with the exception of a few generalisations based on experiment and a few suggestions based upon somewhat unsatisfactory and frequently incomparable theories, ozonisers have been built on the rule of thumb and hit-or-miss principle.

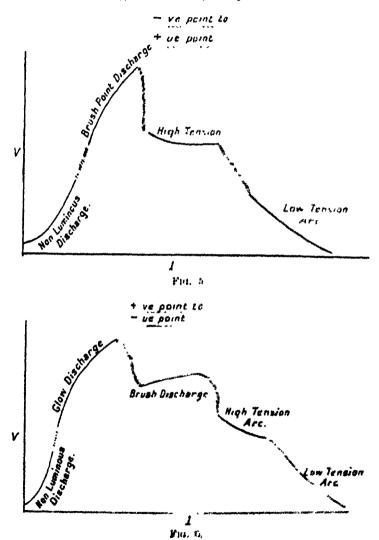
The following considerations, however, will indicate in some measure the intricacy of the problem:—

If the potential difference between a point and a plate separated by a few millimetres of air space from it be gradually raised, the current potential difference curves be plotted, and they will be found to possess certain characteristic features for both direct and alternating currents. The V. i characteristic curves for point plate and plate discharges have been obtained with great accuracy by Toepler ("Drud.

(91)

Ann., 7, 477, 1902) and Brion (* Zert. Elektrochem., 14, 245, 1906) for direct currents, and by Crump and Hoyle (* Electrochem. Ind., 7, 74, 1909) for alternating currents.

The following indicate the series of changes in the character of the discharge obtained by Toepler:



If a very small potential difference be applied between a negative point and positive plate, a small amount will flow, the current being carried entirely by the negative ions present in the gas; the i, V curve will then follow Ohm's law until the rate of removal of gas ions by the electric current becomes equal to the rate of supply, when the so-called saturation current is arrived at, which is independent of the applied potential difference.

As the P.D. is gradually raised, negative electrons are discharged from the point and participate in carrying off the current. The area around the point now becomes luminous, which luminosity extends towards the plate with increasing P.D., the discharge becoming a typical brush accompanied by a slight crackling noise. At this point positive gas ions, produced at the anode by detachment of an electron from a gas molecule through collision with an electron travelling at high speed, will also augment the current capacity of the system.

The resistance of the air circuit now falls quite rapidly owing to increase in conductivity by collision between electrons and the gas molecules and the brush discharge is converted into a high tension are discharge. During the high tension are discharge, the cathode gets extremely hot owing to hombardment by positive ions and the thermionic emission of electrons as well as particles of vaporised electrode material charged positively commences, resulting in a still greater increase in conductivity; the high tension are is therefore not stable but is transformed into the more usual low tension are. For the production of ozone ~ the electrically stable part of the discharge only, viz. the

non-luminous, the glow, and the brush discharge, come under consideration, since, as we have already had occusion to observe, the high thermal effects associated with both the high and low tension are discharges are more than sufficient to mask any electronic formation of ozone.

We have noted that the transformation of the silent discharge into the high tension are discharge occurs after the whole inter-electrode space has been filled with the discharge glow, which makes its first appearance in the so-called corona light. The nature of this luminescence remot clearly understood; that it is a function of the compacition of the past is shown by the experiments of E. Riesenfeld (** Ze.a. Elektrochom., "17, 725, 1911), who noted that the discharge is park in nitrogen, blue in hydrogen, white in chlorine, "like the combustion of iron wire in exygen," and greenish ldue in exygen.

Sir J. J. Thomson ("Conduction of Electricity through Gases," 1906, pp. 478-512) has shown that at the moment when both anode and cathode glow make their appearance there is a very great increase in conductivity of the gas space, and advanced the hypothesis that just prior to the appearance of the glow discharge the atoms have acquired internal energy by collision with electrons and by absorption of soft Röntgen rays, generated by adhisions of electrons with other atoms, until it has nearly approached the critical value at which the atom becomes unstable and luminous, that ionisation precedes the luminous discharge was clearly indicated by D. Mackenzie ("Phys. Rev.," 5, 294, 1915).

According to K. Nesturch ("Phil. Mag.," 30, 244, 1915) there always exists a definite ratio between the amount of

radiation and the number of gas ions formed by such collision.

Sir J. J. Thomson and R. Threlfall ("Proc. Roy. Soc.," 40, 340, 1886) clearly showed that ozone formation in the silent discharge tube was associated with the production of a luminous glow, whilst a similar conclusion was arrived at by E. Warburg ("Ann. der I'hysik," 17, 1, 1905), who advanced the hypothesis that ozone is only produced by electrons with sufficient kinetic energy to cause themselves to become luminous.

The view that the corona and brush discharges are at least in part due to ionisation by collision is supported by a series of experiments which have been made on the corona "pressure" phenomenon by S. P. Faruweld, J. Kunz, and especially Townsend and E. Warner ("Phys. Rev.," 8, 285, 1916). It is evident that if the molecules break up into ions as a result of ionic collision an increase of pressure should result. In an enclosed gas space subjected to the brush discharge, this pressure increase has actually been noted, and when corrected for the unavoidable temperature increase the following relationship was found to hold good:—

where V is the applied voltage, i the corona current, v_n the volume of the gas subjected to the silent discharge.

In oxygen, however, there is scarcely any increase in pressure, due to the formation of ozone; in other words, the ozone formation is strictly proportional to the ionisation.

It would therefore appear that only a relatively small portion of the discharge is effective in the production of ozone and that the optimum results are to be obtained when 96 OZONI:

the ozoniser is so operated that the luminosity of the silent discharge glow is at a maximum.

Many conflicting statements have been published relative to the yield of azone per kilowatt hear advantable in azonisers: on analysis these are found to be due to the fact that many investigators have ignored the primary consideration affecting the production of azone by this means, viz. the relationship between ozone production per kilowatt hour and the concentration of the ozone. It is evident that if a definite volume of air be subjected to the adent electric discharge, the azone concentration in that air will rise to a certain definite value. C, the "limiting" concentration. When this concentration is reached, the rate of formation of even $\frac{d\phi_2}{dt}$ will be equal to its rate of destruction by thermal, catalytic and other effects, Thus, in the enclosed volume of air, the apparent ozone production per kilowatt hour will be zero whilst the actual production will be $\frac{d\sigma_2}{dt}$. As a first approximation it may be taken that the rate of catalytic decising ation is proportional to the concentration of exone or $\frac{da_i}{dt} = KC_i$, thus the energy required to produce strong concentrations of ozone in a stream of gas will be a great deal more than is necessary to produce the same amount of evone in a very dilute state

As clearly pointed out by Allmand C' The Principles of Applied Electro-Chemistry"), the duty of an exemiser cannot be obtained without a knowledge of the following data:

- (1) The limiting yield, or the yield per ampere hour at zero concentration.
 - (2) The maximum concentration of ozone oldainable.

(3) The rate of variation of the yield with the concentration.

INFLUENCE OF CURRENT ON YIELD OF OZONE.

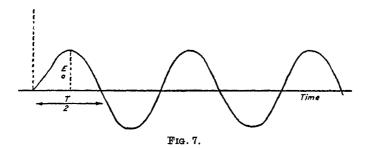
Owing to the difficulties inherent in the construction of high tension (4000, 10,000 volts) generators the current for ozone installations is usually derived from static transformers.

The static transformer may operate either on alternating current or on direct current with a suitable interrupter in the primary circuit.

(1) Static Transformer with Alternating Current Generator.

If a conductor such as a piece of wire describe simple harmonic motion in front of the pole of a magnet as is obtained in the rotation of an armature between the poles of a magnet, a current varying in intensity from moment to moment will be induced in the conductor.

Both E.M.F. and current time curves will follow those of the sine or cosine curve.



The E.M.F. at any time t being given by the relationship

$$\mathbf{E} = \mathbf{E}_{\circ} \cos \frac{2\pi t}{T}$$

the current in a similar manner by $i = i_{\bullet} \times \sin \frac{2\pi t}{T}$.

98 OZONL

If the circuit were entirely non-inductive, the volt-ampere curves would naturally be superimpered, since at any time the current flowing, would, in accordance with Ohm's law, be strictly proportional to the applied U.M.F. In actual practice self-induction is always present, being defined as the value of the integral—

$$I_{I} = \iint_{-r}^{coxedl\ dl} dt$$

where Adl dl' in the current circuit

The product Li may be termed the electrical momentum acquired by the current in the circuit, and Ohin' law has to be modified to include the rate of change of electrical momentum as well as the instantaneous current

$$d\binom{\operatorname{La}}{dt} = \operatorname{E} \cos \frac{2\pi t}{\operatorname{T}} = \operatorname{Ri},$$

or

$$\frac{di}{dt} + \frac{R}{1J} = \frac{E}{IJ} \cos \frac{2\pi t}{T}.$$

The solution of this equation is given by

$$\frac{1}{\sqrt{10^2 + \left(\frac{2\pi t}{T} - \sigma\right)}}$$

$$\frac{1}{\sqrt{10^2 + \left(\frac{2\pi}{T}\right)^2} L^2}$$

$$a = \tan^{-1} \frac{2\pi L}{100^2}$$

where

There is therefore a lag between the current and E.M.F. curves, and the maximum value of the current never exceeds

$$\frac{E}{\sqrt{R^2+\left(rac{2\pi}{T}
ight)^2L^2}}$$
 where the expression under the square root

the "impedance" takes the place of 14.

Several generalisations which have an important bearing on ozoniser designs follow from these considerations.

Firstly, large currents cannot be obtained in systems of high inductances, and with increasing values of the periodicity $\binom{1}{\mathbf{T}}$ the inductance term becomes the only one of significance in the resistance of circuit.

For high frequencies $\frac{2\pi t \Gamma_{\mu}}{T}$ will be large, consequently augmenting tan a, making a the angle of lag approximately equal to $\frac{\pi}{2}$.

$$\therefore i = \frac{\mathrm{E}_{\pi} \sin \frac{2\pi t}{\mathrm{T}}}{\sqrt{\mathrm{R}^3 + \left(\frac{2\pi}{\mathrm{T}}\right)^2 \mathrm{L}^2}},$$

or when $\cos\frac{2\pi t}{T} > 0$, $\sin\frac{2\pi t}{T} = 1$, the E.M.P. will therefore

be at a maximum when the current is zero and vice versus

The Wattage consumption E.i. will be equal to

$$\frac{E_{a}^{2} \cos \frac{2\pi t}{\Psi} \cos \left(\frac{2\pi t}{\Psi} - a\right)}{\sqrt{R^{2} + L^{2} \left(\frac{2\pi}{\Psi}\right)^{2}}} = o \text{ when } a \text{ is } \frac{\pi}{2}t$$

OF

$$\frac{\frac{1}{2}E_{e}^{2}\cos a}{\sqrt{R^{2}+L^{2}\!\binom{2\pi}{T}^{2}}} \text{ for small values of } a = \frac{\frac{1}{2}E_{e}^{2}R}{R^{2}+\binom{2\pi}{T}^{2}L^{2}}.$$

For R = o or a there is therefore no energy consumption, whilst for some intermediate value there is a maximum energy consumption.

For
$$\frac{R}{R^2 + {2\pi \choose T}}$$
 to be a minimum

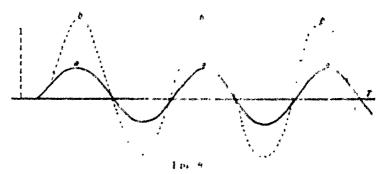
$$\mathbb{R}^2$$
 must equal $\left(\frac{2\pi}{4}\right)^2 \mathbb{L}^7$ or $\mathbb{R} = \frac{2!\pi 1}{4!}$

If a condenser of capacity C be placed in circuit with the secondary system we can in a similar in once obtain the expression for the relationship between the varying pedential difference and the charge on the plate.

$$\mathbf{Q} = \frac{\mathbf{E} \left(\cos \frac{2\pi t}{\mathbf{q}^*} - a\right)}{\sqrt{\left(\frac{2\pi}{\mathbf{q}^*}\right)^2 \mathbf{R} + \left(\frac{1}{\mathbf{t}^*} - \frac{2\pi}{\mathbf{q}^*} \mathbf{I}_t\right)^2}}$$

By suitable adjustment of the condenser, to making $C = \frac{T}{2\pi L^2}$ we can get larger amounts through the circuit for a given applied potential difference than if the circuit were closed by a wire.

According to Kabakjian (" Phys. Rev." 31, 117, 1910) the limiting yield of ozone increases with decreasing capacity,



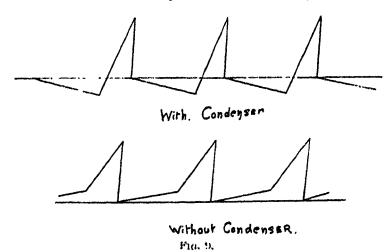
whilst the efficiency of ozone production at a definite concentration decreases with decreasing capacity

So far we have assumed that the resistance it of the cir-

the conductivity of the air gap in the discharge apparatus varies with the current. Large currents cause the gap to become more conducting, permitting under a constant applied E.M.F. still higher currents to pass, ending finally in spark and are discharges. The sinnous character of the curve will thus be altered, the maxima a_i a being increased for this reason to higher values b, b.

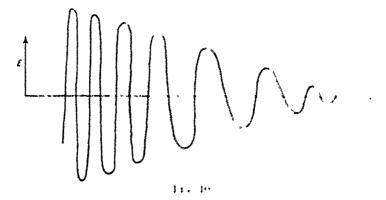
(2) Direct Current with Interrupter.

Small coils with magnetic or larger induction apparatus, with increury or Wehnelt type of make and break on the primary, also yield a periodic current which, however, no longer possesses the sinuous character of the alternating current machine, but consists of a number of periodic current makes and breaks as is depicted in the following curves:—



It will be noted that under both conditions of operation there exists a great danger of the spark discharge taking 102 070N)

place at the point of optimum current flow, which practically coincides with the period of maximum conductivity of the gas. The spark discharge itself is oscillatory in character having a period $T=2\pi \sqrt{LC}$ and will present a curve of the following form:—



According to the investigations of Kaleikpan C Phys. Rev.," 31, 117, 1910) the bruch discharge it all may under conditions of high rates of discharge assume the conflictory character of the spark discharge.

(a) Influence on Voltage on O one Yield. Chases of Etude sur l'Ozone, C.R.V.," 135, 1902; claims I that there was for a fixed air gap in a given ozone er a practically linear relationship between the ozone yield per ampère hom and the potential difference between the electrodes. Later experiments have shown that Chassy a conclusions were not entirely correct. E. Warburg ("Ann. der Physik," 13, 461, 1901) showed that provided that the potential difference applied was sufficient to maintain a uniform glow at the point of the voltage as is shown by the following figures.

Current 1×10^{-6} .	Voltage of Point.				Gms. Ozone per Coulom			
57 .		. 4,200				.0375		
57·5 .		. 9,880				· 0 386		
57·2 .		, 11,700				·038 7		

A. W. Gray ("Ann. der Physik," 13, 477, 1904), utilising a standard Siemens ozoniser, likewise found that the yield per coulomb was constant and independent of the voltage provided that uniform illumination was maintained in the discharge space.

Kabakjian ("Phys. Rev.," V, 31, 17, 1910) found that the Ozone output per coulomb rapidly rose with the voltage until a potential difference of 2,700 volts with a 1 mm. air gap and 3,200 volts with a 2 mm. air gap was reached after which no further increase was noted. At these voltages presumably "saturation" of the field with the brush discharge was just effected.

Influence of Current Density.

With a constant regime established in the working of an ozoniser the quantity of ozone produced per coulomb is practically constant, for a point discharge on the other hand, the yield per coulomb varies with the current flowing, as is shown from the following figures obtained by Warburg:—

P	ositive Poi	rt.		Point and e Plate.	Negative Point and Positive Cylinder.		
Voltage.	Current 1 × 10 · 6.	Grammes O ₃ per Coulomb.	Cwrrent 1 × 10-8.	Grammes O _s per Coulomb.	Current 1 × 10 · 5.	Grammes On per Coulomb.	
8,420 10,400 12,000	28·8 57·2 94·2	0·0172 0·0600 0·0630	17·4 25·1 57·2	0·0489 0·0459 0·0875	29·1 94·2	0·0481 0·0386 0·0370	

104 одобр

The variation in these figures is attributed by Warlarg to the alteration in the volume of the corona glow in the discharge space under the varying voltage. In a Some notype of ozoniser operating under the equinous conditions, he obtained a value of 0.260 gms, per confound, a frame confirmed by A. W. Gray ("Ann. der Physik," 13, 177, 1901).

These figures show some light on the mechan, an of exone formation. Since, as can be shown by electrostic decomposition or by measurement of the charge of the electron, together with the number of medecule in a grain molecule, 96,540 coulombs are associated with one a privalent of a substance, it measurably follows that if the ex-me were produced by some form of electrolytic action in the pro-pace, a limit is set to the quantity of exone electrical per coulomb.

We may, of course, make various as uniptical as to the magnitude of the electronic transfer associated with the formation of a molecule of ozone, but it will be evident that the maximum yield for the min mum transfer will be obtained on the assumption of the following possible equence of reactions:

$$0, *20 \sim 0 *0$$

$$0, *0 \sim 0,$$

i.e. one molecule of ozone would be formed for each electron transferred. Forty-eight gine of ozone should therefore be formed for a current consumption of 96,540 coulombs, or 0.0005 gins, per coulomb. It is exident that the quantities of ozone actually produced per coulomb exceed the amount some 520 times, even though these conditions represent those most favourable to ozone formation by electronic transfer.

We are forced to the conclusion, assuming the accuracy of Warburg and Gray's experimental data, that most of the ozone is of secondary origin and is produced by collision between electrons both primary and secondary and gas molecules.

Krüger and Moeller ("Nernst Festschrift," 240, 1912) have suggested that one electron may liberate, in the case of the positive point discharge, seventeen secondary electrons, and for a silent discharge in metallic tubes 287 secondary electrons, which would necessitate velocities produced by applied voltages of approximately 100 and 50,000 volts respectively.

Influence of Wave Form.

The hypothesis advanced from the previous considerations that ozone formation is produced by inter-molecular and electronic collision, and is not a phase of gaseous electrolysis between the electrodes, is supported by a consideration of the effect of the wave form on the ozone yield. A. Vosmaer ("Ozone," Constable, 1916, p. 70) states, "a very peaked wave form would cause a greater distance between regular working tension and ordinary maximum tension and thus facilitate the brush discharge. On the other hand a flattened curve would give more available energy in the domain of working and would give a better output of ozone . . . there is not so much difference in wave form to be of any importance." It is clear that this investigator does not consider wave form of great importance and his views have been supported by many other observers. Those, however, who have had occasion to make use of the oscillograph and thus have been able to plot the wave form with accuracy have noticed

100 02081.

that the wave form does have an important bearing on the yield of ozone. Among it the more important investigations published, may be mentioned those of O. Frishlich & Elektrotech. Zeitschrift," 12, 340, 1901). E. Warburg and Lotthauser ("Ami, der Physik," 4, 28, 17, 1909), and G. Lochner ("Zeit, Elektrochem." 17, 414, 1911; 21, 309, 1915).

The following is a brief summary of the more important conclusions:

The ozone yield per contornle row cat first rapidly with the periodicity of the alternating current and the reafter more slowly. Up to 500 periods have actually been employed in technical installations. It is evident from a consideration of the form of the sine curve that an increasing periodicity increases the steepness of the curve, i.e. high periodicity ensures a large value for the rate of alteration of the current flow $\frac{\partial r}{\partial t}$. A high periodicity likewise lowers the minimum potential difference to produce a silent discharge across a fixed interpolar space (E. Riesenfeld, "Nernot Fest christ," 574, 1912.

More ozone is produced for contemb with a periodically broken direct current than with an alternatings or out of the same current strength and periodicity. A planes at the typical wave forms for these two types of current flow will suffice to indicate that in the former case the $\frac{dr}{dt}$ values are much larger than in the symmetric alternating currents. A further advantage of the direct current is that for the same effective potential difference a larger current can be passed through the silent discharge tube with a consequent increase in ozone production.

l'uschin and Kauchtschev ("J. Russ. Phys. Chem. Soc.," 46, 576, 1914) have likewise shown that the yield of ozone increases with the frequency, but that the optimum frequency was dependent on the applied voltage as indicated by the following figures:—

Per iodicit	y.				A	ggel	ial Volta	gc.
1240							6500	
950							7000	
660							8000	

For a constant air-flow an increase in periodicity above these limits decreases the output of ozone, whilst an increasing air-flow displaces the maximum towards increasing frequencies.

In a general way it is not difficult to offer an explanation of the increase in yield of ozone per coulomb with rapid alteration of the current flow or increasing tension of a current impulse, if we regard the formation of ozone due to electronic and molecular collisions.

At any given instant we may regard the current flow as constant; then proceeding from the negative to the positive electrode there will be a stream of electrons which, in their passage through the gas space will ionise part of the gas therein. The effect of the electron stream on the oxygen fraction of the gas is three-fold:—

(a) A splitting of the molecule into two neutral atoms by direct impact—

$$()_{2} : = () + ().$$

As we have seen it is by this disruption that ozone is chiefly formed in ultra-violet light.

(b) An ionisation of the molecule or atom by impact—

108 OZON1

$$O \times O$$
, $f \in C$

the positive ions so formed which may be at one or e-usist of molecule clusters (we have already in heated that evidence for clusters up to O, in complexity is at hand, this probably represents the extreme upper hint, a large chi tera casily break down again). The atoms or medecules with one or two positive charges naturally proceed in the revers direction to the stream of electrons and by import and combination with them neutralisation to atom, and indecalar groups is once more effected.

(c) An ionization of the molecule or atom by impact and adherence of the electron.

The electron having spent most of its kinetic energy with which it left the electrode or dislective, may, on contact with a neutral atom or inclosule, not proceed with one transport detach a valency electron frequency orbit of rotation and may actually adhere to the system it stake forming a negatively charged atom or inclosule.

Oppositely charged atoms and molecules may then react to form ozone

$$O_2 + O' + O_3$$

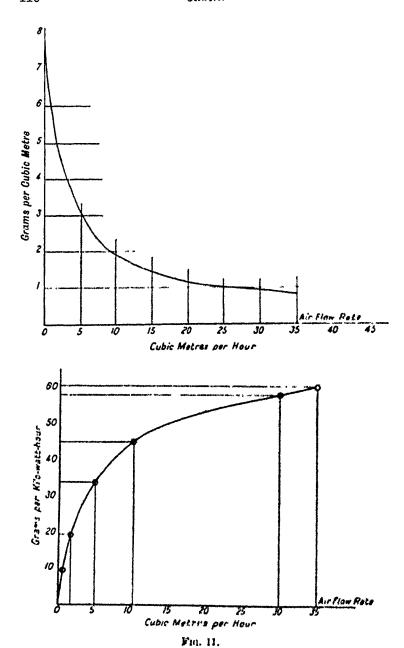
If the current flux be subject to violent changes then the stream density of both electrons and gas molecules will not be constant, but will proceed by a serie cof irregular spasmodic bursts of varying velocities, thus greatly enhancing the possibilities of collision.

Influence of Gas I'low and Composition.

We have already referred to the fact that the output of an ozoniser is governed by the concentration of the ozone formed during the discharge, since for high concentrations the rate of deoxonisation is increased and the apparent yield of ozone per kw. hr. decreased. In the curves on next page are shown the relationships obtained between yield and concentration by utilising a standard Siemens and Halske industrial ozoniser (Erlwin, "Zeit. f. Sauerstoff and Stickstoff," e, 143, 1911).

Warburg and Leithauser ("Drud. Ann.," 28, 1, 1908) made a very extensive series of experiments on both glass and metallic ozonisers to determine the influence of the ozone concentration derived upon the yield. Their results are tabulated in the following columns:—

Type of Ozomser.	Distance between Ricelrules 11s Cms.	Voltage.	Feriod- sorty.	Атүнгөя.	Cos 0.	Am How Conce tion	r for ontra- s of . yer bio	Limi Yield Gms.[Amp. Ilr.	Concen- tration
wa							•		
Glass " Motal "	0·51 1·40 1·40 8·72 2·26 4·66 2·26	8,050 10,080 16,900 17,500 10,800 13,900 9,480 12,800	50 50 50 50 50 50 100	0·182 0·102 0·193 0·160 0·182 0·169 0·304 0·280	0·185 0·314 0·243 0·415 0·481 0·450 0·451	52·8 51·1 72·2 58·3 75·7 54·0	41:0 55:1 56:1 78:4 62:4 81:4 63:0	45:5 56:8 60:1 82:6 68:4 88:3 69:0	8·5
(* **	2·26 4·66	9,840 12,100	510 510	1·58 1·19	0.587 0.704	57·1 88·0	88-0 06-0	71-9 74-7	18·8 11·4



It will be noticed that the conditions most favourable for the economic production of ozone obtain with low concentrations of ozone or relatively high flow rate of air. High air flow rates likewise serve to keep the ozoniser cool, an importtant consideration since the catalytic decomposition of ozone is considerably accelerated by high temperatures.

For technical operations the air-flow rates are accordingly adjusted as to give the minimum concentration of ozone which will prove effective for the process under consideration; for under these conditions, although more energy must be expended for pumping air, yet a very considerable economy is effected in the ozone production.

The concentrations of ozone and the yields obtainable per kw. hr. are higher in oxygen than in air, but the employment of oxygen instead of air does not prove to be economical in practice, although concentrations up to 150 gms. per cubic metre, or nearly three times the maximum concentration attainable with air, can be carried out.

The yield, however, does not increase indefinitely with the oxygen pressure, thus, II. von Wartenberg and L. Max ("Zeit. f. Elektrochem.," 14, 879, 1913), operating with an ozoniser constructed to withstand high pressures with an interpolar space of from 2 to 6 mm. and a current of 1 milliampere at 23,000 volts and 50 periods, obtained the maximum ozone concentration and ozone yield per watt-second at 0.5 to 1 atmosphere. Pressures up to 5 atmospheres were reached during the course of their experiments.

It will be noted that 60 gms, of O₃ in air, and 180 gms. of ozone in oxygen per kw. hr. represent the best results yet obtained with ozonisers operating under the optimum

conditions. Taking 34,000 calories as the heat of formation of ozone, this represents a theoretical yield of 12 kgms, per kw. hr., or industrial ozonisers have an efficiency of only 5 per cent in air or 15 per cent, in oxygen.

Air suitable for ozonisation should be free from dust. which favours the passage of sparks, and from certain gascons impurities such as exides of nitrogen, chlorine, and more especially water vapour. All three gases appear to exert a distinct inhibiting effect on the formation of ozone, in addition to a deozonising action, which is especially marked in the case of chlorine and nitrogen dioxide. The function of these gases as catalytic decomisers will be referred to later. The inhibiting action, which is most marked in the care of water vapour, has been attributed to the formation of mist. which serve as nuclei for the condensation of the gas ions. Under these conditions of condensation, the velocity of the ions is naturally reduced and their power of icaniang or breaking down a molecule into atoms is correspondingly lowered. Undried air at ordinary temperatures having a water vapour pressure of ca. 7mm H₂O has a limiting yield of ozone which is only 60 to 70 per cent, of the air when dry; in the presence of moisture likewise the formation of oxides of nitrogen, due to the thermal effects of sparking as well as the possible interaction of ozone with some form of active nitrogen produced in the spark discharge, is usually occasioned. T. Lowry ("J.C.S.," 101, 1152, 1912), in an mteresting research on the effect of the silent and spark discharges on air, showed that in dry air oxides of nitrogen were not formed under the experimental conditions by passage through the ozoniser or the spark discharge gaps.

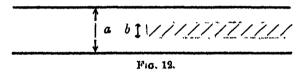
passed, however, through both in series, or when the air currents subjected to each discharge were mixed, oxides of nitrogen were produced.

Lowry came to the conclusion that in the spark discharge an active variety of nitrogen was formed which was easily exidised by ezone.

DIELECTRIC MATERIAL.

We have already noted that the yield of ozone per kw. hr. at a definite concentration increases with the increase in capacity of the ozoniser, but that the limiting yield decreases. In addition it must be remembered that extreme variation in the size of the air gap or interpolar free space is not permissible, since too small a gap will permit the passage of sparks and possible arcing with minute variations in the applied voltage, whilst with a large interpolar free space the luminous discharge, on which the formation of ozone appears to be largely dependent, will not fill or "saturate" the field. It is evident that the use of dielectric material other than air, by which alterations in the capacity and interpolar distances can readily be made, offers the designers of ozonisers a very considerable latitude in these factors.

For the purposes of calculation we may take a simple plate form of ozoniser and consider the effect of inserting a plate of dielectric material in the air space between the two metallic electrodes.



114 OZONE

If the two plates are charged with a quantity of electricity of surface density σ , the attraction, at a point I' situate in one plate, by the other plate which is separated from it by the interpolar distance (a) is—

From this area (a) is
$$F = \int_{a}^{a} \frac{2\pi r dr \sigma \cos \theta}{a^{2} \sec^{2} \theta} = \int_{-\frac{\pi}{2}}^{\frac{\pi}{2}} \frac{2\pi R \tan \theta \sigma Q \sec^{2} \theta d\theta}{a^{2} \sec^{2} \theta}$$

$$= \int_{-\frac{\pi}{2}}^{\frac{\pi}{2}} 2\pi \sigma \sin \theta = 2\pi \sigma.$$

At a point between the two plates the attraction due to each plate is $2\pi\sigma$, thus, with a positive charge on one plate and a negative charge on the other, $F = 4\pi\sigma$.

If the potential difference be V, and the total charge Q, then $\frac{V}{a} = 4\pi\sigma = \frac{4\pi Q}{A}$, A being the area of each plate, or the capacity $= \frac{Q}{V} = \frac{A}{4\pi a}$,

if we neglect the irregular distribution of the stream lines near the edges of the plates.

On the insertion of a piece of plate glass of thickness h between the plates, the equivalent air thickness is h, where K is the specific inductive capacity of the glass, hence the new capacity will be augmented to $\frac{Q}{V} = \frac{A}{4\pi \left(a + \frac{b}{V}\right)}$ and

the interpolar distance of air space reduced to a h liy this means we have augmented the capacity and decreased the interpolar distance of the ozoniser, and thus increased its efficiency; at the same time the tendency to sparking and rupture of the gap between the electrodes is diminished, since the mechanical force per unit area is likewise reduced, and

the possibility of the flow of currents of high densities naturally excluded.

The following are the approximate values of the specific inductive capacities of the more common dielectric materials, dry air being taken as unity:—

Materra	ıl.					ĸ.
Paraffin v	vax					2.3
Rosin						2.6
Ebonite						3.2
Sulphur						3.8
Glass						6 to 7

The choice of dielectric material is naturally limited, since it has to withstand both high temperatures and the destructive oxidising action of the ozone. Amongst those which have been suggested may be mentioned: shellac, mica, quartz, glass, and artificial insulators formed by condensation of phenol and formaldehyde, the so-called Baekelites; glass, however, is the only material which has received extended technical application.

The effect of insertion of a solid dielectric in the interpolar space is, however, not so simple as indicated by the above considerations, since like other materials, not only are they imperfect insulators, but many of them possess the interesting property of acquiring residual charges. We may regard the dielectric medium to consist of a number of conducting particles embedded in an insulating material, the fraction being smaller in the case of the more perfect insulators. If this fraction be denoted by u, then the specific inductive capacity can be calculated approximately from the relationship:—

$$K = \frac{1 + 2n}{1 - n}$$

u being determined from the molecular specific volume $\frac{u}{d}$.

When a strip of dielectric material is charged up to a high potential, after discharge it will be found to acquire a small charge on standing, which is often sufficiently great to raise the potential of the dielectric up to 300 volts. This property of acquiring a residual charge is only possessed by those bodies which possess the property of exhibiting elastic after-effects, it is never shown by simple substances, but only by mixtures such as the glasses; thus xylene and paraftin oil alone do not show this effect, but on mixing the two, the residual charge is apparent. One of the constituents must also possess a certain amount of electrical conductivity.

It is interesting to note that Riesenfeld ("Neit. Elektrochem.," 725, 1911) failed to obtain a brush discharge with pure quartz glass, although such discharges are readily obtained with all forms of glass which may contain quite large percentages of silica, attributable to the slight electrical conductivity of the glass, and its possession of a residual charge.

Two other important properties of dielectric materials must be briefly alluded to, namely, the alteration in conductivity with elevation of the temperature, and the modification which the dielectric undergoes when subjected to electrical stress.

It is well known that the conductivity of glass at even slightly elevated temperatures rapidly increases. Mond and Langer and Huber have actually used solid glasses as electrolytes at temperatures between 200° and 500° C. Local

overheating at one point in the dielectric, due to a slight irregularity in the current flow, will thus cause an increase of conductivity at this point, with a corresponding augmentation of the current. Pusion and finally perforation of the glass results. It is for this reason that porcelains, which possess temperature coefficients even higher than those of the glasses, are unsuitable for dielectric material in ozonisers.

Kerr noted that the optical properties of dielectrics were considerably modified by the application of electric stresses. These modifications are influenced by the period of time for which the stress has been applied, thus Fleming (see "Amer. Suppl.," 45, 1912) showed that the conductivity of a dielectric varied with the frequency of the applied alternating current, and Lipp ("Hochspanning Technik") found that the applied voltages necessary for perforation of thin sheets of dielectric material varied with the period to which the dielectric material had been subjected to the electrical stress. The perforating potentials for the usual dielectric materials are approximately as follows:—

Material.							Perfe in	orating Potentials Kil <mark>ov</mark> olts per Cm.	1
Mica .								600 to 750	
Micanlto								400 ,, 500	
Porculain								100	
Glass .								75 300	
Load glass								1000	
Air (" Ams	duzzl	N. C	lmor	ıta,"	3, 51	, 19	912)	-	
		700	O vol	ts po	r 1.	s ar	n.		
		97,00	ю,	**	184	, ز			
	1	100,00	ю,	. ,,	14		•		

The potential difference necessary for discharge between two conductors in air varies with the size and shape of the 118 ozone

conductor, point discharge taking place much more readily than discharge across plane surfaces. The following figures (Abraham and Villard, "Physical Constants," 1910) indicate the potential difference required to cause a 30 mm, spark to strike between two spherical electrodes of varying radius:

Radius zu Mu.	Potenti d Infformer				
a (Plane)	FA'30kt				
300	Hb.100				
100	81,100				
tiO	200,000				
O (prájet)	.007,68.				

The relationship between the potential difference and the striking distance, is also not a simple one, as indicated from the experimentally derived figures for spherical electrodes 1 cm. in radius.

Distance in Cons.	Kilorelta		
0.06	27		
0.10	41		
0.40	13.0		
0.20	13e6		

For very small interpolar distances, say 1 to 50 $\mu\mu_i$ the voltage necessary is independent of the distance and equal to about 350 volts (E. Williams, "Phys. Chem.," 31, 216, 1910).

O. Hoveda ("Phys. Rev." 34, 25, 1912) gives the following relationship for point to plane discharges:

$$V = a - \frac{b}{c + \sqrt{D}}$$

where a, b, c, are constants, and D is the interpolar distance.

The use of minute points corrugated or roughened metal electrodes in industrial ozonisers is very frequent, since, as we have seen, the presence of points facilitates the electrical discharge.

L. Décombe ("Jour. de Physique," 2, 181, 1912) has attempted to calculate the energy dissipated in a condenser when connected to an alternating current source; he shows that the energy absorbed, i.e. $V\delta q$ (where V is the applied E.M.F. and q the charge on the condenser), can be expressed in the form:—

$$V\delta m + R_{a}\delta V$$
.

where m is the polarisation and R, a constant, this is equivalent to the dissipated energy:—

$$= \int_{0}^{T} \nabla \delta m = \int_{0}^{T} V \left(\frac{\delta m}{dt} \right)^{2} dt,$$

or the dissipated energy is proportional to the square of the polarisation current and independent of the periodicity. V. Ehrlich and E. Russ ("Zeit. Elektrochem.," 19, 330, 1913), as a result of an investigation on the measurement of the electrical quantities in a Siemens ozone tube, showed that the ionisation or polarisation current and applied potential were always in phase, and that the potential difference across the gas gap was a direct measure of the energy.

Chassy ("Jonr. de Physique," 2, 876, 1912), on the other hand, showed that the energy absorbed per second by a gas under alternating fields, varied as the charge Q and not as the square of the charge, as in metallic conductors.

An increase in conductivity of the solid dielectric is also to be expected from its exposure to the ultra-violet light generated by the brush discharge in the interpolar air gap. A. Goldmann ("Ann. der Physik," 36, 3584, 1911) has shown that solid dielectrics exhibit both an increase in conductivity and a negative discharge of electrons similar to the Hallwachs effect in metals when subjected to ultra-violet

120 OZONE

irradiation; the conductivity of sulphur is said to increase 1500 times when thus illuminated.

Types of Industrial Oronisers.

Industrial ozonisers may be grouped into two distinct types: those in which the silent discharge passes across the air gap without the interposition of any solid dielectric, and those in which one or both of the electrodes are protected by some suitable dielectric material, usually glass.

Non-dielectric Ozonisers.

Several attempts have been made to produce an ozoniser without any dielectric and although large units on various systems have been constructed from time to time, their efficiency has usually been extremely low and at the present time all industrial ozonisers contain dielectric material.

Schneller, Wisse and Sloen, in 1894, were the first to construct large ozonisers without a dielectric. One discharging surface consisted of a sheet of platinum gauze to provide a great number of small points some 30 nm. from the other surface formed of perforated metal sheet, the air current being forced through the perforations in the sheet. The two electrodes were cylindrical in shape and were mounted in glass tubes. The operating voltage was at first 15,000, which was subsequently raised to 50,000. To avoid the formation of an arc discharge, which in the absence of any dielectric between the electrodes would be attended with disastrous effects, a high resistance was inserted in series with the ozoniser.

These investigators found much difficulty in the construction of a resistance suitable for the purpose. It was necessary to obtain a suitable resistance of 1.5 megohms, capable of carrying 0.01 ampere; moist unglazed porcelain and glass tubes containing 80 per cent. glycerine were found most suitable. Vosmaer ("Ozone," p. 94) showed that sparking and areing could not be avoided even with this artifice, and that the external resistance served to increase the capacity of the circuit rather than the resistance.

Slate was found to be more suitable than either glycerine or moist unglazed porcelain, which rapidly lost its humidity and suffered an increase in resistance.


Patin's ozoniser followed a similar construction; refrigeration of the air prior to ozonisation was employed to increase the yield, and a number of small metallic perforated prisms enclosed in a single unit comprised the electrodes in lieu of the perforated plates and gauzes in Schneller's apparatus.

Various improvements in design of this type of ozoniser were introduced by Tindal in 1894 and more especially by De Frisc in 1904. De Frisc's plant was actually employed for a short period in the sterilisation of water on a large scale at the Saint-Maur Water Works at Paris, but the dielectric Siemens-Halske ozoniser was subsequently installed and adopted as proving itself more economical in operation.

Tindal employed Schneller's method of augmenting the capacity of the system by the insertion of liquid resistances in series with the ozoniser. The ozoniser consisted essentially of a system of compartments separated by perforated metal plates, containing alternately a set of electrodes and a water-cooling device.

122 ozosa:

The perforated metal plates attached to the cooling tubes served as one set of electrodes of the azoniser and fine gauze as the other set.

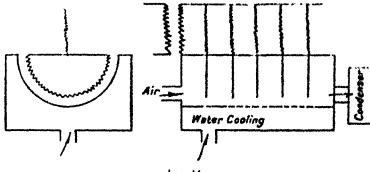


Fut. 14.

The water was maintained in active enculation to angment the cooling.

Do Prise likewise adopted Tindal's arrangement of alternating exemisation and refrigeration, but adopted a different arrangement for the distribution of the electrodes.

These consisted essentially of a series of crescent-shaped discs mounted in parallel each with its own liquid inductive capacity in a water-cooled metallic trough which served as the other electrode.



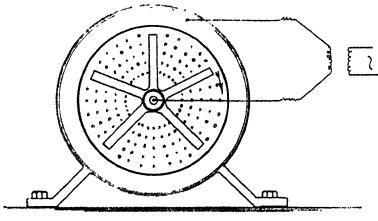
140, 11,

Each disc was furnished with a number of minute points to facilitate the discharge.

These ozonisers were in successful operation with voltages up to 10,000, although an applied voltage of from 15,000 to 20,000 was usually employed.

It possessed distinct advantages over Tindal's apparatus in that the distance between the electrodes could be reduced very considerably without risk of arcing, thus increasing the efficiency of the apparatus.

Various types of mechanical ozonisers operating without the interposition of any dielectric have been constructed from time to time, the most successful being that of Otto.



Pio. 15.

The frequent occurrence of arcing in non-dielectric ozonisers as well as the necessity for obtaining a very small polar distance between the electrodes for efficient working, led Otto to construct an ozoniser in which by the rotation of one electrode the polar distance was always varying, so that if for any accidental cause an arc should be formed at one

124 OZONE

point, it would speedily be broken again by the subsequent increase in the arc gap. A diagram of an improved form of Otto ozoniser is shown above. One electrode, which is fixed, consists essentially of an aluminium disc, studded with a great number of small points, the rotor being a metallic disc segmented with insulating material. Up to 80,000 volts have been employed on these machines.

None of these ozonisers have proved sufficiently economical or reliable for industrial operations in which, at the present time, ozonisers containing one or more dielectrics are practically universally employed.

Ozonisers Containing a Dielectrie.

Tubular Ozonisers. The present construction of serviceable apparatus for the production of ozone by means of the silent discharge has developed from the simplest forms of ozone tubes constructed by von Siemens, in 1857, in Germany, by Brodie in England, and Berthelot in France.

Siemens' first ozoniser consisted essentially of two coaxial glass tubes, the outer coated externally and the inner internally with tin-foil, the air being passed through the annular space. Brodie substituted water as electrode material in the place of tin-foil, and Berthelot used sulphuric and

These ozonisers thus contained two dielectric plates covering each electrode, and in practice gave serviceable and uniform results.

Brodie's and Berthelot's system gives somewhat better results than that of Siemens', since it is a simple matter in these forms to arrange for efficient cooling of the electrodes and interpolar space. When oxygen is employed instead of air, a 10 per cent. ozone concentration can easily be obtained at room temperature and over 20 per cent. at -25° C.

Yet another type of apparatus was introduced by Dr. Oudin and Andréoli in 1893. As one electrode a simple form of glass vacuum tube was used, electrical connection being furnished by means of a scaled-in platinum wire, which in Andréoli's apparatus ran through the whole length of the tube. The second electrode consisted of a series of equally spaced indented steel rings, surrounding the vacuum tube, or a copper spiral coiled in the form of a helix round the tube; the whole unit being inserted in a glass tube through which the current of air was passed. Gaiffe and E. Chatelain at a later date modified Oudin and Andréoli's apparatus by substituting a second annular vacuum tube in place of the steel or copper electrode by the former investigators.

Small types of Oudin and Andréoli's machines were at one time popular for medical work but have not been developed for industrial purposes.

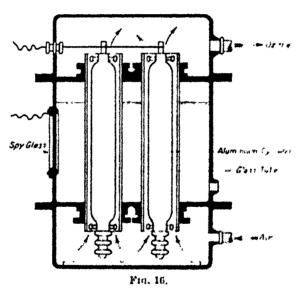
The Siemens type of ozoniser was developed by Fröhlich and Erlwein, of Siemens and Halske, to its present form, which has proved to be eminently suitable for industrial purposes.

The tubular form of the earlier form of apparatus was preserved, but various modifications were made in the disposition of the electrodes.

For the internal tin-foil coated glass tube, a cylindrical aluminium tube was substituted, maintained in position in the outer tube (of glass), and separated from it by 1.5 mm. by means of three ebonite spring plungers. As the other

126 gzgni:

electrode, Brodie's idea of using water was adopted and provision was made for circulation to ensure cooling, the castiron frame containing the ozoniser and water cooling being carefully earthed. The smallest technical unit contains two ozone tubes, the largest eight in the same water-cooling frame, which is provided with a glass inspection plate. The operating voltage varies between 4000 and 10,000 volts.



We have already discussed the results obtained by Erlwein with this type of apparatus and will refer to the technical applications in a subsequent section.

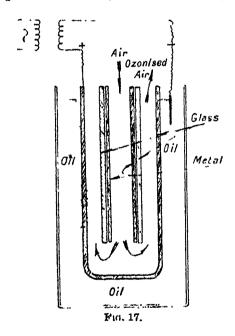
A similar type of apparatus has been developed by the General Electric Company, but the somewhat cheaper and equally efficient enamelled iron has been substituted for the aluminium.

The Westinghouse Company in the Gerard ozoniser sub-

stitute oil for water as the external electrode, and utilise, as in the early Brodic tube, a double dielectric system.

According to the investigations of Vosmaer, the economical production of high concentrations of ozone is realisable in this type of apparatus.

Various other forms of tubular ozonisers have been the subject of patent literature, a few of which, such as the



Elworthy, Yarnold and Gaiffe, have been sporadically developed for a short time by small companies, only to sink again into oblivion. In Europe the only representation of this type of ozoniser which may be said to have established its footing industrially is that of Siemens and Halske.

Plate Type Ozonisers.—In the tubular type of ozoniser, owing to the disposition of the electrodes, it would appear

that the use of cooling water is essential in order to keep the interpolar space and the inner electrode relatively coal, which, as we have seen, is one of the most important factors in the economic production of ozone. Since the thermal radiation obtainable from two parallel plates is much greater than in the tulular form, where the radiation is practically confined to the interpolar area and to the external surface of one electroile, the provision of cooling water is not examinal for efficient operation. Although latter results are old sinable in well-designed ozonisers, where water cooling a used in addition to the cooling effected by the air passage, yet with air-cooled plute ozonisers of the proper design and with the enhanced capital and running costs entailed in watercooling devices, the cost of ozone production by either method is approximately equal. Nevertheless, in those cases, usually exceptional, where high ozone concentrations or low air current velocities are required, provision for water would appear desirable. Modern plate form ezonisers have consequently developed on these two distinct lines, these in which air cooling only is utilised and those in which supplementary water cooling is made use of.

Air-cooled Plate Ozonisers. The earlier ozonisers of this type, such as those of Villon and Genin of Prépaignet, and an experimental one of Otto's, were not a success, since it was found impossible to prevent a very considerable rise in temperature during continuous operation, resulting in a serious loss of efficiency.

The first technical ozoniser which showed promise was that of Andréoli, and possessed the great merits of simplicity of construction and uniformity in operation. Audréoli's ozoniser consisted of a series of serrated aluminium plates separated from each other by a sheet of glass, ca. 2 mm. thick, and an air gap. Each plate had an area of 30.5×30.5 cms., and possessed 17,760 points formed by indentation of the serrations. These units were mounted in a wooden box; provision was made for possible expansion and contraction, and various artifices were devised to ensure the plates being inserted quite parallel with each other.

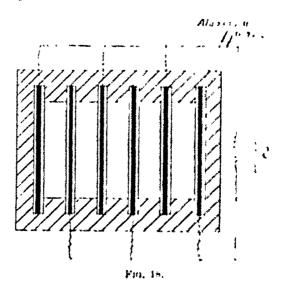
With an eight-plate ozoniser, operating with a voltage as low as 3,300 volts, an energy consumption of 550 watts could easily be maintained, producing ca. 60 to 100 gms. of ozone per kw. hr., naturally at very low concentrations. In his later models Andréoli likewise introduced water cooling, and could consequently elevate to applied voltage from 3,300 to 10,000, without any undue rise in temperature.

Experimental ozonisers of similar construction have been designed by Vohr and Vosmaer but do not appear to have been developed for industrial purposes. The only air-cooled type plate ozoniser which appears to have outgrown the experimental state, and to be actually employed in the various industries, is that of the Ozonair Company.

This ozoniser is extremely simple in construction and efficient in operation. The electrodic discharge through the glass dielectric plates and air gap is facilitated by employing flat sheets of metallic aluminium alloy gauze as electrode material; this possesses the dual advantage of an even distribution of points over the whole electrode area, and of being practically resistant to corrosion or tarnishing. Cooling is effected by the air current and concentrations up to 3, and, for short periods, even 4 gms. of ozone per cubic metre may be

130 OZONI

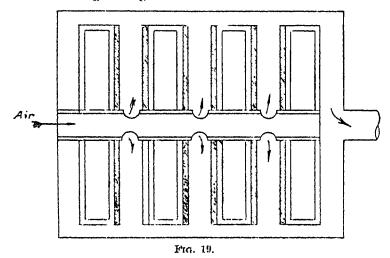
obtained under conditions of actual operation without undue obvation of the temperature. The operating voltage is usually 5000 at periodicities varying from 25 to 100. To is have shown that at a concentration of 2 gms, per cubic metre the output may exceed 100 gms, per kw, hr.



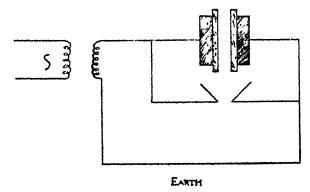
Water-Cooled Plate Ozomers. This type of ezomeer was developed chiefly by the early investigations of Otto, and subsequently by those of Mariner and Abraham; as a result the Otto Mariner Abraham Ozoniser was constructed, which has found a by no means insignificant number of industrial applications, especially in France.

The unit consists of a pair of hollow disc electrodes with perfectly plain faces which are protected by plates of the dielectric, in this case glass, some 2 mm, thick. The interpolar air space through which the air flows in a radial direction varies from 1-3 to 1-8 mm, in width. Each electrode

is cooled by running water, a broken fall providing against short circuiting through the earth.



The outer casing is made of earthenware, the air being forced in at one end and emerging after ozonisation at the other.



Fra. 20.

The ozoniser operates successfully at a voltage of 30,000 to 40,000 volts, although voltages much lower than this can naturally be employed, 12,000 being quite normal.

132 62000

Otto introduced for these machines a simple form of electric safety valvo consisting of two horns haped electroles, separated by a variable air gap and placed in series with the ozoniser.

An accidental rise in the operating voltage would cause a discharge to take place across the air gap when suitably adjusted, and thus obviate any localedown in the dislectric plates of the ozoniser.

Labille suggested the use of mica as a dobetric in place of glass plate in ozonisers of this type, but in practice, coming to the disintegration of this lammated material, unfavourable results were obtained.

CHAPTER VIII.

THE CATALYTIC DECOMPOSITION OF OZONE.

Since the quantity of ozone in equilibrium with atmospheric oxygen at ordinary temperatures is, as we have seen, almost vanishingly small, it follows that in ozonised oxygen or ozonised air conditions of unstable equilibrium obtain, and the apparent stability of the ozone is due to the fact that the equilibrium is "frozen," or the rate of decomposition of ozone at these temperatures is almost negligible. The rate of decomposition of the ozone in excess of the minute amount present at the true equilibrium can be accelerated in a variety of ways, such as by the addition of catalytic materials, either solid, liquid, or gaseous, by photo-chemical action, or by parely thermal methods, by slightly elevating the temperature.

The rate of decomposition of ozone has been the subject of many investigations. Shonstone in 1897 considered dry ozone to be extremely unstable, and to undergo decomposition with extreme rapidity. At a later period, H. E. Armstrong showed that, in the absence of oxides of nitrogen, the rate of decomposition was sensibly lessened.

Jahn ("Zeit. Anorg. Chem.," 48. 260, 1906), at Nornst's suggestion, conducted a series of experiments on the rate of decomposition with a view to elucidating the mechanism of decomposition. The ozone molecule may undergo (133)

134 azast

decomposition in a variety of ways, as indicated in the following equations:

Jahn's experimental results appeared to indicate that the rate of decomposition could be formulated in the expression

$$\frac{dc(0)}{dt} = \mathbf{K} \frac{\mathbf{C}(0)}{\mathbf{C}(0)}^2.$$

He consequently argued that the decomposition followed the course indicated by equations (n) and only on the a sumption that the first reaction was rapid and reversible

$$()_{1} \subset ()_{2} + ()_{1}$$

1

and the second slow and irreversible

Perman and Greaves (* Proc. Roy. Sec., ** 4, 807, 553, 1908) likewise stated that the rate of decomposition was inversely proportional to the concentration of the oxygen

$$\frac{de(O_3)}{dt} = \frac{K}{C(O_3)}$$

Chapman and Clark @ Truns. Chem. Soc., 93, 1638, 1908) and Chapman and Jones ("Trans, "254, 2463, 1910) subjected the whole matter to an exhaustive examination, they showed that Jahn's and Perman's interpretation was not correct and that very regions errors due to the catalytic effect of the surface of the glass vessel vitiated the accuracy of their results. These investigators found that the rate of decomposition was proportional to the square of the concentration of the ozone and independent of the oxygen pressure;

or
$$\frac{dc(O_3)}{dt} = KC(O_3)^z.$$

E. Weigert ("Zeit. Phys. Chem.," 80, 78, 1912), however, obtained values corresponding to an order of decomposition somewhat exceeding two in the dark.

The rate of decomposition is greatly accelerated by rise in temperature, being almost instantaneous at 270° C. and quite rapid at 100° C. This fact, namely, that the equilibrium is not to be regarded as "frozen" until room temperatures are arrived at is, as we have seen, the factor militating against the successful thermal production of ozone in contradistinction to nitric oxide where the equilibrium is practically "frozen" at 600° C.

The decomposition may likewise be accelerated by solid catalytic agents such as the following:—

The catalytic activity of platinum black is extremely great. Mulder and v. d. Meulen ("Rec. Trans. Chem. Pays.-Bas.," 1, 167) and Warburg ("Berl. Akad., Ber.," 1, 1900, 1176, 1901) noted the rapidity of decomposition of ozone rich gas when passed over cold or warm platinum black, whilst Elster and (leitel ("Ann. der Physik," 2, 39, 321, 1890) and Well and Kopp ("Jahresber. Chem.," 270, 1889, 322, 1890) observed the formation of ozone by passing oxygen over hot platinum, indicating the reversibility of the catalytic activity of the platinum.

In many cases the activity of these catalytic materials

136 OZONI^{*}

can be attributed to the formation and subsequent deconsposition of an unstable oxide or percente, e.g.

Manchot ("Ber.," 39, 1510, 1906; 40, 2891, 1907; and 42, 3918, 1908), as a result of a series of experiments, obtained some interesting results with silver as a catalyte a, 5 m. He noted that pure silver was relatively stable in the pressure of ozone, it being necessary to warm the metal up to 24 °C, before decomposition of the ozone and tornation of also a oxide occurred.

A trace of iron, usually obtained from the emery powder employed for cleaning the silver, serves as an excellent cutalyst promoter, silver containing but a minute trace of iron reacts already at normal temperatures, and less than 0.01 per cent, of ozone can be detected by the mean. Man chot states that silver thus prepared is even more enounce than alreadolic tetramethyl base paper and that the ozone present in hot flames can easily be detected.

J. Strutt ("Proc. Hoy. Soc.," 87, 302, 1912) examined Chapman and Jones' results from a statistical point of view. He showed that in the case of catalytic decomposition at a gas-solid surface, the rate of decomposition depends on the number of collisions of a gas molecule with the surface necessary to effect the rupture of the molecule or reaction with the surface.

Calculating the number of collisions necessary to effect the decomposition of ozone in the presence of metallic silver from the minimum area of silver necessary to effect such change, he showed that only 1-6 collisions of an ozone molecule with the silver was necessary, or practically every collision was effective. In the absence of any surface, i.e. in free space. Strutt concluded that at 100° C. two molecules of ozone must collide 6×10^{11} times before a favourable collision resulted.

The effect of various gases on the rate of decomposition of ozone was likewise investigated by Chapman and Jones, who showed that oxygen, nitrogen and carbon dioxide had no effect, whilst nitrogen dioxide and chlorine accelerated the rate of decomposition. The influence of water vapour was not very marked. Shenstone ("Trans. Chem. Soc.," 71, 47, 1897) stated that water vapour did not retard the formation of ozone; but, as pointed out by Armstrong, Shenstone probably included any nitrogen dioxide formed at the same time in his ozone estimations. Warburg and Leithauser ("Ann. der Physik," IV, 20, 757, 1906) found that the formation of ozone was retarded by water vapour whilst the rate of decomposition was not affected. The specific influence of water vapour in accelerating the decomposition of ozone was, however, noted by Warburg ("Sitzungs K. Akad. Wiss.," Berlin, 644, 1913) in the course of his investigations on the photo-catalytic decomposition of ozone.

It may be concluded from these experiments, as well as from the somewhat scanty data collected on the rate of decomposition of ozone in solutions, that water vapour exerts a slight yet distinct catalytic action. This is only to be expected if it can be assumed that ozone is slightly acidic, since when passed into strong alkalis it forms the somewhat unstable coloured ozonates MHO₄. In this case (see Chapman and Jones, "Trans. Chem. Soc.," 208, 1811, 1911) an equilibrium is probably set up represented by the equation—

If the rate of decomposition in the pressure of suca time is thus accelerated by the HO₄ ion then the edecrated rate of decomposition will be

$$\frac{dc(O_a)}{dt} = K'O_{ac} + KCcO = (OH)$$
.

where C(OH) is very small and K recatively mad conquired to K.

Roth C Monatsheft 34, 665, 1913 investigated the decomposition of exame in acid adutions, he howed that the rate of decomposition in strong wide was nearly bine could and in very weak acids practically memorable ultrather rate for any acid strength being determined by the equation

$$\frac{dc(O_3)}{\Delta u} = KC(O_2) + K(C(O_2),$$

by suitable choice of the values from K and K, the velocity conflicients.

The estalytic setivity of light in decomps in preservafirst studied by Regener C Ann. der Physik, 20, 1033–1206, who showed that light of a certain wave length in the ultraviolet portion of the spectrum, viz. in the region 2304 \pm 250 $\mu\mu$, exerted a very marked decreasing action, and we have already discussed the interesting fact that light of shorter wave length exerts an exemining action

The reaction of kinetics of this reaction was investigated by von Bahr ("Ann der Physik," 4, 34, 59s, 1910, and capserally by Weigert ("Zeit Phys. Chem.," 80, 7s, 1912, who showed that with complete absorption of light the reaction velocity of decomposition was proportional to the ozone con-

centrations. On the other hand, under conditions of homogeneous illumination, when the emergent and entrant beams are equally intense, conditions obtaining approximately in very thin gas films, the reaction velocity was found to be proportional to the square of the ozone concentration. Weigert's data it may be calculated that in his experiments. approximately 100 molecules of ozone were decomposed per quantum of light energy absorbed. We have already noted that the magnitude of the quantum hv necessary to effect my given photo-chemical action increases as the required energy increases, and consequently the photo-chemical activity of light is greatest as we approach the extreme ultra-violet. In the case of the formation of ozone from oxygen we have already discussed the effect of quanta of various magnitudes on both the oxygen atom and molecule; we would expect that the magnitude of the quantum necessary to dotach an oxygen atom from an ezone molecule would be very small, on account of its instability; and again that the period of natural vibration of an ozone molecule, which determines the absorbtive power for light of a definite wave length, would be larger than that for the smaller oxygen molecule or atom. these expectations are fulfilled in the experimental results since decomising light has a longer wave length than that effective in exemisation. Photo-chemical equivalence, however, is not obtained as in the case of ozonisation. absorption of a quantum of light energy by the already extremely unstable ozone molecule causes it to explode with considerable violence, and, as we have seen, the energy liberated during the explosion is able to cause the primary and secondary decomposition of over 100 other molecules before 140 azeni

the energy is dissipated into the surrounding medium. M. Saltmarsh (*Proc. Phys. Soc., 27, 357, 1915) resaids the ultra-violet light in decomisation as the source of mac of in the ozonised oxygen which serve a centres of decomposition. Similar results were obtained by P. Warburg (*Perlin Akad. Sitzungsher., 2, 611, 1913). He obtained value for the specific photo-chemical activity by filling a little quartz cell with ozonised oxygen and exporing it to radiate in for a definite length of time.

The specific photo-chemical activity ϕ was old one before the ratio γ

$$\phi = \frac{m}{E} \frac{m_*}{m_*}$$

where E is the energy absorbed from the light m, and w, the exame concentration before and after resolution.

The rate of deazonisation was calculated from the relationship...

$$\frac{dv(O_d)}{dt} \leftrightarrow \phi \Delta J = qm$$

J. Light energy in gm, enforces par a cond

A Fraction of light energy absorbed and

m Concentration of exone in cell,

g A cell constant correcting for the epontanic equal composition of the ezone in the cell.

Hence $\log \frac{m}{m} = t \log \frac{6}{6} \text{AJ} + q.$

and in the absence of radiation -

$$\log \frac{m'}{m}$$
, $t \log q$

He obtained the following values for the specific photochemical activity with light of wave length $\lambda\sim 253~\mu\mu$ for

Ozona in					$\phi \times 10^{5}$.
Oxygen					0.253
Nitrogen					0.975
Heliano					1.590

Hantefenille and Chappuis ("C.R.," or, 762, 1880) were the first to notice the inhibiting effect of chlorine on the formation of ozone, which result was confirmed by Shenstone and Evans ("J.C.S.," 73, 246, 1898). The work of Bodenstein and others on the hydrogen chlorine combination leads one to conclude that oldering is an optical sensitiser for the decomposition of ozone. P. Weigert ("Zeit. Elektrochem.," 14, 591, 1908) clearly showed that ezone containing small quantities of chlorine was rapidly decomposed by blue and violet light, whilst pure ozone is, as we have seen, only sensitive to ultra-violet radiation. The rate of decomposition was found to be proportional to the intensity of the light and independent of the ozone concentration. It would appear that the molecules of chlorine absorb the smaller quanta of longer wave length and are consequently endowed with an excess of kinetic energy equal in magnitude to the quantum absorbed. By subsequent collision with an ozone molecule this increment of energy is transferred, causing a rupture of the ozone molecule into oxygen. The chlorine molecule thus serves as a conveyor of energy and makes the medium sensitive to this particular radiation frequency.

CHAPTER IX.

INDUSTRIAL USES OF OZONE

Application to Hagienic Perform

The Sterilisation of Water by O one. The car jest expectments on the use of ozone as a germe-de tor the terribotion of water were made by De Mériteus in France (1886).

He showed that even dilute ozonicel air would effect the sterilisation of polluted water, provided that intin its contact between gas and liquid wax effected. A few year later the subject was reinvestigated by Froblich ("Flektrochem, Zeit," 344, 1891), of the firm of Siemens and Halske, who exceted a semi-technical experimental plant at Martinlo afeld. Ohinüller and Prall ("Arbeit, Kais, Gebund," 229, 1392), at the request of the German Government, investigated the process in great detail and as a result showed that ozone energetically attacked bacteria in water from which any excess of inert organic matter had been previously removed. Sufficient evidence as to its practical utility was thus at hand to warrant a closer examination as to its suitability for municipal work.

Chemically, ozone is the ideal agent for purification, since it leaves behind it nothing foreign in the treated water, with the exception of oxygen, which as asta in the normal acration and greatly augments the palatability of the water.

-(142)

For technical purposes, however, the important factors of reliability and cost are all important.

As a result of Fröhlich's experiments and the satisfactory report of Ohmüller and Prall, the firm of Siemens and Halske developed their process of sterilisation with ozone, and large plants were installed at Wiesbaden and Paderborn and at a later date at St. Maur, Paris, and Petrograd.

Contemporary with these developments, Tindal, Schneller and Van Steen installed an ozone sterilisation plant at Oudshoorn in Holland which was subjected to a detailed investigation by Van Ermengem on behalf of the Belgian Board of Agriculture, and by Drs. Ogier, Roux and Repin ("Rev. Gen. des Sciences," 596, 1896) for the municipality of Paris, with the result that an ozone installation on Tindal and de Frise's system was installed at St. Maur, Paris. At a later date a combination of the Tindal-de Frise and Siemens-Halske systems was utilised by the Parisian municipal authorities.

In 1898, Abraham and Marmier erected an installation at Lille, and in 1904 an ozone plant on Otto's system was supplied to the municipality of Nice.


Small installations were likewise erected on Vosmaor's system in Holland and at Philadelphia, U.S.A.

As a result of these developments at the present time there are in operation over fifty plants for the industrial sterilisation of water by this means.

We have already given a brief description of the various types of ozonisers developed for the purpose of the economical production of ozonised air; the various installations naturally differed in their methods of ensuring contact of the water 111 ozoni.

with the ozonised air and in the prehumary treatment of the water.

Systems of Ensuring Intender Contact Detrien the O one and Water. -In the earlier Siemens and Halske in cultation, at Wiesbaden and Paderheam, ozoni ed air containing from 24 to 3 grammes of ozone per enlicemetre jets ed upwards



through a tower filled with broken fluit and met a descending current of water which had passed through roughing filters.

Fairly satisfactory bacterial reduction was effected by this method, the count ranging from 9 to 2 organisms per c.c. after ozonisation, and these organisms were of the resistant and harmless B. subtilis types. Economically,

however, these contact towers left much to be desired, the cost being about 2.75d. per 1000 gallons of water treated.


The fundamental point to be considered in the design of a contact tower, viz. the intimate contact of every drop of water with the ozonised air, was clearly not realised in this elementary type of tower. It is evident that every flint is covered with a thin film of water into which the ozone can only penetrate by diffusion. Now the rate of diffusion of the ozone into the liquid film is proportional to its partial pressure in the gas above the film and approximately inversely proportional to the square root of its density. Thus, although it is not a difficult matter to oxygenate water in this type of tower by means of air, since the partial pressure of oxygen in air is about 20 per cent, of one atmosphere, yet in the case of exenised air containing 24 gms. per cubic metre the partial pressure of ozone is only 1/1000 of an atmosphere and its relative rate of diffusion only $\sqrt{\frac{n}{4\pi}}$ or three-quarters that of oxygen. As a consequence, to ensure sterility, high concentrations of ozone had to be employed and much ozone was lost at the top of the tower.

Trouble was also caused, especially at Wiesbaden, by clogging of the contact tower with precipitated ferric hydroxide. The water contained small quantities of ferrous salts up to 0.5 parts per million, which were precipitated on exidation as ferric hydroxide in the interstices of the quartz packing.

Vosmaer states that by proper design of this type of tower, relatively long and slender in proportion, sterilisation can be accomplished by uzing an ozone concentration of only I gramme per cubic metre, and that complete removal 146 02081

of the ozone is effected by such a tower when jets and liquid flow rates are properly adjusted; thus a tower I foot in diameter and 33 feet high was shown capable of treating 10,000 gallous an hour, one 3 feet diameter at Philadelphia dealt with 50,000 gallous per hour.

In the first plants of Tindal and de Fri e lostic zone ed air and raw water entered by separate paper at the lost and flowed in the same direction through the flint packed tower, which was divided up into segments by mean and perforated metal or celluloid plates.



14. . 2

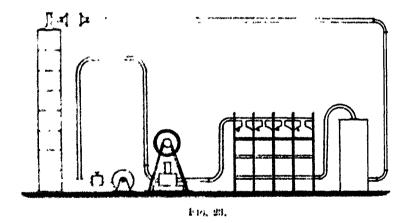
A considerable advance on this practice was made by Otto by the introduction of an emolsifier for ensuring intimate mixture of ozonised air and water at the love of the tower. The emulsifier is constructed on the lines of a Kerting injector or simple water vacuum pump, the water supplied under pressure drawing in the ozonised air under vacuum. Not only was a very intimate mixture of the ozone and the water effected by this means but by utilising the vacuum produced by the water stream the necessity for pumping ozonised air, which requires pumps of special construction is avoided. Otto's installation at Nice included a vectional contact tower of cement using shingle as packing, and

operated by means of these emulsifiers. The plant is capalde of dealing with 5,000,000 gallons per day.

In the Ormair System, which has been successfully developed for installations of capacity from 1000 to 2000 gallons per hour, the ozomsed air is drawn into an injector by the pre-sure of the water which is of the order of about two atmospheres. It is thoroughly emulsified by the injector and passes into a sterilising tank which is so proportioned as to give a contact of about 80 minutes. The concentration of ozone used is from 2 to 3 gms, per cubic metre produced in the standard type of ozonisers (see p. 129).

The greatest economy in the utilisation of ozone was effected by de Frise, who introduced a cyclic system at the St. Maur waterworks, where it operated with great success.

A diagrammatic sketch of De Frise's system is shown below.



The exone compressor draws the ozonised air from the exoneers and forces it into the plate sterilising tower; from the top of the steriliser the air returns to the ozonisers,

passing on it; way through a separator and a dayer in which it comes in contact with caferum elderde, which it cooled in hot weather. A small suction valve on the ribit of the separator admits fresh air to make up for the less through absorption by the sterilised water. The sterili me tower is constructed on the sectional value, being limit up of enamelled from sections 20 in he closer and 3 feet in drame to a cach section (there being 30 sections in the towers temps separated from the other chy perforated plate.

With a ratio of exmised air to water of two to tive, 88 per cent, removal of the excure is effected in the tower system, the residue being returned after drying to the excurisers.

Pre-treatment of the Water. Since mert organic in efter is readily oxidised by ozone to earlien dioxide and water, in order to exercise every possible economy in the utilisation of ozone, it is necessary to subject polluted waters to some form of preliminary purification.

The earlier installations at Wiesbaden and Polerhern were equipped with simple roughing filters with small pebblic as filtration medium, through which the water passed at relatively high speeds. In the later plants, where it was realised that the cost of removing organic matter by oxidation with ozone was higher than by the usual methods of sedimentation and filtration, more attention was paid to the pre-treatment of the water, and the ozone was utilised merely to remove the last traces of organic matter and ensure sterilising of the water, conditions unobtainable by any method of sedimentation and filtration except at probabilities costs.

In the Otto installation at Nice sand filtration alone is

complayed as pre-treatment. At Ginnekin, in Holland, the Mark water is subjected to gravel filtration, followed by a sand filter. At Oudshoorn the Rhine water is passed through sedimentation basins and sand filters prior to sterilisation. At St. Maur. Paris, sedimentation basins in conjunction with gravel and sand filters are utilised for the Marne water, which is subjected to very screen, pedlution and liable to contain pathogenic organisms, is passed through a lattery of mechanical filters using alumna as congolant prior to the ozone treatment.

For the sterilisation of upland waters which are subjected to perache or reasonal pollution such pre-treatment is generally innecessary, especially in those cases where adequate storage is provided by means of impounding reservoirs which act as administration basins of large capacity. Exceptions, bowever, are to be found when the upland water is derived from a pesty or recently flooded watershed, where, during the summer months, the quantity of oxidisable organic matter in the water suffers a considerable augmentation and necessitates a correspondingly increased desage of exone.

For the treatment of river supplies which are already polluted, and with the growth of the riparian population are becoming mereasingly contaminated in organic matter, some form of pre-treatment is necessary, and it must be emphasised that the utility of exenc in the present stages of its industrial manufacture is most marked when it is employed as a finisher or sterilising agent for waters which are already good enough but not safe enough for public supplies, rather than when attempts are made to purify highly contaminated streams.

150 (0/0%)

Restrict Paracraphy (1994) Through

The change in appearance of many water of the event action is frequently very striking, attributed but the removal of traces of colonical organic conqueries, and to the protein and oxygenation effected domes the process. Marky or polluted river waters, which will unbower of reserving sand filtration, are brown or pre-table to the way at each and generally flat and insipid, after one in at on the experimental bright and sparkling, generally as the exact a equation of a super-

The physical charge are accompanied by charmed changes no less marked and characterized of the result, thus the exagen consumed figure determined by the parasium permanganate under standard consistency is used as 60°C, in acid solution, is a unity reduced from soft each percent, as is indicated by the following them:

		er dem 8 To leger Lo Banchenne	
Indallation.			* ***/*
1	Ref no Tresta on	Aftz In I sert	
Nus borne . St. Maur Philadelphia	14 011 0121	de 1 de 28 de 2866 de 1966 - 1833 de 1978 - 283 andre 1962	I i SI ri Nami i ecti Ii Ion Nodener

The quantity of organic matter exided by the exemple in dicated by the difference in the exygen consided frame naturally varies with the three factors, the nature of the organic matter, the concentration of the exemple and the time

of contact between the ozone and the water. Thus S. Rideal ("J. Roy. S. Inst.," 30, 32, 1909) found at St. Maur the following distribution of the ozone at two different gas concentrations:

	I	mraud)	1;	0·48 28 /	0·51 45 ′	
(from and liMnO ₄ at 160° C.)	٠	•	•	1/95	0.61	
Oxyven remounted for the wa	te-r	trent	ed			
(from a of K Mat), at 60° C.)				1.73	1.12	
Oxygen can award for the water	t u			us. Per	Cuh. Metre	·-
Cod a exidency organic matter		•	•	0.494	0.618	
11 caping in solution in the water				0.048	0.162	
Remains the air		•		():1:37	0.501	
funtering was r				0.679	1.071	
Latering dir				1.68	2.65	
O anc in Gue, Err Culae Welre, in 🥏 🦠						

During these experiments it was noticed that the dissolved exone left in the water after it left the ozonising column disappeared after a few hours, and it seemed probable that exaction of the more resistant organic matter was still proceeding. This was confirmed by the determination of the exygen consumed figures from time to time.

Two typical tests giving the following results:--

					Oxygea Consumed Gms. Fer Cubic Metre.			
Filtered water					1.78	1.12		
After econtaction			,	,	1.25	0.61		
tine hour later	,				1-15	0.58		
Two lours later		ì			0.00	0.21		

A corresponding decrease in the free and albuminoid animoma takes place simultaneously with the reduction in

152 GZGNF

the oxygen consumed figures, as is shown from the investions of Van der Sleen on the Seme water:

		1 . 1 .	1 4 8 8 4° 1 + 325	18 14
Free amine ala .			a v.i	4) (
Allmanachil na am nos			954	61 74

As in the case of the origine matter in the water, a marked reduction in the number of bacterist dost place. In common with other germicides ozone is a between it section on micro-organisms, certain organisms being more real tant than others to its action. It so happens that pathogenic organisms which are already enfectled by their misuitable environment are easily destroyed, whilst the non-patho, since sporing organisms, such as B subtabe, are frequently found in ozonised waters. This point was fully investigated by Cuto in his experiments on the treatment of the Seine and Vannel waters.

He showed that all pathogenic organisms and the following common bacteria which he isolated were rapidly removed these included B. fluorescens liquefaciens, B. coh, B. termo, B. protens vulgaris, B. prodigiosus and Aspergallus niger. More resistant were B. subtilis, B. luteus and Penicillium glaucium, which only succimbed to prolonged treatment with ozone.

Camlette showed that I alle installation effected an average reduction in the bacterial pollution of the water from 28480 per e.c. in the untreated water to 10 c.c. in the treated water; these latter were found to consist entirely of the B subtilis type. These conclusions were confirmed by S Rideal in his investigations on the Siemens-de Frise plant at St. Maur In the filtered water, prior to exemisation, B coli was usually

present in 40 c.c. of water and occasionally in 20 c.c., whilst it was never found in the treated water. The 20 c.c. count was reduced from an average of 74 to 1.1 per c.c., which were found to be spece-hearing organisms of B. subtilis type. Whilst parification can be effected by the consumption of that goes of ozone per cubic metre of water, the ozone consumption per cubic metre of water naturally varies with the quality of the water to be treated, the economic limit appears to be in the neighbourhood of 2 gms. ozone per cubic metre of water. If, by preliminary testing with permanganate, it is found that more than this quantity would be required than zone form of preliminary treatment is essential for economic operation.

The Purification of Air.

Several types of apparatus have been designed for the the parafication of air in confined spaces, such as theatres, les time halls, slaughter houses, tanneries and breweries, whilst extended need azomsed air has been made upon the Gentral London Rulway systems and public lavatories.

Although the immunity of the motor drivers on the London Tubes during the recent epidemics of influenza has been comewhat remarkable it is more probable that this must be attributed to the uniformity of temperature and to the enculation of the air rather than to any specific action of the sizone in the air.

The evidence for the specific utility of ozone as a means of parifying air is somewhat conflicting.

Dewar and McKendrick ("Pogg. Ann.," 152, 329, 1874) showed that by the inhalation of strongly ozonised air the frequency of pulsation of the heart is lowered very consider-

ably, the blood temperature sinks from 3 to 5, and post mortem examination showed that the blood had become venous in appearance. Thereard (° C It), 82, 157, 1876, and Biny (° Med. C. Bl., ° 20, 721, 1882) continued the cobervations of Dewar's. Schultz ("Arch. f. Exper. Path a Place" 20, 365, 1892) records several cases of chrome per energy by ozone. Jordan and Carlson (° J. Amer. Med. V. oc. ° 61, 1007, 1913) confirmed the decolorant action of ozone on air but showed that long before the concentrations reached these necessary for germicidal action injury was caused to the respiratory tract.

The lowest concentrations of azone in an which can exert a definite disinfecting action (Schultz, "Zeit t Hs.;", 75, 1890; and de Christina», "Ann de l'in t Pa te ir," 7, 639, 1893; appears to be in the neighbourhead of 1353 aigm per litre. With such concentrations, deriheation can usually be effected in air, but the presence of large quantities of moisture lowers its germicidal activity. According to Labbé and Ondin ("C.R.," 113, 141, 1891) the highest concentration which may be inhaled without deleterious effect on appreximately 0.11 to 0.12 mgm, per litre.

They state that beneficial results obtain by the infolation of ozonised air of this concentration, a marked increase in the oxyhiemoglobin contact of the blood taking place after an interval of from ten to lifteen inputes.

It is therefore evident that there is no question of germicidal activity in oxomical air of concentrations suitable for respiration. As a powerful axidant it doubtless removes

^{*} Leonard Hill and Finck (** From Roy, Son., ** B 84, 405, 1914) state to at a convenientem of 1 in 106 of some produces irritation of the respiratory tract,

small traces of hydrogen sulphide and other impurities in air, while the impleasant smells associated with crowded places are amounted to treatment with oxidising agents such as exone. It is omewhat remarkable that most odoriferous substances contain ansaturated valencies and as such would naturally be attacked by means of exone. The odorr of exone in it off when very dilute is by no means impleasant and thus provides a counter irritant to the effectory organs, a matter of psychological importance if of no physiological significance.

The n end azone even in dilutions of 0.11 to 0.12 mgm. per litre han frequently been condemned on account of its appared physiological activity, in many cases erroneously, mer, unless the usual precautions such as drying the air and the avoidance of purking are taken in the preparation of the ozon od air, oxides of introgen are liable to be formed which have an extremely high physiological activity even in extreme dilutions. Schwarg and Munchmeyer ("Zeit, f. Infekt Krankh," 75, 81, 1913) investigated in great detail the decoloring action of small concentrations of ozone in air; they decreed that hydrogen sulphide was rapidly oxidised, sulphur dioxide dowly converted to sulphuric anhydride, whilst the meterpain, a diatol, and midd were oxidised to somewhat idea and one than the filter in the time's.

Carbon monoxide was but slowly exidised whilst ammonia was not affected. Franklin ("IV. Int. Congress on School Hygiene," 1918) and Riesenfeld and Egidius ("Zeit. Anorg. Claim," 85, 217, 1914) confirmed these observers' results on the action of oxone on bydrogen sulphide. This reaction was studied in detail by Riesenfeld, and it was found that exidation takes place through a series of intermediate companied, according to the following scheme:—

156 azast

Sulplade -> thiosulplate | hyporulphets | silplate | polythogae.

-> dithiografe -> sulphite .

Although the permicidal activity of exore in a non-intracous which exert meminrical bettom on the terrard exercise is practically neeligible, yet a less been flowerly 143 dec. the sterilisation is effected by examedran of an error attribute. duction is oldamed in the last radic cost of the six which have netually massed through the ozem or. The anti-who let colorn relatively strongly command and subjected to the ultraviolet radiation in the exemiser, is practically terrile, and a consequent improvement in the lasterful pollution of an whole less last admixed with this joirer air was naturally expected and in fact obtained. The largest order of air purchastion by means of ozone is that of the Central London Radway which is emipped with air screens, washers, and exometre of the Ozonar type. The total air upply treated for thas system being of the order of eighty million caloe feet per day. The average concentration of ozone in the Tube an is of the order of one part in two inflions (12 mgm per culer metre which, under special circumstances, it is stated that it is increased to five parts per million (12 mgm per cubic metre)

The installation on the Central London Radway was so successful in operation that the system of ventilation less been extended to practically every other London Tule.

Surgical and Therapeutic Uses of Orone.

During the period of the war small portable ozomers have been in use in many of the inditary hospitals of the nations for the treatment of wounds. Major Stokes, of the Queen Alexandra Military Hospital ("Lancet," 1918), describes the following method of wound sterilisation which appears to have given excellent results. Wounds and sinuses are washed twice daily with boiled water and a dressing of oxy gauze is applied. The ozone (ozonised air) is applied on the wounded surface or on to the cavities and sinuses twice daily for a maximum time of fifteen minutes or until the surface becomes glazed. At first ozone causes an increase of the discharge of pus, which is gradually replaced by clear serum. The serum at a still later stage becomes coloured reddish or purplish. It was found that ozonised air applied in this way was a strong stimulant, and increased the flow of blood to the affected part, that it was a germicide and exerted great powers in the formation of oxyhæmoglobin. A record of seventynine cases so treated is given, in which the period of treatment varied from a few days to three months and was in practically all cases completely successful.

Curle ("Practitioner," 864, 1912) describes the application of ozonised air to the liberation of iodine in the lungs for the treatment of phthisis. Potassium iodide is introduced into the lungs by ionisation, and the iodine is subsequently liberated by the inhalation of ozonised air. For disinfection of the intestinal canal in cases of enteritis and dysenteries, Lessing ("Lancet," Nov., 1913) records the improvement obtained by washing out the intestinal canal with ozonised water. The treatment of ulcers and pyorrhæa of the teeth has been successfully accomplished with ozonised air. Ozonised medicaments and ointments, such as vaseline, have been stated to possess a superior curative value to those not so treated. Ozone appears to be slightly soluble in these semi-fluid

158 67681

leydrocarlians, and would naturally give the mean ment as germical discussive. Information a not average a constant of the edulative of exeme an versue for an area less or how long the rule times return any germe as a tax to the to dissolved exeme or to the presence of area decreased as in a mention of the actions of all and a suring time production of exhibit and for the treatment of executions. In the constant whilst its application in some whose there is an attended as experimentally and the y-term, as he are a thing or he are weakness, as not without benefit

Applications for Bload in 1 Lage &

Honzen ("CR," 75, 419, 1-72 and 1-clist c CR. 80, 1187, 1875) howed that dilute ecomocal an process of an economic with chloring and beaming the property of selectively oxidising the colouring matters precent in various autoral substances. Ozone appears to be even more official and than either chlorine or bromine, since not only a the dancer of forming coloured substitution chloric or la meederivatives avoided, but the exidising power of ezone greatly exceeds that of chlorine or bromine. For this reason only very dilute concentrations of ezone may be utiles differ blengthing purposes and many unsuccessful results are directly attributable to the employment of air relatively highly exomeed.

Fibres

Linen and cotton goods are slowly attacked by ozone ("Kolla Bull Soc. Ind Mullionse," 38, 91, 1868s, and according to Witz ("Bull. Soc. Rouen," 11, 198, 1883s, in the presence of mosture, oxycellulose is formed. The subject

was reinvestigated by Canningham and Dorée ("J.C.S.," 103, 1347, 1942) employing high concentrations of ozonised oxygen (20 to 25 gms. per cubic metre). They showed that an exycellulese and cellulese peroxide accompanied by a destruction of the fibre were produced with the liberation of carlon dioxide.

Unblushed samples of cotton became white in from one to two hours, but when dued the fibre was found tendered and dusty. Jute fibres were likewise rapidly bleached, but became acid and tender when subjected to a similar treatment for a few hours. The cellulose peroxide affected a photographic plate, and possessed exclusing properties such as the liberation of isolate from potassium iodide. In the presence of water hydro, an peroxide was formed. In general the action of exone on cellulose closely resembles that of aminonium persulphate ("Intz Chem. Zeit," 31, 833, 1907; "J. Prakt. Chem.," 78, 343, 1908), and with more dilute concentrations of ozonised air bleaching without subsequent tendering might be obtained.


The application of exemised air to the conditioning of textile materials is stated to be entirely successful; exceedingly dilute concentrations of exemsed air are employed, and under suitable conditions of humidity the period of conditioning can be reduced from several menths to a few days.

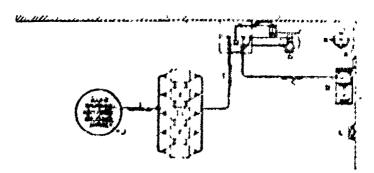
Ods, Fats, and Waxes.

The applications of the use of ozone in the oil, fat, and wax industries are very considerable, the reagent being useful for a great diversity of purposes. Amongst the more important of these may be mentioned:—

160 (20%)

- 1. Removal of adour, flavour, and colour from ed. and fats intended for collaboration es-
- 2. Bleaching and refining of oil and fit for no in the soup industry.





- A Air Cleaner
- B Electrically driven Blower
- O Air Delivery Pipe
- D Air Cooling Machine
- K Einebeig Mulut
- E Cold Air Delivery Pig-

- I Cleans Garsister
- C. Transformer
- M Valor
- I Daune Pipe
- J SJapon Injurters
- L Smitchbup+4

Fin 21.

- 3. Bleaching of oils for paint and varmsh-making.
- 4. Bleaching and refining of waxes for use in the manufacture of candles, polishes, and ontments.

In the above sketch is given a diagrammatic arrange-

ment of a bleaching plant on the Ozonair system. The temperatures at which selective oxidation of the colouring matter or objectionable adoriferous substances in the oil, fat, or wax commences, the concentration of ozone, and the period of action naturally vary with the nature of the substance treated and the degree of refining required. Generally a fairly dilute concentration of ozone at not too elevated temperatures passed through the material for a relatively long time gives the last results. In cortain cases it is found advantageous to add small quantities of catalytic materials, such as salts of manganese, vanadium, or cerium, to accelerate the process of exidation.

The application of ozonised air to the bleaching and decolorisation of oils, fats, and waxes is well exemplified by the following list (see pp. 162, 163), in which a summary is given of the effect of dilute ozonised air on various commercial products.

Application to the Paint and Varnish Industry.

As has already been observed all the industrial oils and waxes readily undergo partial or complete deciderisation by fractional exidation of the coloured chlorophyllic constituents utilising exemised air as exidising agent. For the production of clear and transparent varnishes this is a matter of some technical importance, and the use of exemises this purpose has been frequently suggested.

It would appear that the use of ozonised air as a substitute for siccatives in the preparation of drying oils is already out of the experimental state. It has long been known that the drying of oils is a process of slow oxidation and polymerisation (see Lippert, "Zeit Angew. Chem.," 11, 412, 1895;

Od. Ed., or Wax

Blender Differ

Ara lade ar produl a st	1	1	to real time of the state of th
Bean fat	11.	•	Here ten can be at the test of the form to be a first the grown to be the test of
H. rue . Talluw	1.		The he read of the ends get treat on the his as and singular to the
्रिक् षणा ।	Yes	;;sa	The country is the state of the
Con and meal	10	100	he do continue continue to the tenth of the continue to the co
Cipl wit	\ " >	Yes	
€************************************	3,,	N e	Hen bee fary car in the poli- praiser jacty force to a fea- quest treasurest for de listend a and unique constant force co
Japan wax	Y##	10	Reactics will are thing to prate in a quality.
Lard oil	Y- 4	N	11 · so how xery espair
Mowrali	Yes		Monches regular, but require the quantity from the property of the decomposition of the contract of the contra
Neathfust oil	Yes	Yes	Blosches read: 5
Oleine	Yes	Yes	liles, has easily. At the same (me the edus is much impressed, 1 at the characteristic of us still remains
Olivo	Yes	Yes	Heading sory emply, the darkest variation, such as limb known as the known as the crimitary cline colour.
Patra	Yes	Na	Blomches very easily in most cases? Even "unbleachable" varieties such as Congo and saltpend are much im- proxed in sclour.
Hosamu	You	No	Bleather fairly madly according to grade or quality but requires subsequent for deadurantion and improvement of flavour.

G Tre.	10	le eturi	i Heanwks.
5 G	Υ.	Yes	thereby ready. At the same time the cherrical much enproved, but the characteristic education still remains.
tale bryse.	¥+ +	Yet	therefore easily. At the same time the odeur is much emproved, but the characteristic adour still remains.
14.	Υ.	۲.	illowing enally. Odour is much improved.
Таткр з д	*	١.	then her facily easily according to pock or quality, but requires subsequent for deadorisation as transpovement of flavour.
Po va	3)		I now are at least twenty well-knewn commercial varieties all of which poses a different characteristics, and respond to the treatment in varying degree. Some are bleached entirely he some, other early partially, so requires subsequent sun treatment in the culticary way. Contrary to what might be presumed, the dark varieties, each in "Culta" or "West Indians," give the least, whoreas the lighter varieties may give the least extractory results.
Cardina	*: .		-tine
f'arna la	••		
Latin is e	١.		The bless lung is offerted very readily after removel of all the free fatty scale. The degree of calour or bless in the aimed depends very much on the quality of the original wax and the care with which it has been collected.
% Hana	***		

In all these cases, if desdeparting only is desired, lids can be obtained in alleg cares by using a low-concentration of usons and without any subsequent treatment, but when bleaching and desderisation are both required, and our of treatment; the casery.

article per treat in the camery.

If an inerratate i that the actual rest of deaching and decolorising olls at that the class parposes or for map making, by means of comised air, dues not a kneed from shilling per ton, a figure which compares quite favourable with the arrenance ratio de of treatment with superfeated steam, fuller's earth or har an illication.

164 070*1

Weger, "Chem Rev. Fett Harr Ind.," 4, 301, 1399). A Genthe ("Zeit, Angew. Chem.," 19, 2037–1000), who investigated the process in detail, showed that the set on war anto catalytic in character, or that the rate of axidation of the oil after a time when a quantity x had already been exided was given by the equation $\frac{dx}{dt} = Kai - x de i - x$ where a and b were the initial concentrations of line of oil and eathly storiginally present. Further experiments to $e^{it} \in \text{Engler}$ and Weiszberg, "Chem. Zeit i'' 27, 1196, 1903) does differ the catalytic material naturally formed was some form of unstable peroxide which accelerated the oxidation of the oil by air.

This unstable peroxide could be supplemented or replaced by other peroxides of a similar character, such as those eletained on the exposure of turpentine to the air or even by the agitation of an ether air mixture. These peroxides are destroyed by boiling the oil but can be regenerated by acration. (For a consideration of the composition of these peroxides formed in the drying of bisseed oil see Orloff of J. Russ. Phys. Chem. Soc., 42, 658, 1910), Fahrion ("Zeit Angew. Chem.," 23, 723, 1910). Salway and Kipping ("J.C.S.," 95, 166, 1909), and others.)

The addition of siccatives, such as salts of lead, manganese zine, frequently with the addition of certain promotors as cobalt, variation, cerium, and uranium is now common practice. The salts are either those of weak acids such as the borates, or of soluble organic acids and eleates, lineleates, or resinates (see lingle, "J.C.S. Ind.," 454, 1917). The siccatives are pseudo-catalytic in behaviour, and serve to

stabilise or assist in the formation of the auto-catalytic peroxide.

Identical results are obtained with the use of ozonised air, the cals can be easily thickened and the process conducted at much lower temperatures. Linseed, chinese wood, poppy seed, rape, and similar ails, rapidly thicken at comparatively low temperatures (upwards of 35°C₂), and at the same time their colour is much improved by selective exidation of the coloured constituents. Bleaching usually proceeds anterior to the thickening process, consequently an improvement in colour may be obtained without drying the oil.

Lineard oil may readily be thickened to a syrup or to a pelly for the manufacture of lindeum; Chinese wood oil like were rapidly undergoes exidation, whilst poppy-seed and rape oils thicken less readily than lineard oil. The utilisation of exemped air in the exidation of huseed oils has naturally been extended from the simple preparation of drying oil to the drying of the oil in its various technical applications, each as husband manufacture, the preparation of waterproof materials, fich is time, and other similar manufactures.

Ocon in the Fine Chemical Industries.

The exidation of organic substances by means of ezone has been the subject of numerous investigators. Carbon monoxide is reachly explained to carbon diexide in the presence of moisture (Clausman, "C.R.," 130, 1332, 1910), but only slowly when the gases are dry (Remsen, "Ber.," 8, 1414, 1875). Aldehydes are readily exidised to alcohols; indobenzene to indose benzene whilst the saturated hydrocarbons themselves are readily attacked at low temperatures. Thus, methane is

16te e cese

converted below 100 (1950) ind the first of the last had formuldely de melforme sees for make the sees. 80, 1914, 1906; has shown that included a movelet in force on atom takes place, the corresponding aloded. In the force which is then exided a rapidly to the near that slidely denied. Sides quently low as data at other and process.

Harrie ("Ann." 374, 298, 1910) a, pe to that explation proceeds through the intermedian, fertilation of unstable peroxides, e.g., C. (11 OH ** C. (11 O) O and a "through a neries of unstable hydroxylations a postulate by Program

Ozone is finding many applications as an exclusing agent in the fine chemical industries. It has been succe fully employed for the preparation of several synthetic perfunes, such as the instityl ether of pyros decladishade available, piperonal deductroper, and innocalidated, the manufacture of vanillin being accomplished on a very large scale in France, America, and in this country

Vanillin is prepared from eugenol according to the following scheme

the isomerued being exided by exone to vanillin and acetaldehyde by rapture of the double bond.

According to Trillar the process is conducted as follows: Engand as converted into isoengonal by treatment with caustic pata is and amyl alcohol, from which solution it is the rated by calpharic acid.

About 25 litis of a current of exentised air (2 to 25 gms, per cubic no tre) for a period of six bours at a low temperature (ca 2 C), in an anamel-lined vessel fitted with a tall rectition column. When the exidation to the aldehyde is completed the actic scalar removed by distillation, other and column broughtar are added and the solution warmed to 30° C. The broughdate aldehyde compound is washed with other decomposed with a tiphure acid, and the vanillin finally extracted with other

In a under manner behatropin is prepared from safrol according to the equations

The safrol is converted into isosafrol by heating with an alcoholic ardution of caustic potash, from which it is subsequently extracted by means of other. For treatment with agone (as in the case of isoengenol) it is dissolved in acetic acid, from which the heliotropin is recovered in like manner.

168 02681

Anisaldehyde can be prepared in a similar tremner by the oxidation of another

Attempts have also been made to utilise or an for the oxidation of amiline to aniline black and the leace been of various dyes, such as indigo, to the coloured dye stuns, but do not appear to have received any extensive technical applicastion.

For analytical purposes in organic clounstry ozone incrits some attention, since by the preparation of ozondes and their subsequent decomposition the structure of various complex compounds containing ethylene linkages has been cloudsted.

The investigations of Harries (* Ber., 37, 839, 842, 2708, 3431, 1904, et seq.) and his co-workers, have been the most remarkable in this direction. Unsaturated compounds are ruptured at the double bond and converted into additional and ketones.

In the absence of water, however, a direct addition of ozone to the double bond occurs with the formation of ozonides....

which on the subsequent addition of water undergo decomposition to ketones and hydrogen peroxide-

The ozonide care e dourle of visaid, oily substances, highly explosive and posses ing a penetrating older.

In common with exone they affect a photographic plate, attributable to the chemichininescence produced on oxidation of ergane neater by means of exone tree pp. 8, 159).

The woods cheleave like powerful oxidizing agents themselves, while to the peroxides in chemical behaviour in that they like a induce, likerate is directron poinsonnic indide and react with petas, our permangurate.

Hence of the zende or evoluntence, usdated by Renard, is a relativity stable substance, easily produced by passing except of ar into dry tenzene, from which it is precipitated a a polatinous am aphens product. It explodes somewhat yields the addition of warm water.

Olese need, either when dissolved in acetic need (Harries and Thieme, "Her.' 39, 28, 44, 1800), or when treated with ozoni ed ar without a solvent (Mohmari and Somaini, "Ber.," 39, 27, 34. 1866), forms a normal ozonide. In chloroform four atoms of oxygen are taken up to form an ozonide purcoside.

By analysis of the products of decomposition the position of the unsaturated linkage in oldic and was established between the atoms C_s and $C_{5\sigma}$ thus giving close and the structure $CH_1(CH_2), CH = CH(CH_2), COOH$

If strong concentrations of oxone be employed for the preparation of oxonides, oxonoides are said to be formed at 170 0 000

the same time (Harrier, "Ber J. 43, 956, 1917, cr. sp., the s., butylene yields the following misstores are a second

and a dimeric oxozonide .

cyclo pentene exhibits a similar behaviour in that $t \approx i \phi z$ independ two exezonides are formed on exidation. Harries, " λ \text{in } \(\alpha \) 4, 4101, 1915).

Harries (the cit.) attributed the formation of exozonides to the presence of exozone in the exonwell expert which he postulated to be present by analysis, employing the redule method of estimation. The existence of exezone in exonased air or exygen has, however, not been confirmed (see p. 181) and some other structural formula must, consequently, be adopted for the exezonides.

The ozonisation of rubber was first attempted unsuccessfully by Wright in 1897 ("Bull. Soc. Chem.," 18, 148, 1897), and was subsequently investigated in great detail by Harries and his co-workers, Langheld and Haeffner, in the hope of clucidating the complex atructure of the isoprene polymer.

Harries C Ber.," 37, 2708, 1904) ozonises rubber by the following procedure: Ozonised air, washed with caustic soda

and alphanic acid to remove the oxazone, containing from the Ld personal of exame, is passed for ten hours into a 1 personal containing and pendiod rubber in chloroform. The end of the react, according to the decolorisation of bromine.

The of undervold used by evaporation at 20° C in vacuo, subsequently representating from ethyl acetate by petroleum other in the form of a thick oil solidifying to a vitreous mass.

Halder research resoluble in cityl accinte, henzeme and alcohole replacery and like ozone it acts on a photographic plate.

An area, given the average composition C 49 per cent, II, 6.9 per cent, and the molecular weight about 526, corresponding to the compound

(C. H. O. C. 51-72 per cent., H₂ 670 per cent., m.w. o. 464).
Adopting Harrie Satructural formula for isopreno rubber—

the ration occasile would person the following structure: --

Huther arounds suffers decomposition on boiling with water, forming levalinic aldehyde and levalinic aldehyde peroxide, as indicated by the following equation:—

172 6268P

On continued beiling of the aqueous solution the levelinic addebyde peroxide undergoes autoxidation to levulinic acid, and the a and B lactones of this acid.

Gottlob ("Zeit f. Anal Chem.," 20, 2213, 1807) investigated the action of ozone on many varieties of African rubbers, especially those from Uganda and the Upper and Lower Congo areas; he obtained the following mean values for the decomposition products:—

Levalini	noid						fror Cons Yudd, 44 A
••	nideliydi	Ħ					25·#
••	**	parc	xide		,		34
Rosen .	•	ŧ	•			*	8-0

Paulsen ("Le Caoutchouc et la Guttapercha," 7, 4177, 1913) has shown that the ozonides of various resins, such as sandarac and dammar, are precipitated by carbon tetrachloride, a property which Dubosc and Luttringer ("Rubber, Its Production, Chemistry and Synthesis," Griffin, 1918) has applied to the estimation of rubber resins. Molecular weight determination has shown that the natural rubber molecule is exceedingly complex, whilst the ozonide consists of but two molecules of ozonised dimethyl cyclo octadiene. It therefore follows that ozone exerts a depolymerising action on the rubber molecule.

Attempts to prepare dimethyl octadiene itself by reduction of the ozonide have, however, proved fruitless.

Cyclo octadiene, the simplest of the cyclo octane derivations, has, however, been isolated by Willstätter, and on ozonisation and hydrolysis this yields succinic dialdehyde, whilst on polymerisation it yields a product very similar to natural rubber—

$$\begin{array}{c} \text{CH-CH}_2\text{-CH}_2\text{-CH} & \text{O}_2 \\ \parallel & \parallel \\ \text{CH-CH}_2\text{-CH}_2\text{-CH} & \text{CH-CH}_2\text{-CH}_2\text{-CH} \\ \parallel & \parallel \\ \text{CH-CH}_2\text{-CH}_2\text{-CH} & \parallel \\ \end{array}$$

On this evidence, supported by his previous work on the nitrosites and tetrabronnide of rubber, Harries adopted the somewhat unusual eight-ring structure as the unit in the polymer of natural rubber. Although Harries' views have received wide acceptation, yet this theory is contested by several workers in the field; notably by Pickles, who advances various arguments why rubber should be represented as an open-chain polymer:—

171 reserve

the syands of which would rather drop or the following structure.

A few application of the axof or each value from number in preparative morganic choice to the above the solidaries of manifemates to permanescates, the area to provide atom ferrous chloride to ferrous chloride are resetted where the received cred smoothly and rapidly with the aid of each of preparation of permanescates by meanifectures, in the desired of manifecture

Apparation to Hawks and Lone Prince store

Ozonsed air has found increasing application in the brewery, not only to prevent the ingress of adventitious increorganisms during the process of fermentation and cooling of the work, but also the refragerating and bottling the heer. By enclosure of the fermenting time and the cascade coolers in a suitable air shaft high concentrations of ozone may be used, which ensures the steribty of the air in contact with the liquid. Minor applications are found in the treatment of filtering material, the cleaning of clarifying chips and the sterilisation of bottles and casks.

According to V Vetter (" Zeit f. Brauerie, Feb., 1911) all utensils, with the exception of rubber goods, which are

THE TOTAL STATE OF THE STATE OF

N . W * 1 } 4 + 1 + +1 * f * , % and the state of t no to the t and the second g ay gan gan to company a part eggs of present exist a second report I was a survey of free fr the same of the same and the same ma material exception a territorial to other with A grant freeze A a get was a fe free sortem, · a societation of a recommendation of the state of the state of of an are as a fire a first of the property of the first prompter and the second second the second the second the age to the great of the many and many are see the the state of the state of the state of the second state of the second state of the second sec Marie e destare en me de me la constant bound born, languagemently grigewet. Te seet receipt ge nationale base been advanced the province of the contract of the second o In treatment with an expect air According to De la Course a fixther the go sink the powers of age that is nestigated one of a michigan bei bit in a committe attomination in anythe be better the in many way frank to of the a . A. I medianol direct to mente money me chillianteal for an aneguage to the grantesty of ethal meetate

in the marit, but the besign to the part to the france of of gestil produced to merce a finisher was in the team the me once of even on the ten It is a matter which in the pormal providence a beautiful great growth for a ter some est sparst, is, it is self all even as I be treatment with a risk Months with fue of from who exist Dear at a task merceriffe un suggestate un transfer un transfer un feit einer er artificial a tempt for topical to the tempt at tempted on a mal mile trans are be to merce a war to getors, notable Vid a Breger and Let ! well there 11. type of plant crops and fell words earned the contopical for the sterilisation of water other place twee or prat my atomic large, within I to emerge automate e with the to see a the ozon od an and the hand. For the artificial species warpens it an exact that 21 to 10 laters of cases in the and the utilised per beet ditre of legal by the entired passes of cooled ozonia d air for a austalde length of time. The wine so treated, it is claimed, will become fully mature in frest two to three months

For spirits some 50 litres should be utilised per he telitred. Three days after treatment the spirit is clarified by precipital tion with magnesia or filtration through so table clarifying agents and recommend, until another 50 litres of exagen are absorbed. The process is repeated three or four times are the spirit finally stood for a few months. Villon claims that twenty year old regime may thus be prepared in less than six months.

Although these claims are distinctly interesting, and are inclined of rapidly maturing wines and spirits would possed great economic advantages, yet it must be confessed that apart from the fact that no process of industrial ageing on these lines appears to be in actual operation, ageing is probably not entirely a process of oxidation but results from a great number of chemical reactions produced from enzyme activity taking place but slowly in the wine. Probably not the least important are the proteoclastic ferments effecting the gradual hydrolysis of the small quantities of protein substances present in the liquid.

A useful field for the application of ozonised air is to be found in the preservation of food, especially in connection with refrigeration.

For the prolonged storage of fresh meat it is necessary to maintain it at a low temperature, in order to lower the rate of hydrolysis both proteoclastic and lipoclastic produced in the meat by the naturally occurring enzyme. At normal temperatures meat can only be preserved for a few days without its quality being seriously affected by such changes occurring. During storage and transit not only are the substances subjected to internal attack by the natural enzymes but frequently external sources of contamination are to be found, especially flies and air-borne micro-organisms.

Thus maintaining perishable foodstuffs at a low temperature and in a sterile atmosphere ideal conditions for preservation obtain. Several large refrigerating warehouses and ship holds have been equipped with ozonisers on the air-circulating systems.

We have already alluded to the enhanced efficiency of ozonisers at low temperatures, hence the conjunction of an ozoniser in a refrigerating system is a particularly economical in stallation.

178 DZONE

Useful applications for ozone are likewise to be found in the drying of copra, which, when subjected to the ordinar, sun drying process, is liable to acquire an exceedingly of course smell. The conditioning of air in flour nailly by no explor ozonised air is said to be attended with a possible increase in the mill capacity of 30 per cent, and the practical elinous tion of the flour moth.

CHAPTER X.

MEAN OF THE PROPERTY AND ANALYSIS.

The process of one part of oxone in a million of air can be detected to accessed to clearacteristic odour, which, however, is listed to the confined with that of dilute chlorine or nitrogen per vade.

In sum is with other powerful oxidising agents, it will readily liberate soline from the usual starch iodide papers, on using them a brilliant blue, a method employed by Schönbein. Welliffs get and Van Bastelaer.

House as indicated that by a simple modification of the test paper a zone could be distinguished from acid oxidants, such as obtains or introgen peroxide. A strip of filter paper is improposited with a solution of neutral potassium iodide and one half is then treated with starch and the other with an alkali indicator such as phenolphtalein or rosolic acid. Ozone is sharply distinguished from chloring and nitrogen peroxide by liberating both iodine and alkali from neutral potassium iodide.

$$O_{s} + 2KI + H_{s}O - O_{s} + 2KOH + I_{p}$$

The paper is not entirely diagnostic for ozone, since carbon dioxide will slowly liberate indine from neutral potassium indide solutions and will not turn the paper distinctly soid. Hydrogen peroxide will give the same indications as ozone itself—fodine is also set free by photolysis (Lioew, "Zeit f. (179)

[4]

Chem, Settled to the paper of the same free direct unlight terms on the paper of the transfer of the agent of the same in with several land.

Careneges he have that in process lands test paper in sometimes to a feet a fit at a feet a south fingular had feet have a feet at a south finewine decrease as fitted at a sure of the south field at a sure of the sure

Arnold and Mentrel Cilies 35, 1-21 there ever a a result of a cine of experiment to a citize the time and dimethal popularities district or fetter the tetranethal derivative (the country), to a firm appropriate message with the number of methal prince massived access extreme a sensitive and at the came time place a realistic and tinguishing between the different and a catalague as indicated by the following table.

t) set net	tonsent no	110 500 1
Dame .	Pr a	Y (1
Miran wal.	1 u	14 3. 10
Halogona .	2 Pran 11 ch lost	theep the
Hydrogen percends	s»į *	1. 2

Mention may be made of the following test papers which indicate the presence of ozone. Silver foil is coloured black by the formation of the somewhat unstable silver exide in the presence of ozone, hydrogen sulphade will, of course, form a sulphide coloration somewhat similar to that of oxide, lead acetate paper is sufficiently diagnostic of hydrogen sulphide, whilst lead sulphide paper is bleached by oxone and hydrogen peroxide owing to conversion into lead sulphate.

Mondo' Box 30, 770, 40, 289, 1907, 42, 3948, 1908) to be a solution of a solution of a solution of a coloration of a c

Market and former, due to the formation of Mn₂O₂. Market and the formation of many alkali be presented that the formation of all the formation of any alkali be the fit of the formation of the formation oxide, and the present of the following many "J.C.S.," 5, if it is not the present of the formation of areas. Natrons acid is without and the fit of the formation of areas. Natrons acid is without after a such that the objects of the lluminary not coloured. Here we such that the ensulphase, however, produce a brown at the authority of all the to oxidation and the latter due to expert as in the experimental sulphide. Carbonic acid present in the expert to be detected causes a considerable decrease in an at the of the lower oxide paper awing to conversion to the among the conversion to the among the carbonic carbonate.

A tricks investigators, notably Posy and Bérigny, have not the a terpapers in the form of long strips in a suitable resulter mechanism for the continuous detection of ozone in games. Let mean of a simple clockwork escapement a small piece of a ribbon of impregnated paper is exposed to the gas stream for a short period, and by noting the time and coloration of the paper the presence of ozone in the gas at any time during the period of operation can easily be detected.

Some attempts have been made to convert these so-called createzoscops a into comozonicters for giving some idea as to

the months of the months of a fitter and fitter The corporated have a section a to a confi the following times either the four Company until the text dip for the control of a second of the from hable from a to be be a site of a get of azano pre o principa para para la anterior de la composición del composición de la c mentioned distributed that are received up at the of the I supposed for a define to note to the them. I then I'm and neighbor that the forms toneds to acc to be a state remate It may bent that hamans to be now and have to proved exemperation for a maple in land of me han and and doubtless la fitted to man the man incast man and and merely went extensely on a fire. If a fire-entire the difference in reflect to the near of har a finite of them in estado M.O. comil de mado ten tuado a acadere el latan ed thermocouples

METHODS OF LITERATION

la, lightly Without - Honsen's method of commanding orange by the liberation of an equivalent of restrict from a montral MCATERTICATE CAR THAREAGANANACETER BOMER Be. Mad nabral nogt Ung Bi en ungte ube en

(1) 2K1 + O₂ + H O = 2KOH + I₂ + O₂ followed by back titration after a iddication with confining thiosulphate or sodium hydrogen sulphite, may a starch as indicator, is hable to give months factory results coming to the further exidation of the liberated reduce into white redute, and periodate (Garzarolli, "Thurnly kh Monatali, 22, 455, 1901) With a large excess of polassimm solids and in a slightly and adutum, however the actualdy early due to the formation of todate and periodate is not large. According to

Ladent no, hydrap in peroxide is formed under these condition. Then, No. 34, 1187, 1991) =

$$2.403 \pm 10111 + 517 \pm 41120 \pm 302 \pm H_2O_{20}$$

and although and glat been may result, due to interaction of the man and the hydrogen peroxide thus formed-

$$H(0) = 0_3 = H_2 0 + 20_3$$

the resilter to taily conswhit higher than those determined by place a result is, which we will shortly refer to. Indenter, and the community obtained excellent results by partitions the communition in the reverse manner, viz. passing the through standardised sodium hydrogen sulphite and took tireting with standard indine solution.

Indice of J.C. , '98, 1010, 1903) showed that the acid redde method invariably gave high results, neutral solutions yielding more accurate determinations. He found that neutral potassium brounds solutions gave discordant results.

Horzenu's modification of the iodine method is extremely accorate. A consideration of the equation (I) will indicate that for every equivalent of ozone two equivalents of alkali are 1 berated, and consequently the increase in alkalinity of the solution gives a measure of the amount of ozone. A very dilute sulphonic acid solution of potassium iodide is usually employed, followed after absorption of the ozone by back intration with standard alkah, using litinus or congo-red as an indicator. The liberated iodine can be determined in the neutral solution by means of sodium thiosulphate, thus giving a check on the former figure.

F. H. Ricsenfeld and F. Hencher ("Zeit. Anorg. Chem.," 98, 167, 1916) investigated the effect of the addition of soid

to neutral potacomia is didentify at the first series of eigeneing post detail. The shower is that the series of the main reaching research by the main reaching research by the series of the series

u polo reaction to de place and three and

$$O_{j} = A \cdot KL = -L$$

The order extension was four to the continuous of the concentration in the grant process of the continuous of the four times and relatively attended at the continuous of the tween I and S attended by the singular continuous of the continuous of t

They support that the intermedian is not 100 100 100, place a part in the reaction and that in a constraint detects, the fill leaving non-incommunity of tanged K, OH I Pr. 101, and IO, The production of an associal objects the associate description of the associate description. 17, 629, 1911) as a result of analysis of the exempetants in the unfide method. It appears more than probable that the above side reaction fully accounts for Harries results.

Vosumer C'Ozone. Constables, 1916, emplies 24 and phuric acid, and finds that no appreciable loss of securacy results by using acid of this strength.

(b) Arsenious Oxide Wethod. Themsed a method of extraosting ozone, similar to that employed for evaluating ideaching powder or permanganate solutions, is based upon the exidation of arsenious acid to arsenic acid by these exidining agents, according to the squatron.

A 11 to st. not perform arsente is prepared by the state of the state of the performance of the state of the

11. In the state of an institute of after absorption of the ozono leads of the state of the stat

One of citations are usually expressed in grammes that it metre of an altered by moted that in the case of ar one and altered in the equivalent volume of oxygen as not returned to the gas, as is the case in absorption by meaner front source and ensequently in this case the case relative a dimension of volume when passing through the altered the correction, however, is but a small one. (4.8) that Control is not revolution of but the Control of the condition of the case of parameters.

1 121.1 °C 10," 164, 130, 1917) suggests the use of ferrors ammonium sulphate solution, slightly acidified with sulphure acid, as absorbent; back titration is accomplished with potassium permanganate. It is stated that the solution is unaffected by air at this concentration.

I Physical Methods. Otto has made use of a barograph for claiming a continuous record of the density of a stream of compared air. It is claimed that the apparatus is extremely sensitive own of a the grant difference in density of otwern recome and recognic. The same investigator also deviated a difficultie for the attinuation of records fixed up to the increase of volume who have no undergroup when a dip total thermal decomposition. A 500 cm flack, term nating in a graduated mode, is filled at strice phone process are and or given temperature with the exemped divigion. The flack is inverted and the graduated mode a immer of in a more my lath, and the exemperature decomposed by heat. If almost any lath, and the exemperature and composed by heat. If almost any late, after this purpose. The increase in volume after a single traction original temperature and readjusting to the grant and presents is noted and thence the corone content of the grant exercise of embited from the aparton.

Otto further deviced an optical method based on the principle of the infometer, more recently applied by Lox hood teconiclar purposes. A series of coloured cabalt-blue glasses is tve as standards of comparison with a tube of definite length of ozonised air or oxygen under standard conditions of temperature and pressure.

F. Kruger and M. Moeller C. Physik. Zert., 13, 773–1912, have suggested the measurement of ozone concentrations by the absorption of ultra-violet light. The maximum absorption of ultra-violet light by exone is found in the region $\lambda=200$ to 300 $\mu\mu$, especially at $\lambda=251~\mu\mu$. According to Reer's law the absorption coefficient may be expressed in the form $\Gamma=\Gamma e^{-4\pi t}$ or log $\Gamma=\log\Gamma$, such the initial intensity of the ultra-violet light, Γ the intensity after absorption by a layer of oxonised oxygen d cans, thick containing

to the transfer of the energent ultra-violet light, the result of the energy ultra-violet ligh

to be the transplantation, relative having usually been to the transplantation of the collide volumetric method.

It was a figure out ming asone and other oxidising to the above of avestigation by Tommasi, as the above the News. News. 289, 1871).

I for the sent that it is a recent and chlorine or nitrous acid are part to the are recent solution of potassium ferroquande, and the sent to the sent to perform to perform the performance of the conversion to perform the performance of the part then perform that platinum black, or through a hot to be contained in management dioxide, when the oxone is designed. The potassium ferrocyamide conversion is then determined and from the difference in the two estimates the contained of the gas can be determined.

Analysis of mixtures containing oxone and the oxides of nits gen may also be accomplished by passing the gases into liquid and when the oxides of nitrogen are solidified and may be acparately determined

If a near and Herricld. "Herr," 48, 3575, 1912) cite an interesting method for the analysis of small quantities of methods, at would appear, would also be applicable to the estimation of exeme. They note that methane is quantitative a medical at ordinary temperatures to formaldehyde by exeme according to the equation—

CHEADO HORO A HORO

It has been note to that the notice of extress toward a might be applied to the detection follows: I see that it is a discharge in turned through which is, its total to take a electric cable care but e.e. the Lete his ig bring in Lumie is, as the anomal of extress in a species the new streng of the air in the formal would give an approximate also at the imagnitude of the electric of less.

An in transport for the detection and even its middle else ! oxidie in water was deviced some year any ty I. Tym. and the cutted (" And hectroscheme at Inda at a firstende at " Agent ""The Analy t," August, 191 c. The expect on faulty of a singular H formed by a pilet own and the mobile lay a requer tube. The water contain or the second w through the annular space between the platteria and the copper at a good rate, and forms the electrolyte of the cell. whilst the platimum rod and the copper tule forms the electroles of the cell are compected to a increasing electer or thread recorder. In the aboute of any addang agents in the water, the small cell rapidly become polaried, the correct flowing through the increaminater wisks to zero, and the platinum becomes charged with hydrogen corresporting to the electrolytic solution pressure of the copper in the water Most patable waters contain a quantity of dissected salts to make the internal roustance of the cell authoristly loss for practical operation. On the addition of any exchange are in to the water, the cell is partly depolarised by the removal of hydroten from the platinum electrode, and the rate of removal of hydrogen by the ozone is measured on the marco minimize to r

Since 96,540 coulombs are associated with 1 gm. equivalent or 8 gms. of ozone, assuming the electrode reaction—

$$60 \oplus O_3 = 30''$$
,

this quantity passing through the cell per second would generate a maximum current of 96,540 amperes. liquid flow rate were 1 c.c. per second, a fairly normal rate for the instrument, one part of ozone in 10,000,000 of water would correspond to a passage of 10⁻⁴ mgm. of ozone through the cell per second, equivalent to a possible current of 12×10^{-4} It is, however, evident that all the ozone cannot act as a depolariser, since half of it at least is wasted at the other electrode, and for convenience of operation the cell and flow rates are not so proportioned as to effect complete reduction of the ozone in the water flowing through the cell. In actual operation the recorded current is about 25 per cent. of the theoretical maximum. The instrument is remarkably sensitive, easily estimating or recording one part of ozone in 10,000,000 of water or '00001 per cent.

NAME INDEX.

BRAHAM, 180, 148. 111mand, 96. Indréoli, 125, 128, 129. Indrews, 2, 58. Lrchibald, 66. Armstrong, 41, 132, 197. Arnold, 50, 180. Lrny, 19. Arrhenius, 61, 3ACH, 42. 3aeyer, 14. **3a**lmer, 72. 3arus, 40. Baumann, 40. 3aumert, 2, 57. Becquerel, 2, 11. Beger, 9. Bencher, 188. 3e ndixsohn, 64. 3érigny, 21, 22, 181. 3erthelot, 7, 59, 124. **Besson**, 26. Bineau, 16. 3inz, 154. Birkeland, 24, 31anc, 40. 31och, 11, 40. Bodenstein, 141. 3ohr, 76, 90. Boillot, 158. Bonyssy, 20. Bottger, 49. Brauner, 47, 51, 64. Brion, 92. 3rode, 51. 3rodie, 28, 38, 124, 126, 127. Brooksbank, 10. **Broyer,** 176. Brunck, 38. Buisson, 17, 18, 28, 86. Bunsen, 182. JAMLETTE, 152. Jarius, 7, 59. Jarlson, 154. Jazeneuve, 180.

Jhapman, 48, 184, 187.

Chappuis, 6, 9, 141. Chassy, 102, 119. Chatelain, 125. Chlopin, 85. Chree, 26. Clark, 134. Clausius, 29, 38. Clements, 50, 51, 52, Cloez, 16. Compton, 90. Cramp, 92. Oroze, 10. Cruickshank, 1, 57. Cunningham, 159, Curie, 86. Ourle, 157. DAVID, 185. De Christmas, 154, Décombe, 119. De Frise, 121, 122, 148, 146, 147. De la Coux, 6, 31, 32, 58, 175, 176, 185. Delandres, 72, 82. De Marignac, 57. De Méritens, 142. De Varigny, 19. Dewar, 6, 8, 48, 49, 158, 154, Dibden, 156. Dixon, 41, Donovan, 66. Dorée, 159. Drugman, 166. Duane, 87. Dubosc, 178, Egipius, 155. Ehrlich, 119. Einstein, 71. Elster, 89, 135. Elworthy, 127. Engler, 19, 89, 41, 42. Erlwein, 109, 125, 126. Evans, 141, 188. FABRY, 17, 18, 28, 86. Farnweld, 95.

Finck, 58.

(191)

1 1 11	1.
11,11	t 1
1 cm (, 11)	
P. W. C. D. Lee	4
) ran + 1 +	} s * *
Frank in, I	1 * * *
Inm. I	4, (),
ben int. 7	1 - 4 4
Noville lie 3	, · · ·
3-1 15-1 16-1 16-1 17-1 17-1 17-1 17-1 17-1 17	
Lali suo . 11	1 4 (
	1 4 4
Cambric C. L. Co.	1
Cinc 41 + 2 , 2 f	1
entel, & I .	1 * * * '
the am. 147	1 * 4 *
facult., t. v. 18 4	Lac 1 4 F
termid, L-f	3, ()
tne st. i.	Into the "
Kara Lo I, 441	(ξ ₁ μ μ μ μ μ μ μ μ μ μ μ μ μ μ μ μ μ μ μ
the observation 114	Int & "#"
the Idate in the 10, att	Ir i (
torate the green	ter i
Ceculands, 5	1 8 4
Gras, 101, 101, 10	1 41 14.
fan gres. I I	1 Great A
	1
Hall a. 11	\$5 m 22 . \$ *
Haeffiger, Tell	14 x46 1. 4 34
Hallwas he, 11 th . 140, 141, 17 , 2 Harren, 15, 180, 11 , 140, 141, 17 , 2	ing Burman had. all
\$\$\\\\\\\\\\\\\\\\\\\\\\\\\\\\\\\\\\\\	T see 1 2 3
114(1)-5, 16, 16, 17	1 . 1 . 17
Hate bor, 19	I to test to
Hanner, 167	14 C 14 A16
Hantels siles, to bet, at, 141	Σ .41 + 4 μ · 1 · · · · · · · · · · · · · · · · ·
Hardmerst, *1	\$. g. who man a fact that the the territory to
Harmen. V	
He brust, 200	Macamagan 28
Herra, KI, HI	M bern ber &, Ent
Hersfeld, 167	M 1 a 1425 W
Medforines, V.	Wiley Contracts
Hedars, M	May fest. "
Happer, 40.	Managerete
Harten, 11, 76 Harten, 11, 20, 21, 21, 10, 17,	150, Man 1-4, 14, 1 5, 111
11年21日第四条日	Marie Bare. 22
179, 164	Manener ta, 3 ma 147
Ifrands, 11 ⁸ .	Mars. W. 54

Jornwill, in.

71 - 1 - 1 - 1 - 1 - 1 - 1 - 1 - 1 - 1 -	SALTMARHI, 140.
	St. Edme, 66.
	St. Jedan, 82.
- 16.6% (1) (2) (3) - 16. (4) (5) (4) (44, 47, 26) (5), 26, 26, 361, 364,	Sandler, 120, 121, 143. Signalum, 1, 16, 22, 29, 35, 39, 49, 57,
€ • •	179.
$A \mapsto A \cdot A$	in hane, 7, 3, 19, 58.
	Helmster, H7,
Ci ,	Bileeth HI.
- 12 - 1 - 1 - 1 - 1 - 1 - 1 - 1 - 1 - 1	h haltz, 154.
34 1 8 . 18	Se feateratte, Rfc.
7 7 18 L	de lander, 16.
1 A 1	Schwarg, 15tc
	Stranderen 111 DF 141
- + 5° - 8 1	Mendom, 143, 137, 141. Se mens, 124, 126.
te jie " i zak	Sumpeat, 26.
and the second second	Share Lab
	Soldy, 87.
	went, 2, 3, 4, 5, 56.
A and entry and, S	Stark, 4, 10.
‡ a₁1	Malong, 10, 11, 81.
I a, to	Medina, 127,
Let in A	istromy, Hi.
3*c f 1 4 f	Stratt, 9, 17, 18, 18, 186, 187.
\$ 9.7 · ·	htrase, 14.
P + + + 2	emann. Mi.
3 a 4 *	car beifer # mate
3 a 1	Trans
To a C	Tait, 2.
i inc. 4"	Tients, 4'L
1 · 1 · 1 · 1 · 1	Thomas, 154, 184.
خبراتی ای س وی ای اق	Therry, 14.
deral y .	Thousan, 11, 71, 78, 75, 94, 95.
Stage to A 19th	Thernken, th.
1) g z e - + *	1 hreifall, 95.
Zan ts. &	Fran, 41. Foopler, 91, 92.
\$ 1 4 market	
	Potrimani, 197.
Crano 14	Tanaha Al
• • • • • • • • • • • • • • • • • • • •	Tenulas, 41.
81	Trillat, 167.
等和被控制 走车群岛 / ^{5 *}	Freed, 7, 50, 51.
lin inne "	Tropic h, 8,
Alege by TC Sig Suff	
He et A	" Capen, 21, 22.
She resers	1
	Van Bastulaun, 177. Van de Moulen, 7, 135.
事5mm 1 (4 mm 1) 1 (4 mm 1	Van de Meulen, 7, 135.
Shirza Sast Shirtaro Bas	Van der Willigen, 49.
A Temporal	Van Ermongen, 143.
25 cm 19 3, 8 x8 \$145, \$55, \$45	Van Marum, I.
हर्तकार के भूतिका एक क्षाप्ति कार्याक्ष्य है। इ.स.च्या	Van Sheets, 145, 152.
Share at the state of the state	Van't Haff, 29, 38, 39, 42, 61.
\$4.45 4 * \$4.4 4 7 # 7\$	Valler, 174, 176.
	Vallagor, 11.
\$\$ x = x = x = x = x = x = x = x = x = x	Villan, 128, 176.
N sgc 72	, Voht, 120.
If me id #	Von Bahr, 188.
Rey d'hander, T.A.	13

Ven Wartenburg, 16, 111 We shall be to be w Venner, 105, 131, 1.7, 14, 14, 14, 18 ctatter, 15 W att . 1 21 1+1. Watercook, Vo. W. W. W. P. 103, 103, Warr, 15 $y_k \in \pi_{\Sigma_k} G$ 104, 100, 100, 100, 105, 15, 15, 140 W. #. 1 Warmer, Ve We Bloger, 313 Weger, It. Warett, 170 Weige R. 76, 1 5, . 10, 100, 141 Well, 1 . Sanmors, 477 Wendt, 87 Wit n. 71. Zunrenzzin. 44 We marger, 175 Za t n. n et. " W.id, Pt. 41, 42

SUBJECT INDEX.

ACCEPTONS, 37, 42. Buric zeid, 88. A. bie hitte gate, 113. Bern-silicate glass, 88. · #1 em is . 35, 37. Brawling, 175. Ast residultationing, 179. Brush discharge, 98, 95. Art rended continues, 124, Air joirification, 14, 154-156. CALCIUM peroxide, 14. Alle in pres, J. 10, 23. Capacity influence, 100, 118. Asternating currents, 57 69. Carbon arc, 79, 81. Allakade, effect of, sac O_s content, 17, - inemerlde exidation, 165. Ontalytic autoxidation, 161, 164, — decomposition, 12, 80, 58, 67, 96, 184, 185, 186, 187, 181. 19, 40, 26, Alemanium are, 62. - oxidation, 49. - preparation, 49. Ammonia, 151. Ammonium oxonate, 14. Cathode rays, 75. Attalysis of, 180-187. Collulose, action on, 158. Chemical proporties, 11. - unen 111, 168. Am thel, 164. Chemioluminescence, 169. Chinase wood off, 165. Amilian black, 166. Chlorates decomposition, 88. Amianideleyde, Itali, Iles. Chlerine, action of, 113, 187, 141, 179, Anode materni, 54. 180. Amedica polarioation, 67. - discharge, 94. Ambertone, 28, 29, 39, Intercondes, 2, 24, 19. Chlorophyti, 22, 161. Chromic sold, 88. a parto ha, 47, 68, 90. Arc d.schurge, 61, 80, 82, 93, 94, 120. Chnuman edl, 87. Armenman oxide, 184. Citronella, 85. Atmospheric innustion, 24:27. Cedinit-blue glass, 88. Cognac ageing, 175. este (100, 17, 27, Cold electrolyuls, 57-69. Abrimo diameters, 75. -- storago, 18, 177. - Livelinger, 26, 67. Calleddal platinum, 51. 1.2 ygen, 21, tal. Calour, 6, 8, 17, 51, 150. structure, 72.76. Combustion, formation in, 85, 49, 51. Aurier, Li. Auto-alalysis, 96, 37, 161. Candenners, 100. Constituting of textiles, 159. Aubenidation, 1, 23, 29, 34, 35, 37, 39, Contact towars, 144. (zora drying, 178. Corona, 25, 95, 188. Bartunia, 143. - pressure, 95. Hackelile, 115. Hand spectra, 9, 72, 73, 90. Corresion, 85, 129. Cronozometers, 181. Barrum perunide, 30, 31. Стополовсоров, 181. liarregraph, 145. Current density Influence, 59, 108. Bankalde hyde, 35 Bennous estable, 169. DAMMAR, 178. Honsidian, 140. Decomposition, 184-189. .. domantives, 150. Density, 4, 5. Hisch healy radiators, 79, 80. Deodorant action, 18, 154. licaling point, 7.

(195)

196 (265)

In participate at 15, 20	3 · · · · ·
16 het x 1 10 1 /	Butter and at the same of
I to be to a count , 1 1	لقي عي الد عا ا
The certify . 1123 3, 1 2	1 6 3 4 4 4 4 4 4 4 4 4 4 4 4 4 4 4 4 4 4
141th c c , to, 11's	The state of the s
Turnge h. 14 1. 1	1 1 + v
The state of the s	I may be at the man
I went, with some of, the star to be	The state of the s
*	
Light time autoba butter, 1	4 47 , 3 43
Pales treate material, les	
jade 64. mbs. 47. fet, to , t \$	to be a second of the second o
1.5 tr 1, on, 11	In att at
Loc terlistic grey atory e. s. **	
that they was also be to see the	3 14 4 1
Auffeglie far nie, 34%	
Borecte bler beras in fe ung. ?, 4 , \$4, . %	lyr ex en
Larynnes, 1-1	45 9° 4'3 • '
Beginhagiene, th. br., 4 t. 4 t.	
be estead only de	lavan en.
Platimento in chapite at, 46, 10 t	In late a mil .
- 4 (c. 12, m), 34 s	lar s as d. Tr
paleister e for terce mil. Ima	A 1 11-
Maria nan takanan a di 15 Mar	\$ turk are to the
Fitting to the land of the land of the land	I co agui stav. F . S . At
Rapicular perpetting, to 52, 40 f	I ver a
**	I made to at .
L'ar biench in g. 15, 10 s. 16 i	I to to port at all
Headerswing, 18, 18 -, 45	I comment
Program i talietidi. jetroj monito di "Lick	• 2 • ***
Pilore we me to be a degraph of	
Mee del muturentreite var ein num, Iff :	Marchant a moral to the co
Filtentan, 111, 140	Machine a merit for co
Phar anils, 17:	\$⊈வரும்வா, மக்கைகோல் சி + - (ம. 4 % சி.
Flucture, 11.	Madica, six i ** 4, 2
Finerate, #4.	Me the exe of to him to the
Front pre more atte to, 177	March uras sora 11 tota
Postindentiale, 22, 1td.	Mee my three days
Pertiter ment, 160	Mar sty are . e f.
Francisco fet lines, 12, 24	# g'ang es e stouwest + , + 4t
Pre non esquilibria, 44, 144, 1 5	Most as c a date a part d
a an amiliar confidence and a confidence of	Mest com County
y nave, 40.	M a 115 1 2
Class to be stock, 1000	Mantel argen, #2, 16, 54, 5
Cornwidal action, 11, 147	*** * *** * * * * * * * * * * * * * *
\$ \$57\$ \$\$\$\$7 \$ \$\$\$\$£ \$9\$ \$1° \$2° \$4 \$ \$0° \$	Man man adada da
(lines, 44, 115, 117.	Nan murafatie, \$4
thuse and test, 190)	In adductor on needing \$4
**	Make open product the material and all a
High of formation, 7, 77	Bohne ter in 1. 1 at
Phinare ett, Afe	forennation by a fig. Sec.
Heliotrofau, 14, 167	Nutskiertne, for
Histo preservators, 1%	Man Char Ancas or some and beth
Heatory al, 1.	
Hydrogen percaule, J. 11, 24, 36, 4	L'Oran B. B. C
20 20, 270, 64, 190	Edde in word, dead,
- sulphide, 13h	Edgan mi mer e fate te, lika
www. Labe servette, 19.4	
·	144
基础174.174AW+ R. 特殊	ithuritation sympths, 10%
Indege, 'St, 11st.	Char, aleste, marke tokas, 77, 28
Indal, 156.	Owningraph, 10%
n term or growth the	process proc

Oxides of metals, 33, 34. - nitrogen, 14, 16, 21, 25, 50, 54, 85, 112, 133. Oxidising powers, 11, 169. Oxozone, 15, 178, 174, 184. Oxozonides, 15, 170. Oxycellulose, 158. Oxyhæmoglobin, 154, 158. Ozobenzene, 169. Ozonates, 14, 137. Ozonic acid, 14. Ozonide peroxides, 169. Ozonides, 2, 14, 15, 41, 168 171. Ozonised water, 21. waxes, 157. Ozonisers, 120-132.

PAINTS, 161. Palladium, 35. Pathogenic organisms, 149, 152. Perchlorates, 13, 174. Periodic acid, 32. Periodicity, 68, 99, 106, 180. Permanganates, 13, 30, 32, 66, 150, 153, 169, 174. Peroxides, 30, 31, 33, 37, 42, 136, 164. Persulphates, 31, 59. Phospherescence, 8, 9. Phosphoric acid electrolytes, 57, 66. Phosphorus, 28, 38, 39, 40, 42. Photo-chemical activity, 140. decomposition, 23, 70, 138. - efficiency, 76.77. - production, 23, 70, 77, 138-141. Photo electric cells, 187. - effect, 119. Photographic action, 159, 169, 171. Photolysis, 180. Physiological activity, 154. Piperonal, 166. Plate ozonisers, 127. Platinum electrodes, 58-67, 120. Point discharge, 118, 123. Polymerisation, 28, 76, 161. Poppy seed oil, 165. Positive carriers, 11, 40, 93. Potassium chlorate, 33. - iodide, 2, 4, 11, 20, 157. Potential electrode, 47, 58, 63. Pressure, effect of, 46, 70, 76, 111, Pre-treatment of waters, 148. Promoters, 164. Pseudocatalysis, 164. Pyrocatechaldehyde, 166.

QUANTA, 71, 72, 77, 89, 189, 141. Quartz, 70, 84, 115, 116, 140. RADIUM, 86, 88.
Rape oil, 165.
Rate of decomposition, 24, 49, 58, 138, 138, 137, 177.
Reaction rates, 12, 30, 53.
Refrigeration, 122, 177.
Residual charge, 115.
Rock salt, 84.
Röntgen rays, 88, 94.
Rotating electrode, 124.
Roughing filters, 144, 148.
Rubber analysis, 15, 173, 175.
Rusting of metals, 35.

SAFROL, 167. Sandal wood oil, 23. Sandarac, 173. Saturation current. 93, 113. Schumann rays, 80. Seasonal variations, 20, 21. Secondary production, 26, 86, 105. Selective oxidation, 13, 161, 165. Self-induction, 98. Shellac, 115. Siccatives, 161, 164. Silent discharge, 25, 91, 95. Silica, 83. Silver, action of, 3, 33, 49, 136, 181. Skatol, 155. Solubility, 7, 8. Spark discharge, 1, 51, 102, 118. Specific heat, 45. inductive capacity, 114, 115. Spectra, 9, 10, 72, 78.90. Spirit ageing, 179. Spontaneous ionisation, 27. Stability, 48. Starch iodide tests, 16, 23, 180. Static transformers, 97. Storms, 21. Sulphates, action on, 12. Sulphuric acid electrolytes, 57.

TANNERIES, 153.
Temperature, influence of, 46.52, 58.
Tetrabase papers, 136, 180, 181.
Tetrabromides, 178.
Textile conditioning, 159.
Thallous salts, action on, 181.
Therapeutic uses, 156.
Thermal decomposition, 32, 111, 134.
— equilibrium, 22, 45.
— production, 44, 50, 51.56.
Thermionic emission, 93.
Thiosulphates, action on, 12.
Thunderbolts, 25.
Tintometer, 186.
Tubular ozonisers, 124.
Turpentine, 3, 25, 57.

19% 27 40

Variation, 14, 164, 162 Vare stes, Ma Vanished and set, and Vanished visits of the second to the second to the second period and an extension of accordance to the second period and accordance an

B + sac + 78 13cat = 1 " . 1""

> Answer (5, 41, 5), a f t to star une